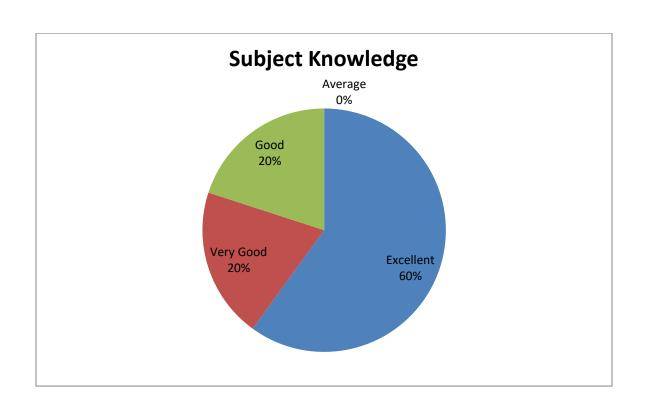
M.E.S. COLLEGE OF ARTS AND COMMERCE, ZUARINAGAR-GOA ANALYSIS OF STUDENTS FEEDBACK ABOUT FACULTY:

BBA (SHIPPING & LOGISTICS)

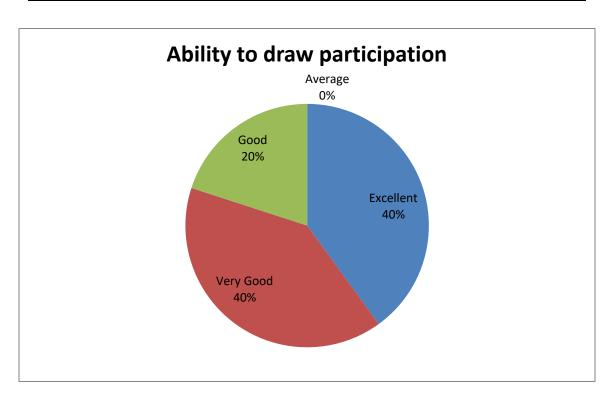
Academic year: 2019-20

Introduction to Shipping Industry – Siddhi Salgaonkar

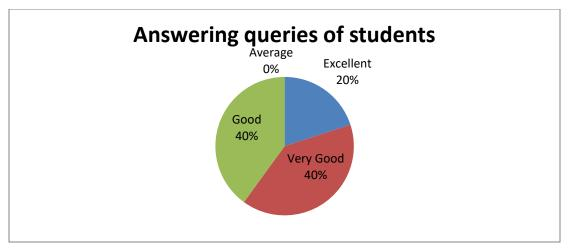
	Excellent	Very Good	Good	Average	Total
Subject	3	1	1	0	5
Knowledge					
Percentage	60	20	20	0	100



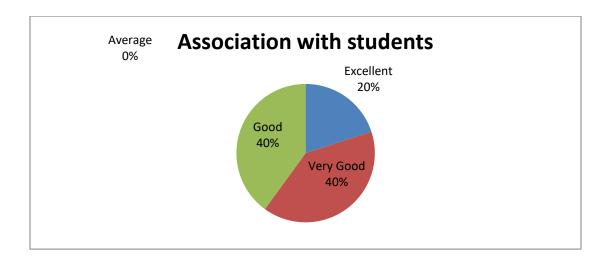
	Excellent	Very Good	Good	Average	Total
Ability to draw	2	2	1	0	5
participation					
Percentage	40	40	20	0	100



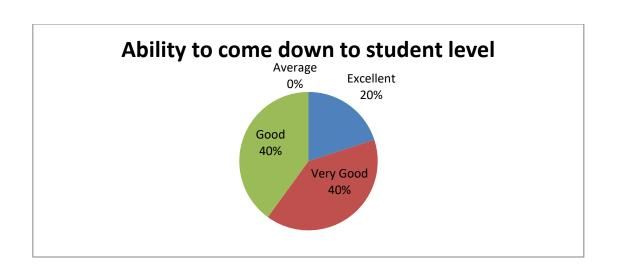
	Excellent	Very Good	Good	Average	Total
Answering queries of students	1	2	2	0	5
Percentage	20	40	40	0	100



	Excellent	Very Good	Good	Average	Total
Association with students	1	2	2	0	5
Percentage	20	40	40	0	100

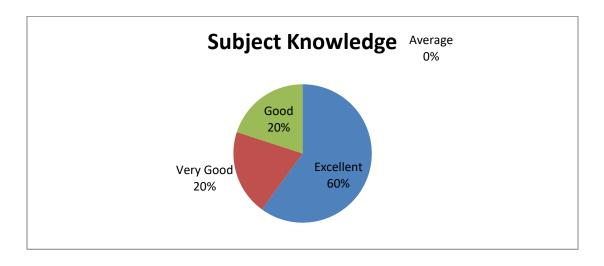


	Excellent	Very Good	Good	Average	Total
Ability to come	1	2	2	0	5
down to					
student level					
Percentage	20	40	40	0	100

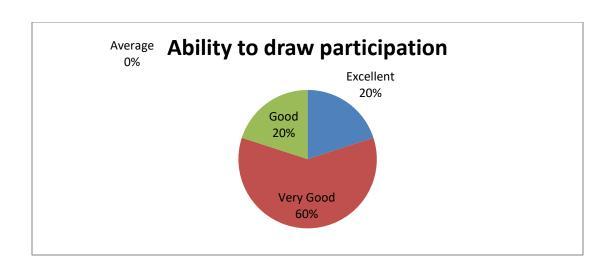


Management Process – Dr. Kirti Tyagi

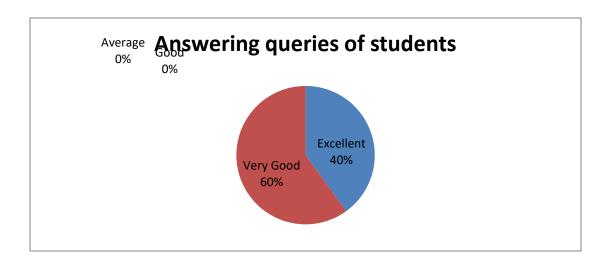
	Excellent	Very Good	Good	Average	Total
Subject	3	1	1	0	5
Knowledge					
Percentage	60	20	20	0	100



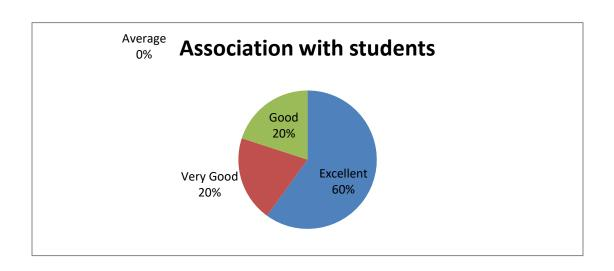
	Excellent	Very Good	Good	Average	Total
Ability to draw	1	3	1	0	5
participation					
Percentage	20	60	20	0	100



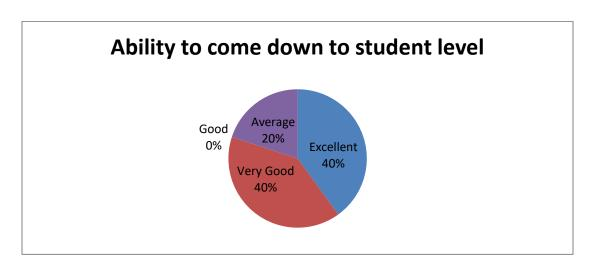
	Excellent	Very Good	Good	Average	Total
Answering queries of students	2	3	0	0	5
Percentage	40	60	0	0	100



	Excellent	Very Good	Good	Average	Total
Association with	3	1	1	0	5
students					
Percentage	60	20	20	0	100



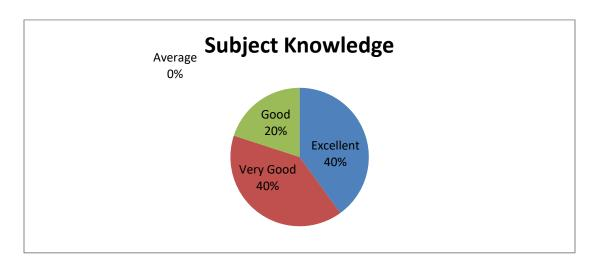
	Excellent	Very Good	Good	Average	Total
Ability to come	2	2	0	1	21
down to					
student level					
Percentage	40	40	0	20	100



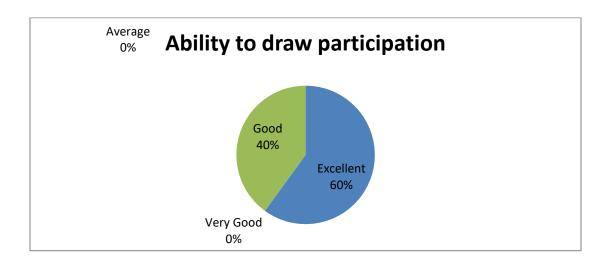
Managerial Economics – Pretty Pereira

	Excellent	Very Good	Good	Average	Total
Subject	2	2	1	0	5
Knowledge					

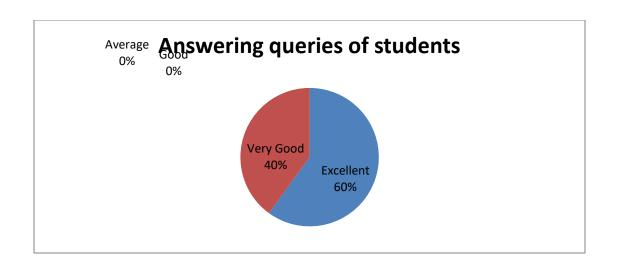
Percentage	40	40	20	0	100
------------	----	----	----	---	-----



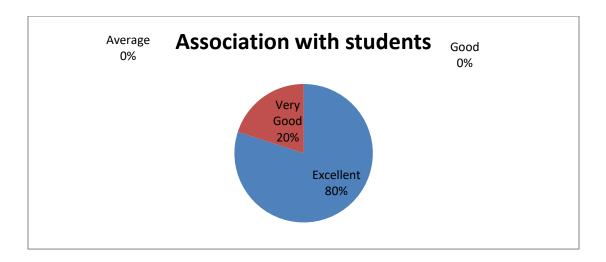
	Excellent	Very Good	Good	Average	Total
Ability to draw	3	0	2	0	5
participation					
Percentage	60	0	40	0	100



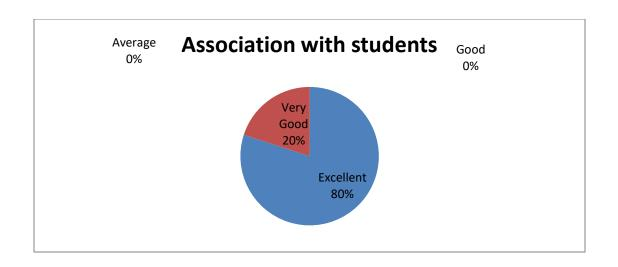
	Excellent	Very Good	Good	Average	Total
Answering queries of	3	2	0	0	5
students					
Percentage	60	40	0	0	100



	Excellent	Very Good	Good	Average	Total
Association with	4	1	0	0	5
students					
Percentage	80	20	0	0	100

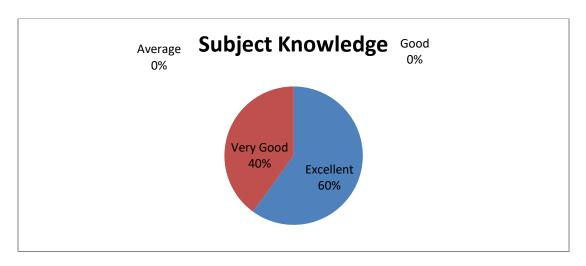


	Excellent	Very Good	Good	Average	Total
Ability to come	4	1	0	0	5
down to					
student level					
Percentage	80	20	0	0	100

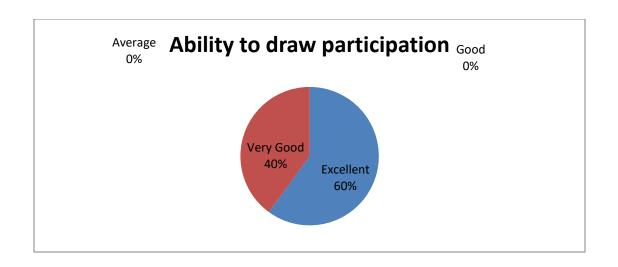


IT Skills - BS More

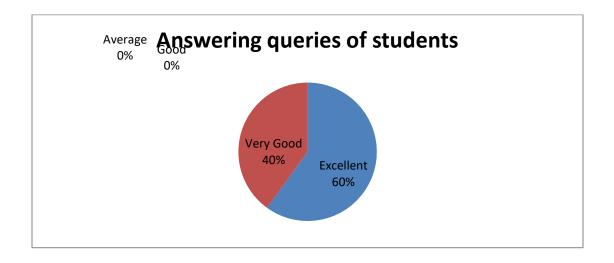
	Excellent	Very Good	Good	Average	Total
Subject	3	2	0	0	5
Knowledge					
Percentage	60	40	0	0	100



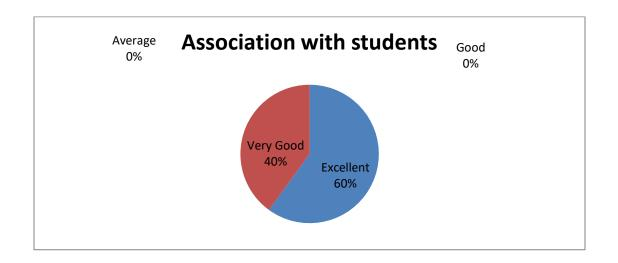
	Excellent	Very Good	Good	Average	Total
Ability to draw participation	3	2	0	0	5
Percentage	60	40	0	0	100



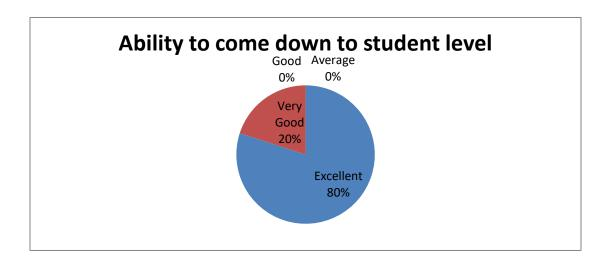
	Excellent	Very Good	Good	Average	Total
Answering queries of students	3	2	0	0	5
Percentage	60	40	0	0	100



	Excellent	Very Good	Good	Average	Total
Association with	3	2	0	0	5
students					
Percentage	60	40	0	0	100



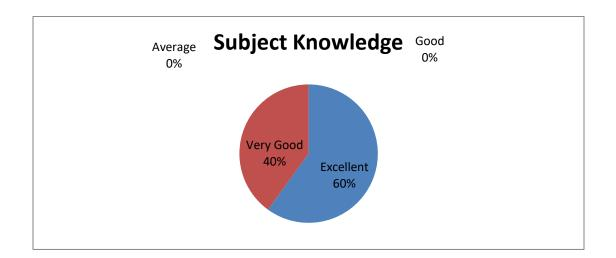
	Excellent	Very Good	Good	Average	Total
Ability to come	4	1	0	0	5
down to					
student level					
Percentage	80	20	0	0	100



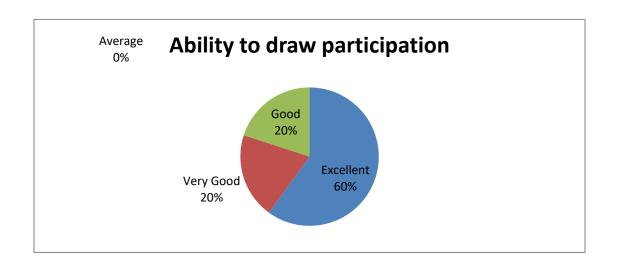
Business Maths - Dr. Semele Sardesai

Excellent	Very Good	Good	Average	Total

Subject	3	2	0	0	5
Knowledge					
Percentage	60	40	0	0	100

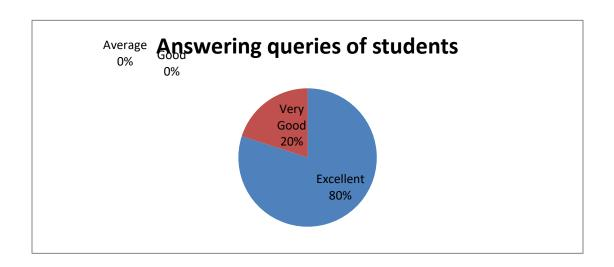


	Excellent	Very Good	Good	Average	Total
Ability to draw	3	1	1	0	5
participation					
Percentage	60	20	20	0	100

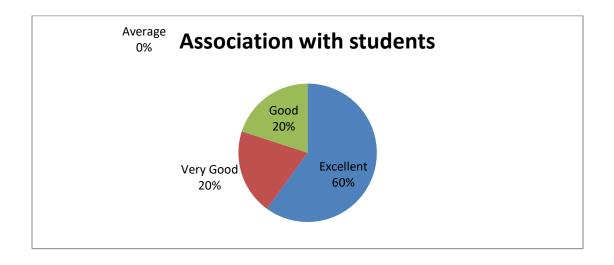


	Excellent	Very Good	Good	Average	Total
Answering	4	1	0	0	5
queries of					
students					

Percentage	80	20	0	0	100

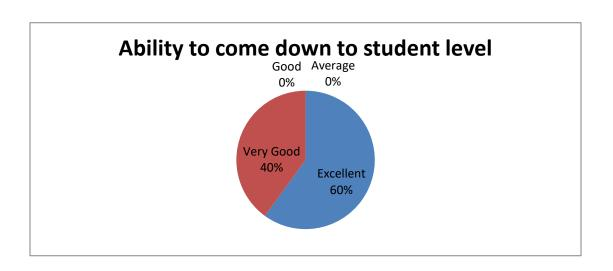


	Excellent	Very Good	Good	Average	Total
Association with	3	1	1	0	5
students					
Percentage	60	20	20	0	100



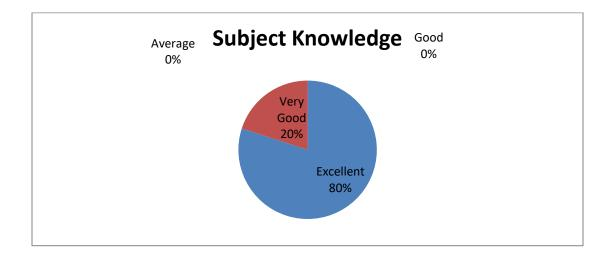
	Excellent	Very Good	Good	Average	Total
Ability to come	3	2	0	0	5
down to					
student level					

Percentag	e 60	40	0	0	100
reiteiltag		1 0	U	0	100



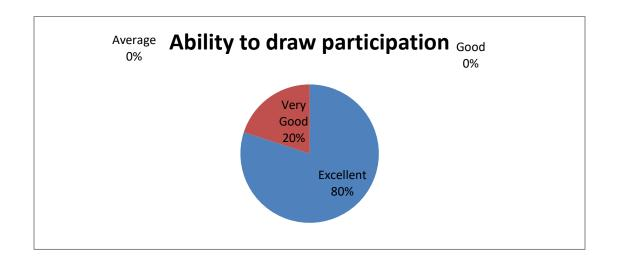
Oral Communication Skills – Maria Fernandes

	Excellent	Very Good	Good	Average	Total
Subject	4	1	0	0	5
Knowledge					
Percentage	80	20	0	0	100

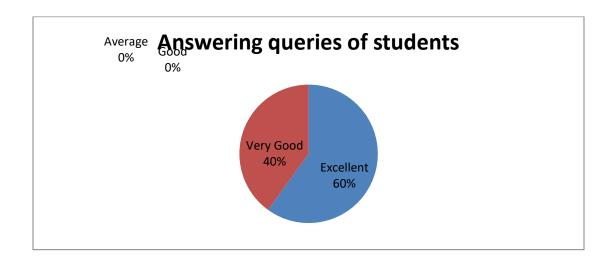


Excellent Very Good	Good	Average	Total
---------------------	------	---------	-------

Ability to draw	4	1	0	0	5
participation					
Percentage	80	20	0	0	100

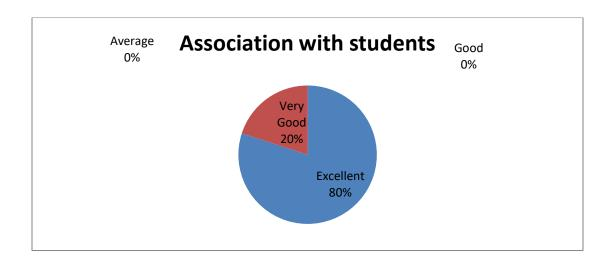


	Excellent	Very Good	Good	Average	Total
Answering queries of students	3	2	0	0	5
Percentage	60	40	0	0	100

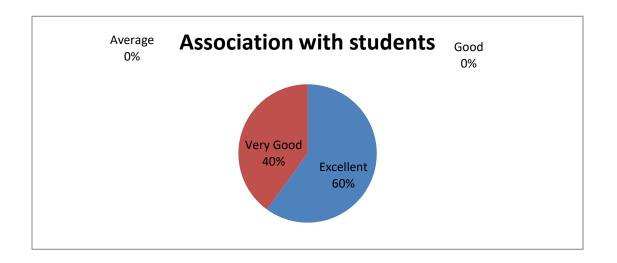


	Excellent	Very Good	Good	Average	Total
Association with	4	1	0	0	5

students					
Percentage	80	20	0	0	100

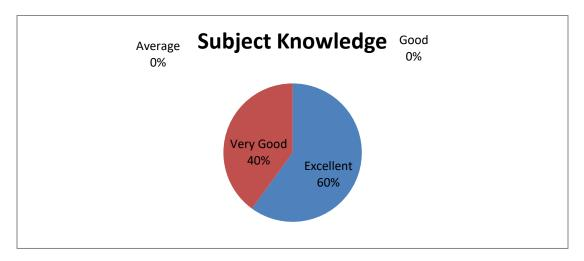


	Excellent	Very Good	Good	Average	Total
Ability to come	3	2	0	0	5
down to					
student level					
Percentage	60	40	0	0	100

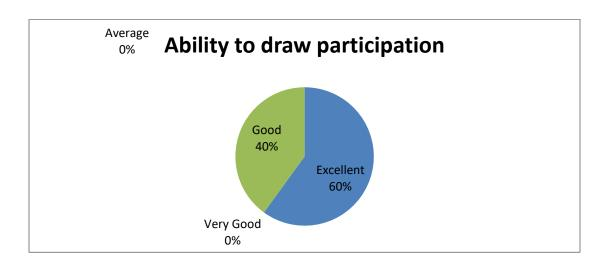


Cultural Heritage of Goa – 1 – Godeliva Gomes

	Excellent	Very Good	Good	Average	Total
Subject	3	2	0	0	5
Knowledge					
Percentage	60	40	0	0	100

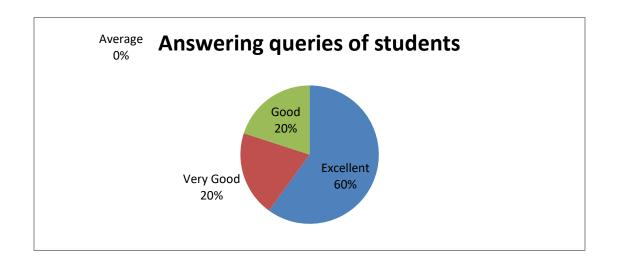


	Excellent	Very Good	Good	Average	Total
Ability to draw	3	0	2	0	5
participation					
Percentage	60	0	40	0	100

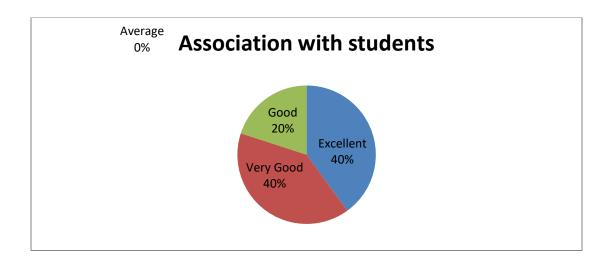


	Excellent	Very Good	Good	Average	Total
Answering	3	1	1	0	5

queries of students					
Percentage	60	20	20	0	100

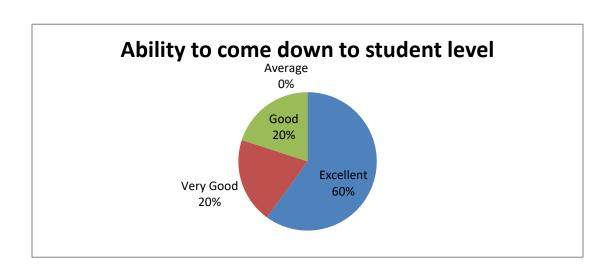


	Excellent	Very Good	Good	Average	Total
Association with	2	2	1	0	5
students					
Percentage	40	40	20	0	100



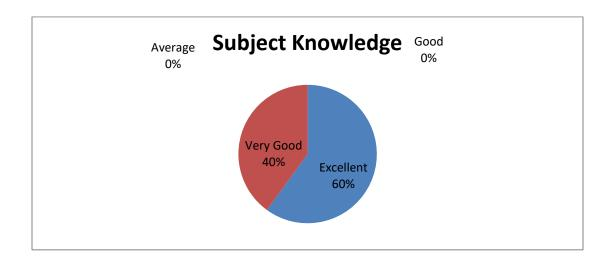
	Excellent	Very Good	Good	Average	Total
Ability to come	3	1	1	0	5

down to student level					
Percentage	60	20	20	0	100

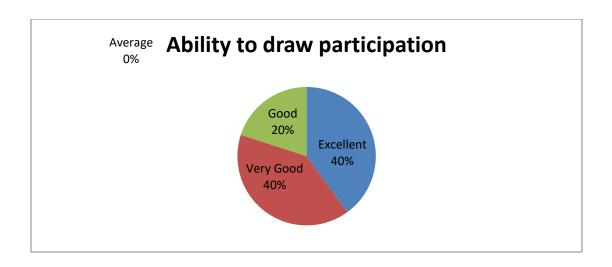


Geography of Sea Transport --- Ramchandra Nair

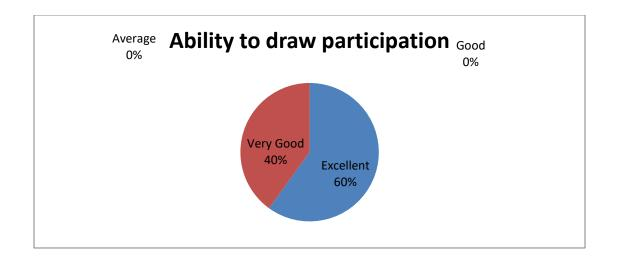
	Excellent	Very Good	Good	Average	Total
Subject	3	2	0	0	5
Knowledge					
Percentage	60	40	0	0	100



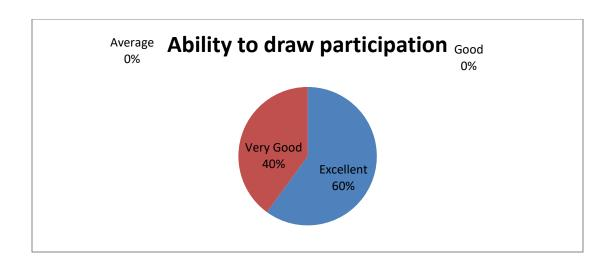
	Excellent	Very Good	Good	Average	Total
Ability to draw	2	2	1	0	5
participation					
Percentage	40	40	20	0	100



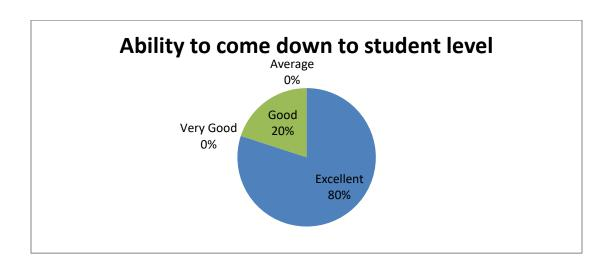
	Excellent	Very Good	Good	Average	Total
Answering	3	2	0	0	5
queries of					
students					
Percentage	60	40	0	0	100



	Excellent	Very Good	Good	Average	Total
Association with	3	2	0	0	5
students					
Percentage	60	40	0	0	100

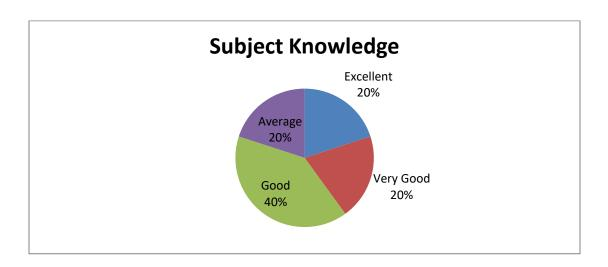


	Excellent	Very Good	Good	Average	Total
Ability to come	4	0	1	0	5
down to					
student level					
Percentage	80	0	20	0	100

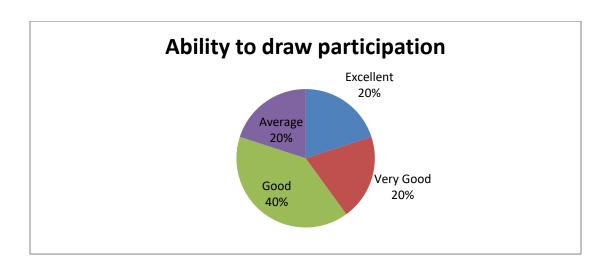


Organizational Behaviour – Dr. Kirti Tyagi

	Excellent	Very Good	Good	Average	Total
Subject Knowledge	1	1	2	1	5
Percentage	20	20	40	20	100

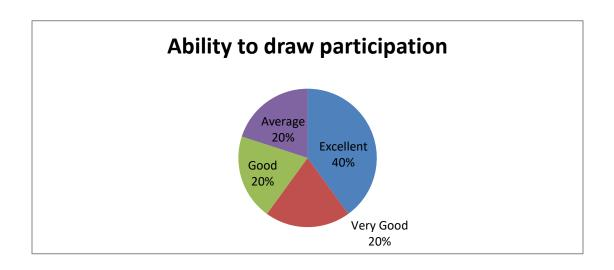


	Excellent	Very Good	Good	Average	Total
Ability to draw	1	1	2	1	5
participation					
Percentage	20	20	40	20	100

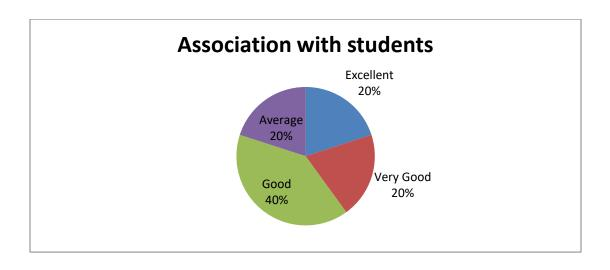


Exceller	t Very Good	Good	Average	Total
----------	-------------	------	---------	-------

Answering queries of	2	1	1	1	5
students					
Percentage	40	20	20	20	100

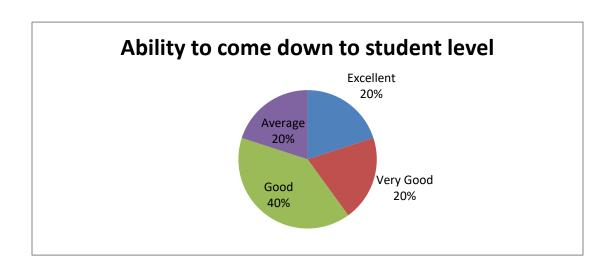


	Excellent	Very Good	Good	Average	Total
Association with	1	1	2	1	5
students					
Percentage	20	20	40	20	100



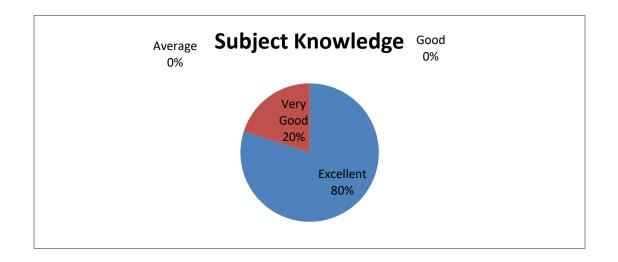
Excellent Very Good Good Average Total						
		Excellent	Verv Good	Good	Average	Total

Ability to come	1	1	2	1	5
down to					
student level					
Percentage	20	20	40	20	100

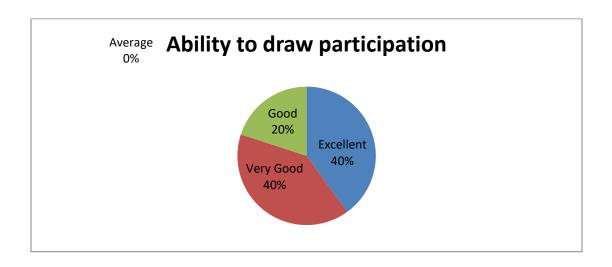


Environment Management 1 - Shraddha Rangnekar

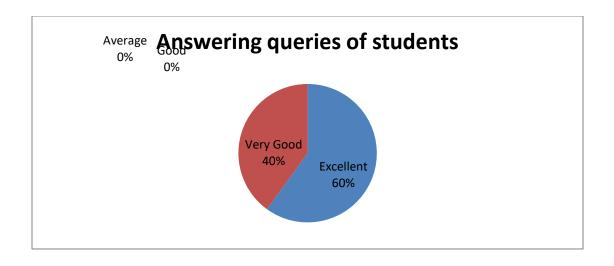
	Excellent	Very Good	Good	Average	Total
Subject	4	1	0	0	5
Knowledge					
Percentage	80	20	0	0	100



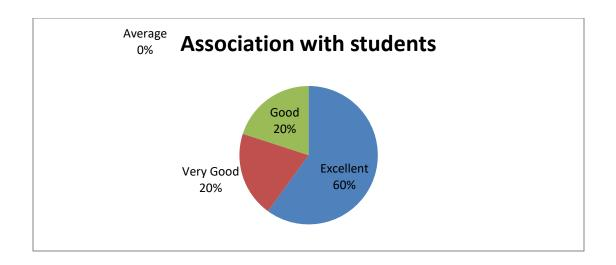
	Excellent	Very Good	Good	Average	Total
Ability to draw participation	2	2	1	0	5
Percentage	40	40	20	0	100



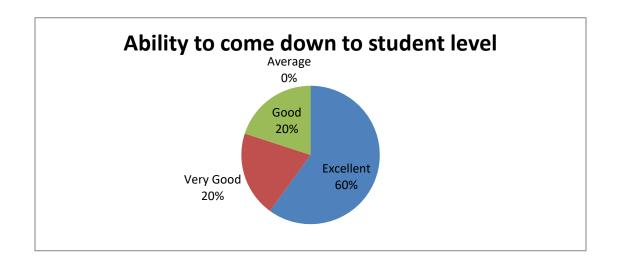
	Excellent	Very Good	Good	Average	Total
Answering	3	2	0	0	5
queries of					
students					
Percentage	60	40	0	0	100



	Excellent	Very Good	Good	Average	Total
Association with	3	1	1	0	21
students					
Percentage	60	20	20	0	100

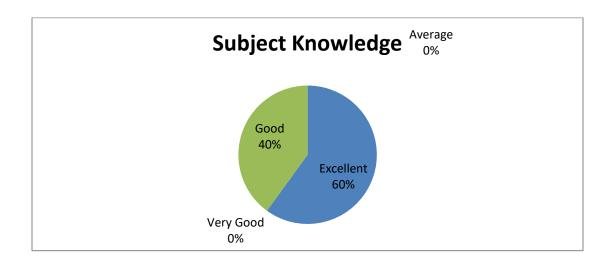


	Excellent	Very Good	Good	Average	Total
Ability to come	3	1	1	0	5
down to					
student level					
Percentage	60	20	20	0	100

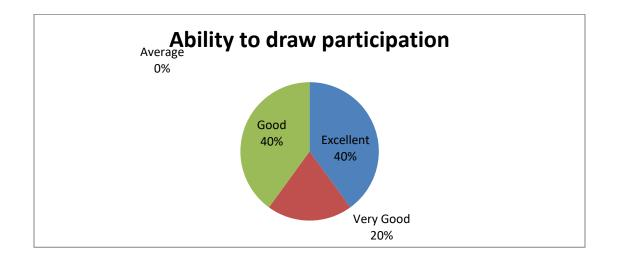


Case Analysis – Motilal Pednekar

	Excellent	Very Good	Good	Average	Total
Subject	3	0	2	0	5
Knowledge					
Percentage	60	0	40	0	100

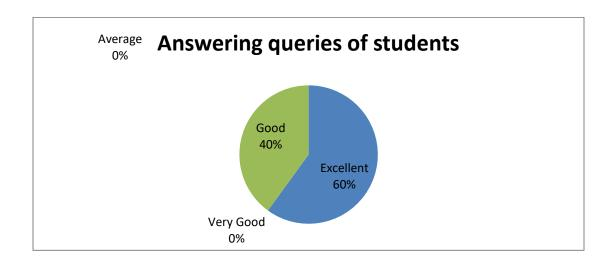


	Excellent	Very Good	Good	Average	Total
Ability to draw participation	2	1	2	0	5
Percentage	40	20	40	0	100

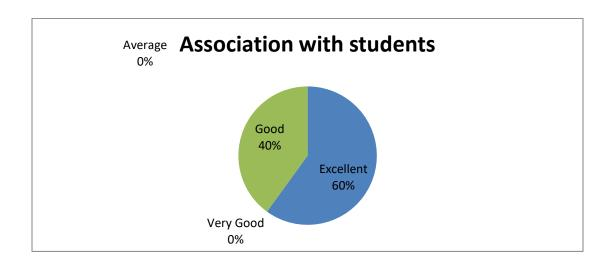


Excellent Very Good Good Average Total		Excellent	Very Good	Good	Average	Total
--	--	-----------	-----------	------	---------	-------

Answering	3	0	2	0	5
queries of					
students					
Percentage	60	0	40	0	100

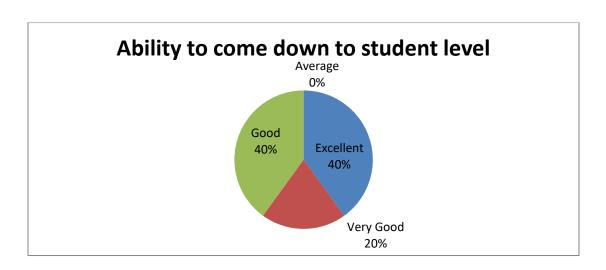


	Excellent	Very Good	Good	Average	Total
Association with	3	0	2	0	5
students					
Percentage	60	0	40	0	100



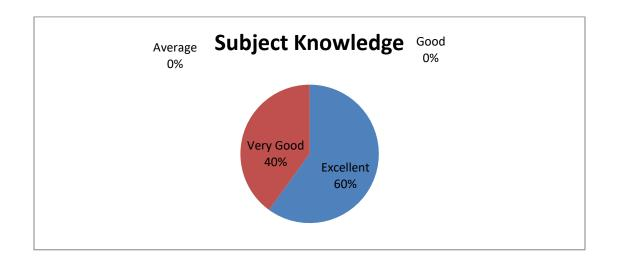
	Excellent	Very Good	Good	Average	Total
--	-----------	-----------	------	---------	-------

Ability to come	2	1	2	0	5
down to					
student level					
Percentage	40	20	40	0	100

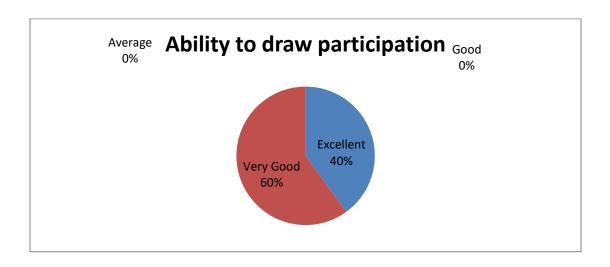


Written Communication – Maria Fernandes

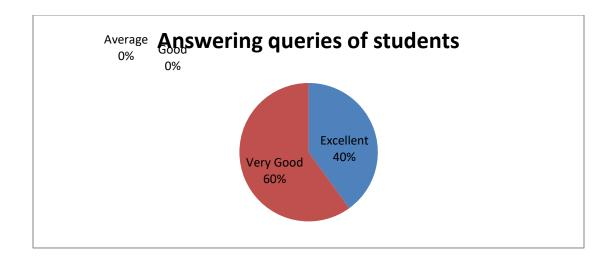
	Excellent	Very Good	Good	Average	Total
Subject	3	2	0	0	5
Knowledge					
Percentage	60	40	0	0	100



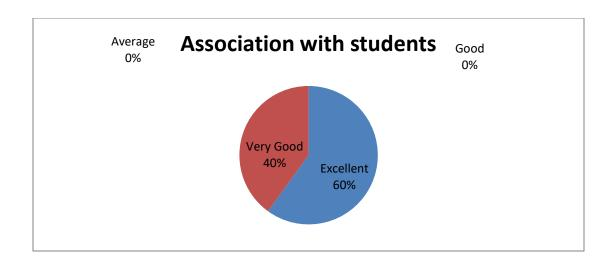
	Excellent	Very Good	Good	Average	Total
Ability to draw	2	3	0	0	5
participation					
Percentage	40	60	0	0	100



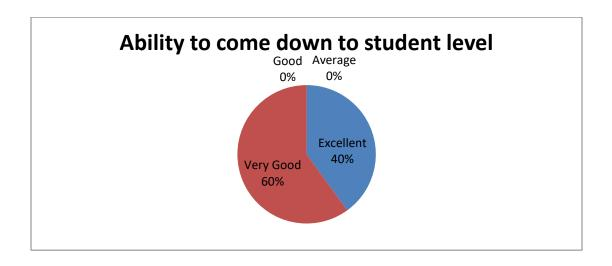
	Excellent	Very Good	Good	Average	Total
Answering	2	3	0	0	5
queries of					
students					
Percentage	40	60	0	0	100



	Excellent	Very Good	Good	Average	Total
Association with	3	2	0	0	5
students					
Percentage	60	40	0	0	100

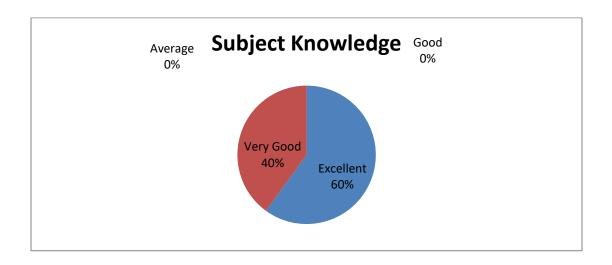


	Excellent	Very Good	Good	Average	Total
Ability to come	2	3	0	0	5
down to					
student level					
Percentage	40	60	0	0	100

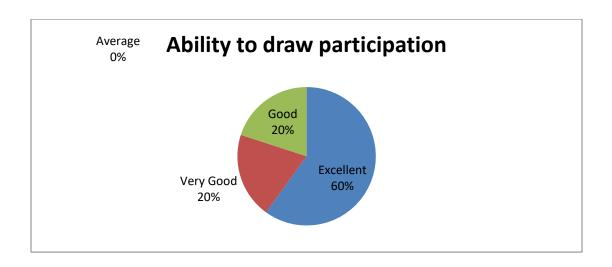


Cultural Heritage of Goa – 2 – Godeliva Gomes

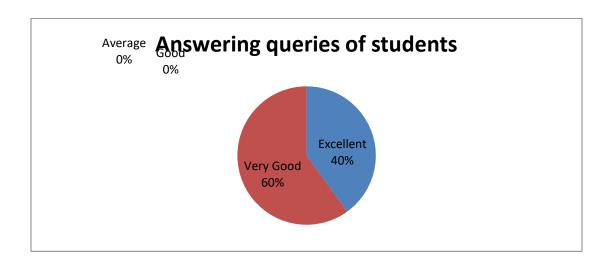
	Excellent	Very Good	Good	Average	Total
Subject Knowledge	3	2	0	0	5
Percentage	60	40	0	0	100



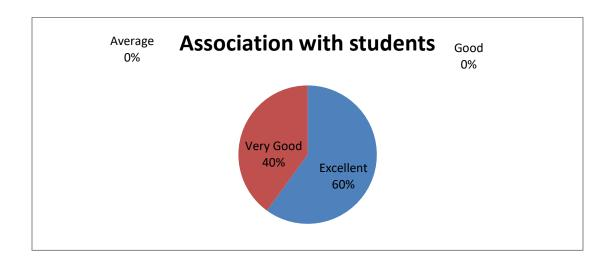
	Excellent	Very Good	Good	Average	Total
Ability to draw	3	1	1	0	5
participation					
Percentage	60	20	20	0	100



Answering	2	3	0	0	5
queries of					
students					
Percentage	40	60	0	0	100

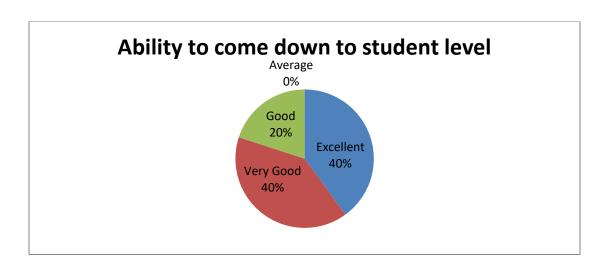


	Excellent	Very Good	Good	Average	Total
Association with	3	2	0	0	5
students					
Percentage	60	40	0	0	100



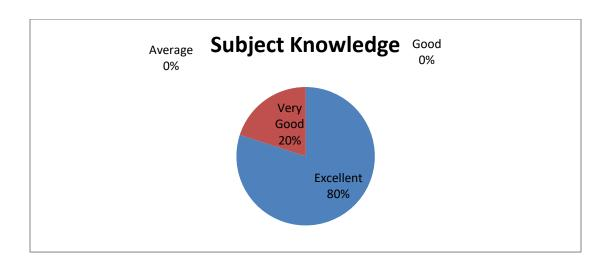
Excellent Very Good	Good	Average	Total
---------------------	------	---------	-------

Ability to come	2	2	1	0	5
down to					
student level					
Percentage	40	40	20	0	100

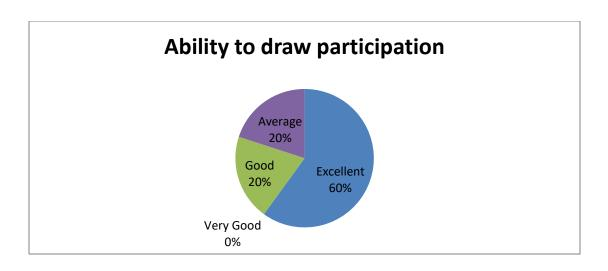


Logistics Management 1 – Sanjay Amonkar

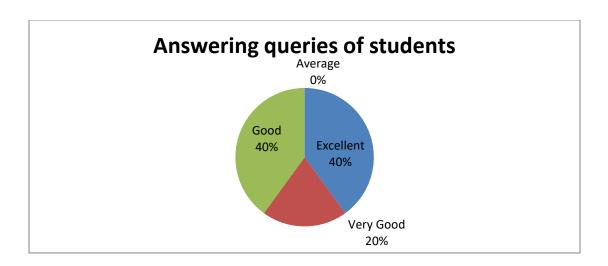
	Excellent	Very Good	Good	Average	Total
Subject	4	1	0	0	5
Knowledge					
Percentage	80	20	0	0	100



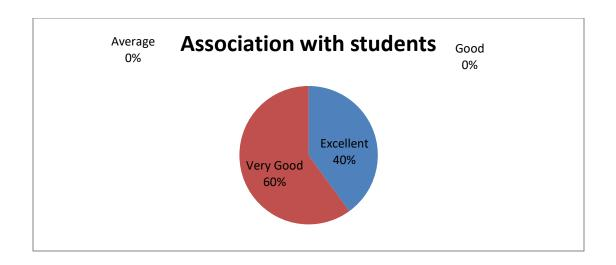
	Excellent	Very Good	Good	Average	Total
Ability to draw	3	0	1	1	5
participation					
Percentage	60	0	20	20	100



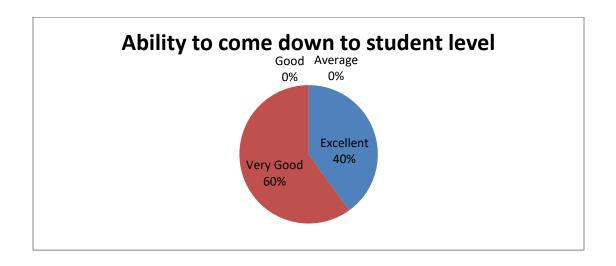
	Excellent	Very Good	Good	Average	Total
Answering	2	1	2	0	5
queries of					
students					
Percentage	40	20	40	0	100



	Excellent	Very Good	Good	Average	Total
Association with	2	3	0	0	5
students					
Percentage	40	60	0	0	100

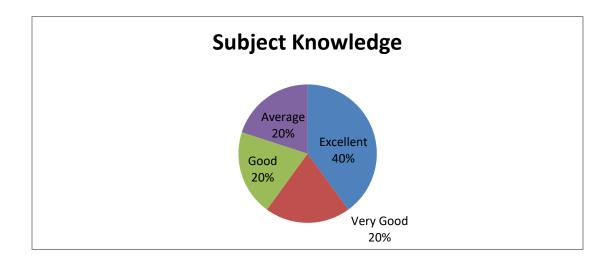


	Excellent	Very Good	Good	Average	Total
Ability to come	2	3	0	0	5
down to					
student level					
Percentage	40	60	0	0	100

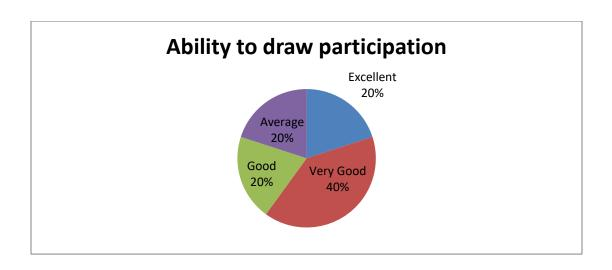


Marketing Management 1 – Dr. Kirti Tyagi

	Excellent	Very Good	Good	Average	Total
Subject	2	1	1	1	5
Knowledge					
Percentage	40	20	20	20	100

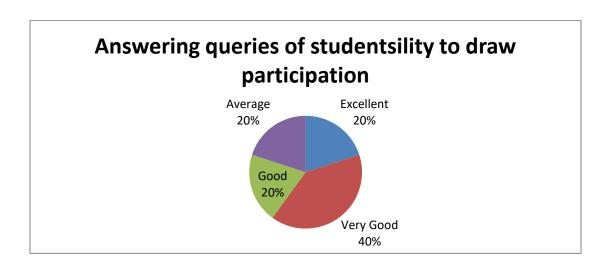


	Excellent	Very Good	Good	Average	Total
Ability to draw	1	2	1	1	5
participation					
Percentage	20	40	20	20	100

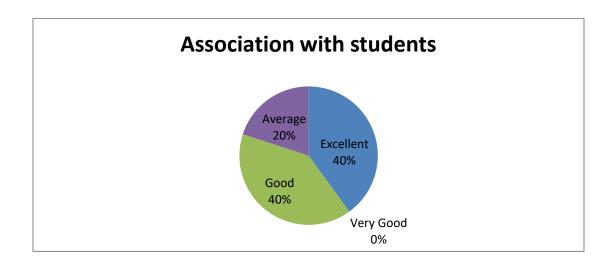


Exceller	t Very Good	Good	Average	Total
----------	-------------	------	---------	-------

Answering queries of	1	2	1	1	5
students					
Percentage	20	40	20	20	100

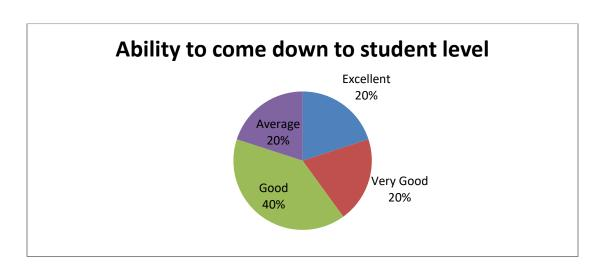


	Excellent	Very Good	Good	Average	Total
Association with	2	0	2	1	5
students					
Percentage	40	0	40	20	100



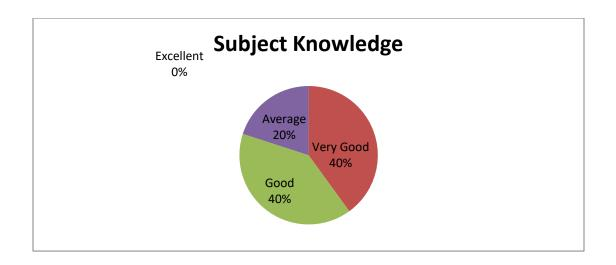
Excellent Very Good	Good	Average	Total
---------------------	------	---------	-------

Ability to come	1	1	2	1	5
down to					
student level					
Percentage	20	20	40	20	100

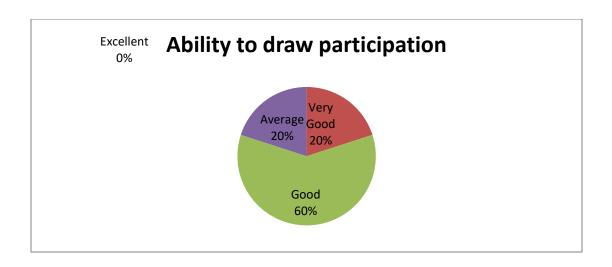


Financial Statement Analysis – Ipshita Rajani

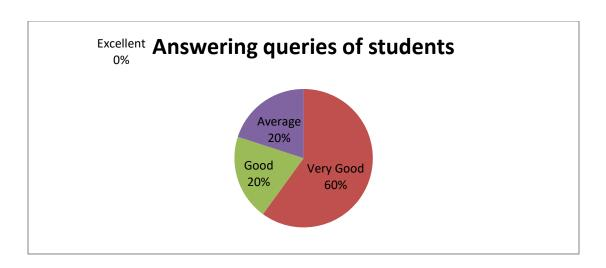
	Excellent	Very Good	Good	Average	Total
Subject	0	2	2	1	5
Knowledge					
Percentage	0	40	40	20	100



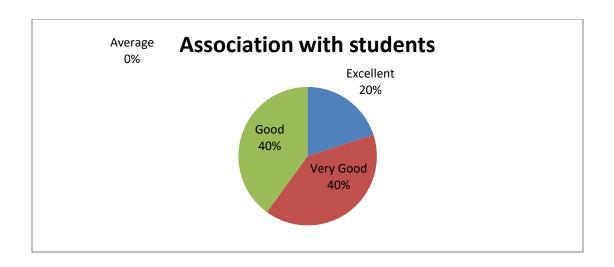
	Excellent	Very Good	Good	Average	Total
Ability to draw participation	0	1	3	1	5
Percentage	0	20	60	20	100



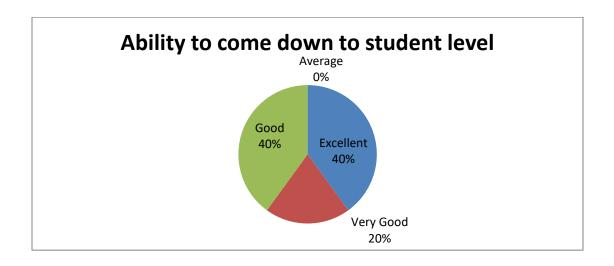
	Excellent	Very Good	Good	Average	Total
Answering	0	3	1	1	5
queries of					
students					
Percentage	0	60	20	20	100



	Excellent	Very Good	Good	Average	Total
Association with	1	2	2	0	5
students					
Percentage	20	40	40	0	100

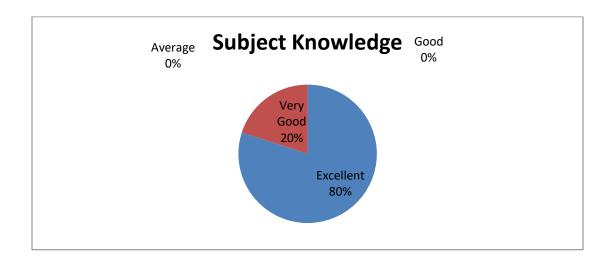


	Excellent	Very Good	Good	Average	Total
Ability to come	2	1	2	0	5
down to					
student level					
Percentage	40	20	40	0	100

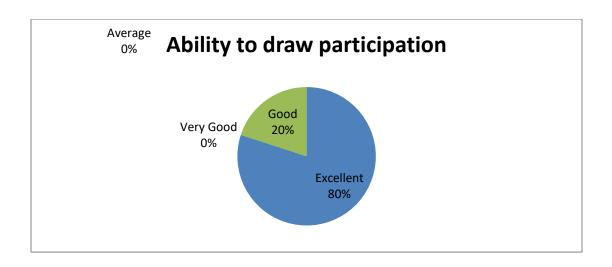


Environment Management 2 – Shraddha Rangnekar

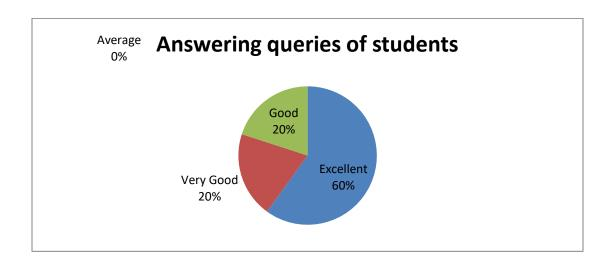
	Excellent	Very Good	Good	Average	Total
Subject	4	1	0	0	5
Knowledge					
Percentage	80	20	0	0	100



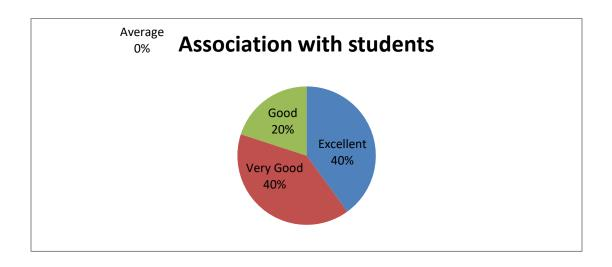
	Excellent	Very Good	Good	Average	Total
Ability to draw	4	0	1	0	5
participation					
Percentage	80	0	20	0	100



Answering queries of	3	1	1	0	5
students					
Percentage	60	20	20	0	100

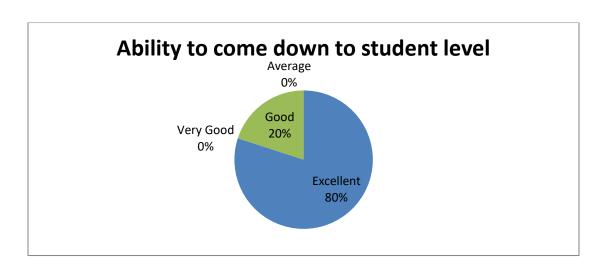


	Excellent	Very Good	Good	Average	Total
Association with	2	2	1	0	5
students					
Percentage	40	40	20	0	100



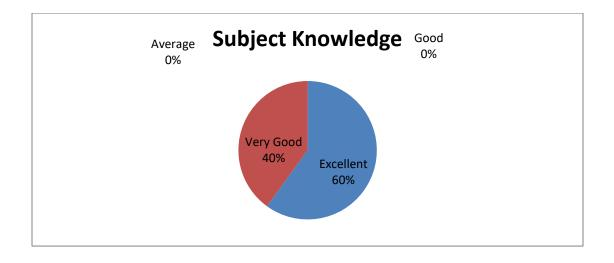
	Excellent	Very Good	Good	Average	Total
--	-----------	-----------	------	---------	-------

Ability to come	4	0	1	0	5
down to					
student level					
Percentage	80	0	20	0	100

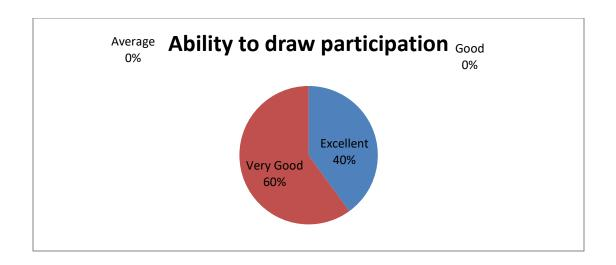


Presentation Skills – Maria Fernandes

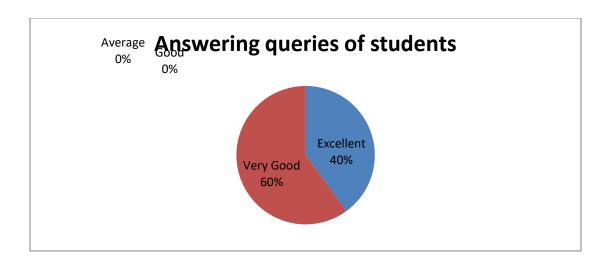
	Excellent	Very Good	Good	Average	Total
Subject Knowledge	3	2	0	0	5
Percentage	60	40	0	0	100



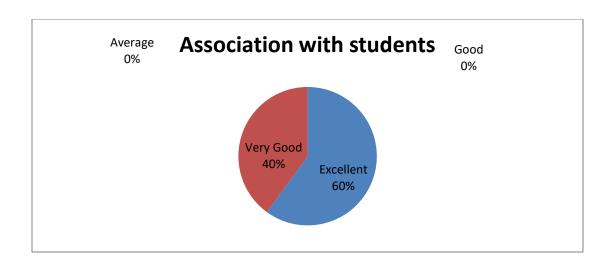
	Excellent	Very Good	Good	Average	Total
Ability to draw participation	2	3	0	0	5
Percentage	40	60	0	0	100



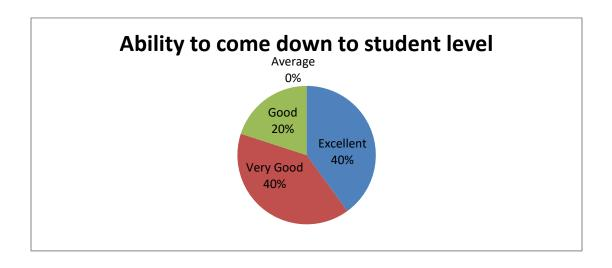
	Excellent	Very Good	Good	Average	Total
Answering	2	3	0	0	5
queries of					
students					
Percentage	40	60	0	0	100



	Excellent	Very Good	Good	Average	Total
Association with	3	2	0	0	5
students					
Percentage	60	40	0	0	100

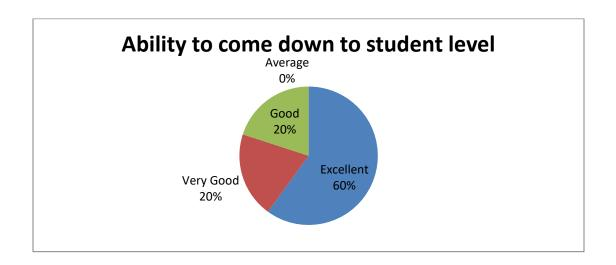


	Excellent	Very Good	Good	Average	Total
Ability to come	2	2	1	0	5
down to					
student level					
Percentage	40	40	20	0	100

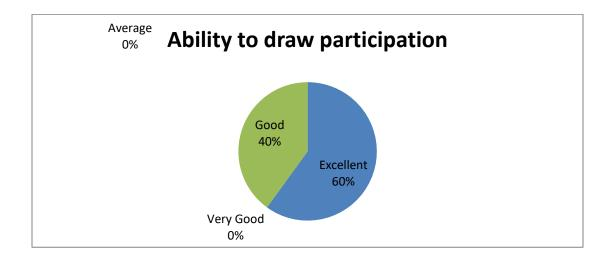


Time Management - Motilal Pednekar

	Excellent	Very Good	Good	Average	Total
Subject	3	1	1	0	5
Knowledge					
Percentage	60	20	20	0	100

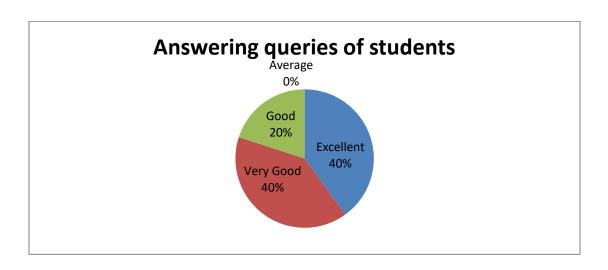


	Excellent	Very Good	Good	Average	Total
Ability to draw participation	3	0	2	0	5
Percentage	60	0	40	0	100




Excellent Very Good Good Average Total		Excellent	Very Good	Good	Average	Total
--	--	-----------	-----------	------	---------	-------

Answering	2	2	1	0	5
queries of					
students					
Percentage	40	40	20	0	100

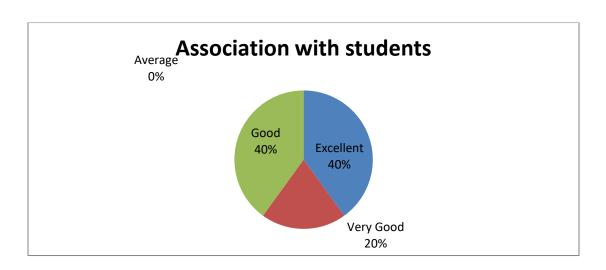


	Excellent	Very Good	Good	Average	Total
Association with	3	0	2	0	5
students					
Percentage	60	0	40	0	100



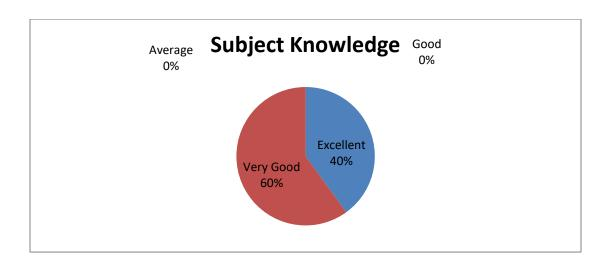
Excellent Very Good Good Average	Total
----------------------------------	-------

Ability to come	2	1	2	0	5
down to					
student level					
Percentage	40	20	40	0	100

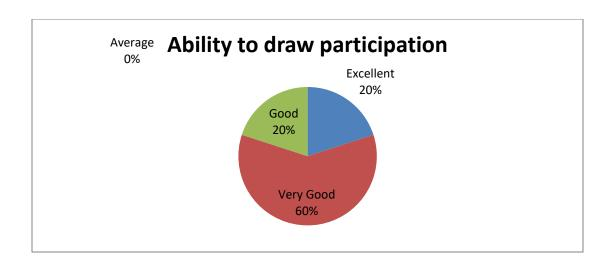


Health and Nutrition - Vandana Kakodkar

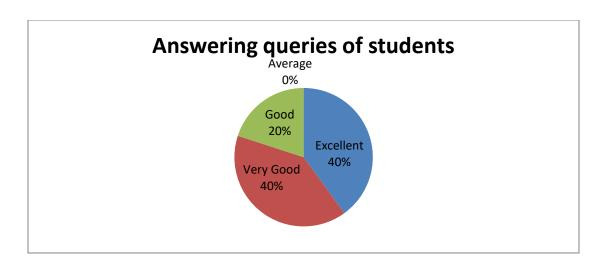
	Excellent	Very Good	Good	Average	Total
Subject Knowledge	2	3	0	0	5
Percentage	40	60	0	0	100



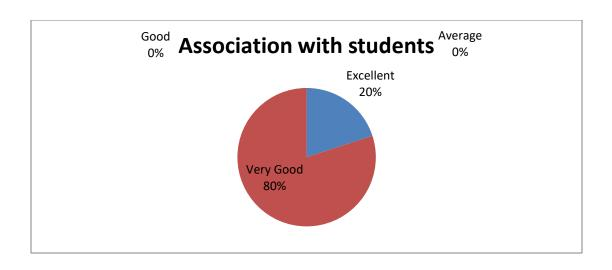
	Excellent	Very Good	Good	Average	Total
Ability to draw participation	1	3	1	0	5
Percentage	20	60	20	0	100



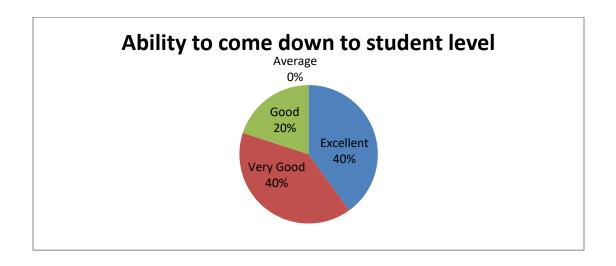
	Excellent	Very Good	Good	Average	Total
Answering	2	2	1	0	5
queries of					
students					
Percentage	40	40	20	0	100



	Excellent	Very Good	Good	Average	Total
Association with	1	4	0	0	5
students					
Percentage	20	80	0	0	100

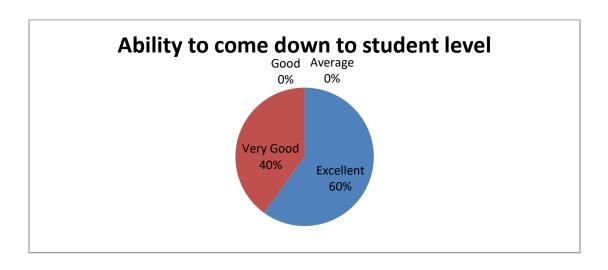


	Excellent	Very Good	Good	Average	Total
Ability to come	2	2	1	0	5
down to					
student level					
Percentage	40	40	20	0	100

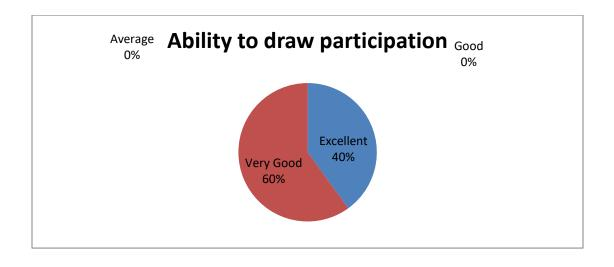


Creative Writing – Maria Fernandes


	Excellent	Very Good	Good	Average	Total
Subject Knowledge	3	2	0	0	5
Percentage	60	40	0	0	100




	Excellent	Very Good	Good	Average	Total
Ability to draw	2	3	0	0	5
participation					
Percentage	40	60	0	0	100



Answering	2	3	0	0	5
queries of					
students					
Percentage	40	60	0	0	100

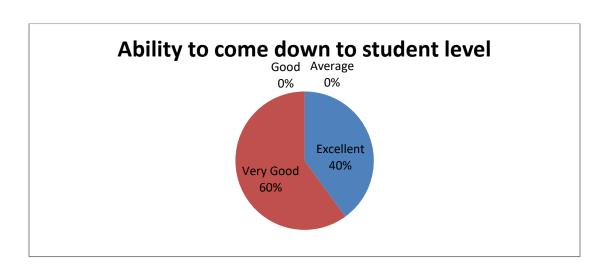


	Excellent	Very Good	Good	Average	Total
Association with	3	2	0	0	5
students					
Percentage	60	40	0	0	100



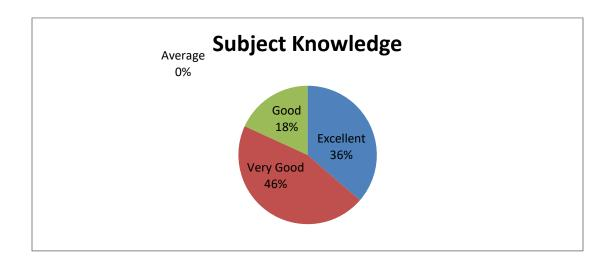
Excellent Very Good	Good	Average	Total
---------------------	------	---------	-------

Ability to come	2	3	0	0	5
down to					
student level					
Percentage	40	60	0	0	100

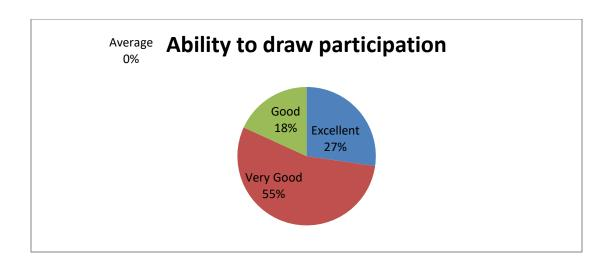


Emotional Intelligence – Zina Varugis

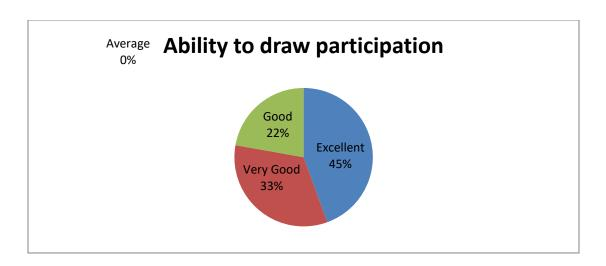
	Excellent	Very Good	Good	Average	Total
Subject	4	5	2	0	11
Knowledge					
Percentage	36	46	18	0	100



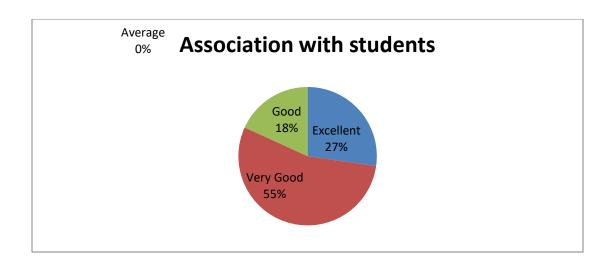
	Excellent	Very Good	Good	Average	Total
Ability to draw	3	6	2	0	11
participation					
Percentage	27	55	18	0	100



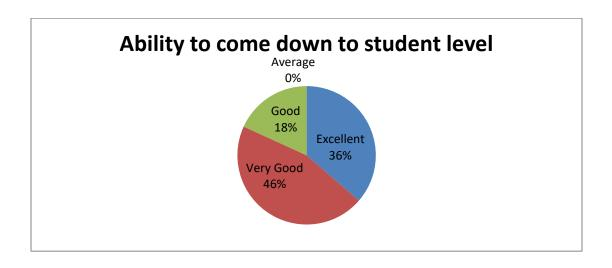
	Excellent	Very Good	Good	Average	Total
Answering	4	3	2	0	9
queries of					
students					
Percentage	45	33	22	0	100



	Excellent	Very Good	Good	Average	Total
Association with	3	6	2	0	11
students					
Percentage	27	55	18	0	100

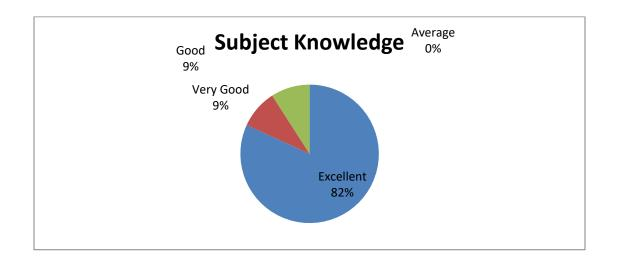


	Excellent	Very Good	Good	Average	Total
Ability to come	4	5	2	0	11
down to					
student level					
Percentage	36	46	18	0	100

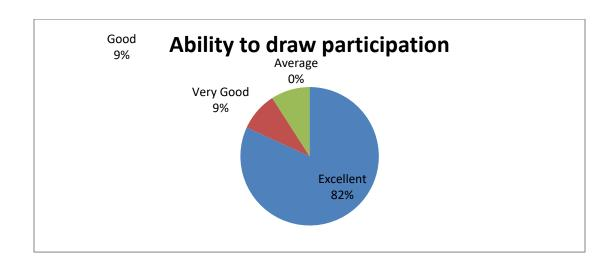


Marine Insurance – Motilal Pednekar

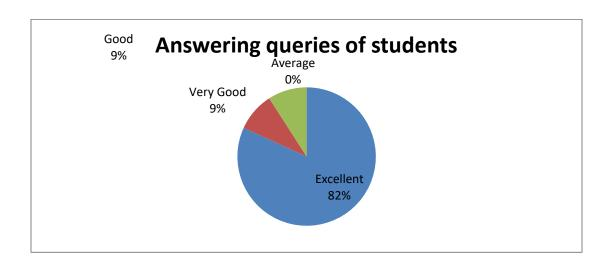
	Excellent	Very Good	Good	Average	Total
Subject Knowledge	9	1	1	0	11
Percentage	82	9	9	0	100



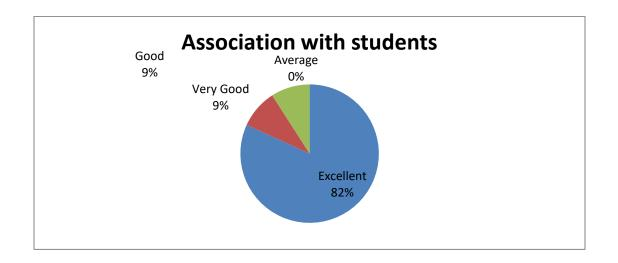
	Excellent	Very Good	Good	Average	Total
Ability to draw	9	1	1	0	11
participation					
Percentage	82	9	9	0	100



Answering queries of	9	1	1	0	11
students					
Percentage	82	9	9	0	100

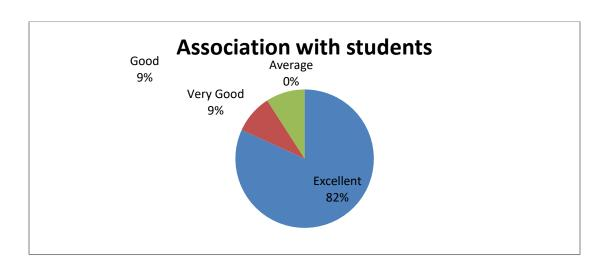


	Excellent	Very Good	Good	Average	Total
Association with	9	1	1	0	11
students					
Percentage	82	9	9	0	100



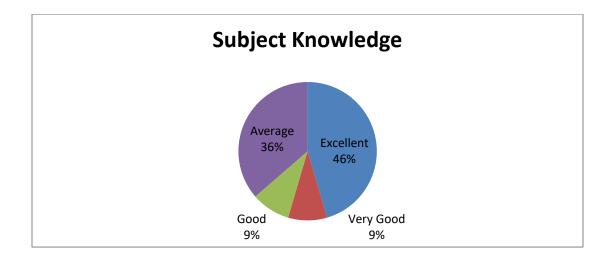
Excellent	Very Good	Good	Average	Total

Ability to come	9	1	1	0	11
down to					
student level					
Percentage	82	9	9	0	100

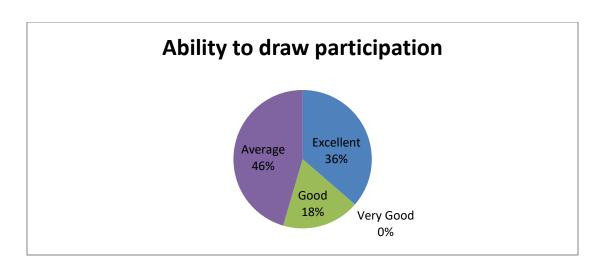


Air Cargo Management – Raghuveer Singh

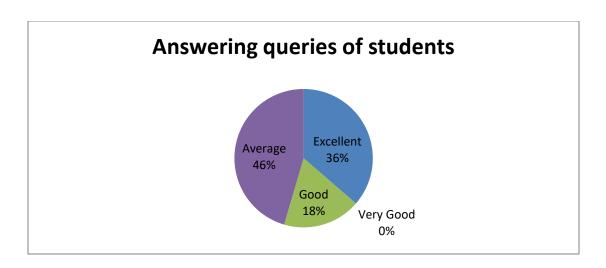
	Excellent	Very Good	Good	Average	Total
Subject	5	1	1	4	11
Knowledge					
Percentage	46	9	9	36	100



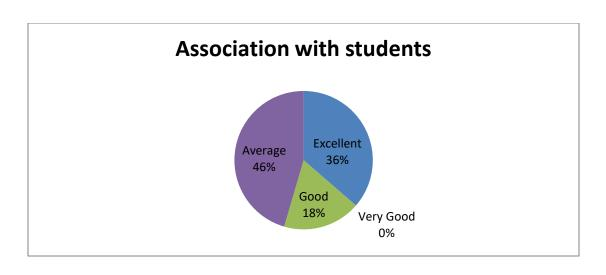
	Excellent	Very Good	Good	Average	Total
Ability to draw participation	4	0	2	5	11
Percentage	36	0	18	46	100



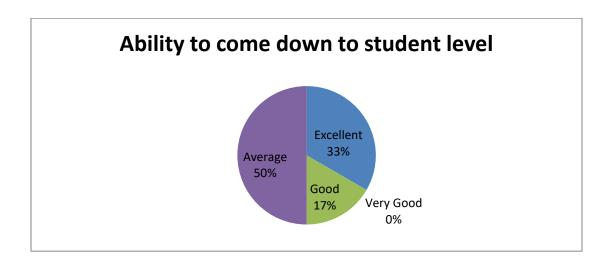
	Excellent	Very Good	Good	Average	Total
Answering	4	0	2	5	11
queries of					
students					
Percentage	36	0	18	46	100



	Excellent	Very Good	Good	Average	Total
Association with	4	0	2	5	11
students					
Percentage	36	0	18	46	100

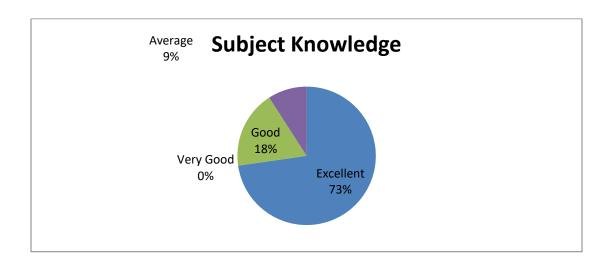


	Excellent	Very Good	Good	Average	Total
Ability to come	4	0	2	6	12
down to					
student level					
Percentage	33	0	17	50	100

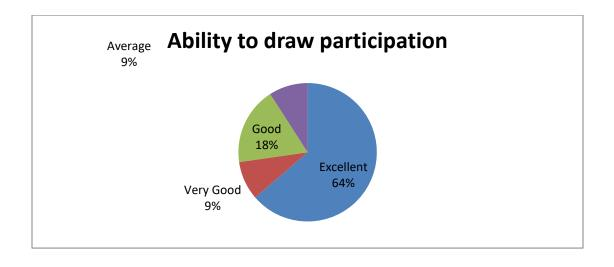


Occupational Health and Safety Management – SK Naik

	Excellent	Very Good	Good	Average	Total
Subject Knowledge	8	0	2	1	11
Percentage	73	0	18	9	100

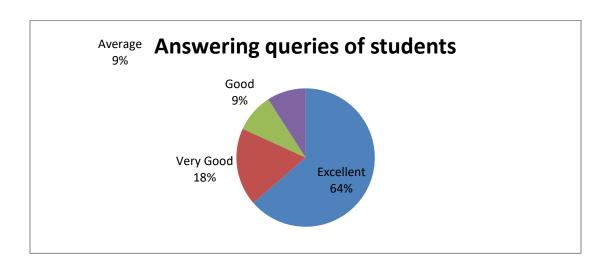


	Excellent	Very Good	Good	Average	Total
Ability to draw	7	1	2	1	11
participation					
Percentage	64	9	18	9	100

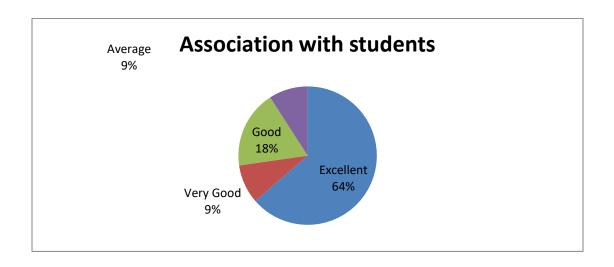


Excellent Very	Good Good	Average	Total
----------------	-----------	---------	-------

Answering queries of	7	2	1	1	11
students					
Percentage	64	18	9	9	100

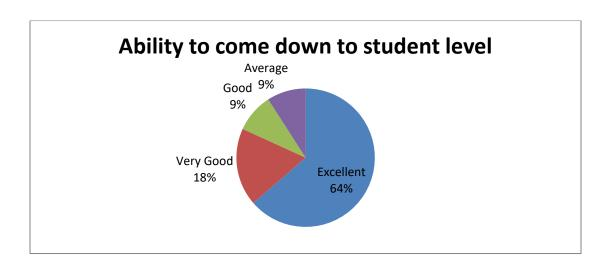


	Excellent	Very Good	Good	Average	Total
Association with	7	1	2	1	11
students					
Percentage	64	9	18	9	100



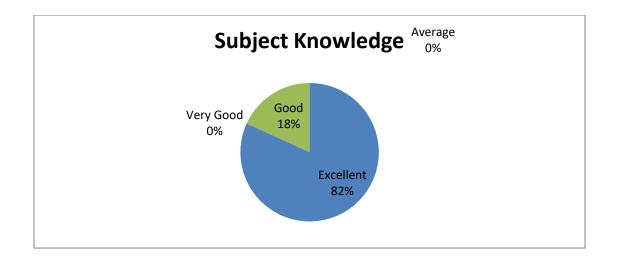
Excellent	Very Good	Good	Average	Total

Ability to come	7	2	1	1	11
down to					
student level					
Percentage	64	18	9	9	100

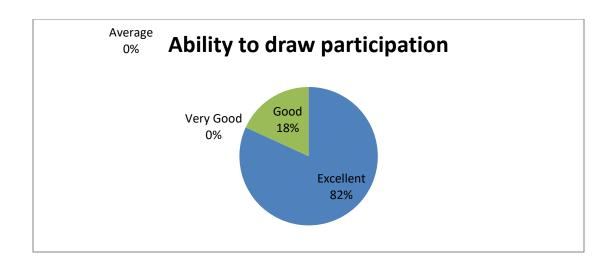


Retail Stores Management – Priyal Vohra

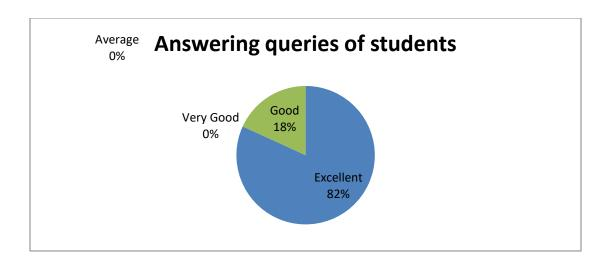
	Excellent	Very Good	Good	Average	Total
Subject Knowledge	9	0	2	0	11
Percentage	82	0	18	0	100



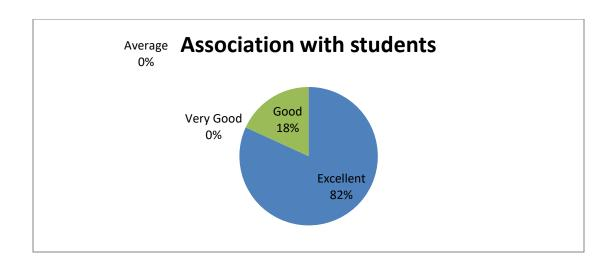
	Excellent	Very Good	Good	Average	Total
Ability to draw	9	0	2	0	11
participation					
Percentage	82	0	18	0	100



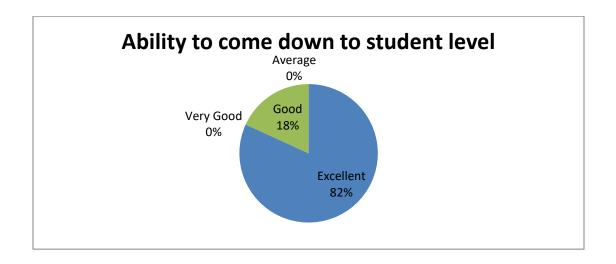
	Excellent	Very Good	Good	Average	Total
Answering	9	0	2	0	11
queries of					
students					
Percentage	82	0	18	0	100



	Excellent	Very Good	Good	Average	Total
Association with	9	0	2	0	11
students					
Percentage	82	0	18	0	100

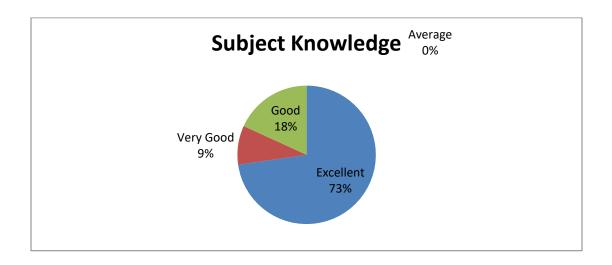


	Excellent	Very Good	Good	Average	Total
Ability to come	9	0	2	0	11
down to					
student level					
Percentage	82	0	18	0	100

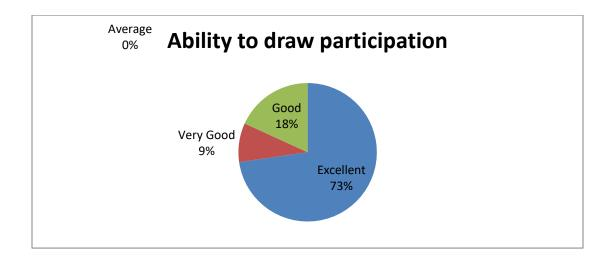


Retail Supply Chain Management – Ipshita Rajani

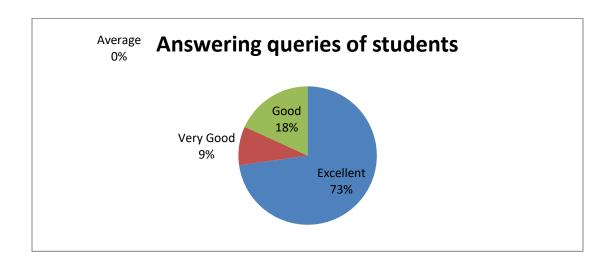
	Excellent	Very Good	Good	Average	Total
Subject Knowledge	8	1	2	0	11
Percentage	73	9	18	0	100



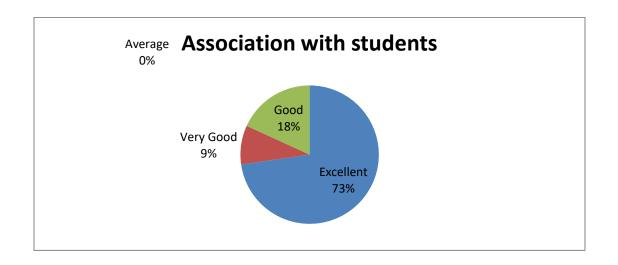
	Excellent	Very Good	Good	Average	Total
Ability to draw	8	1	2	0	11
participation					
Percentage	73	9	18	0	100



Answering	8	1	2	0	11
queries of					
students					
Percentage	73	9	18	0	100

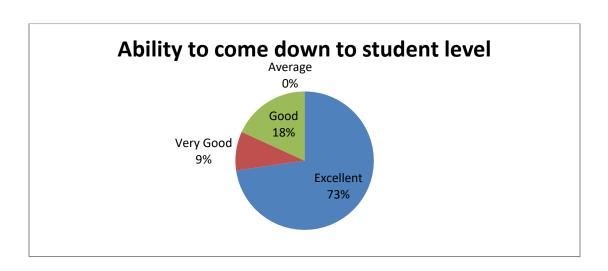


	Excellent	Very Good	Good	Average	Total
Association with	8	1	2	0	11
students					
Percentage	73	9	18	0	100



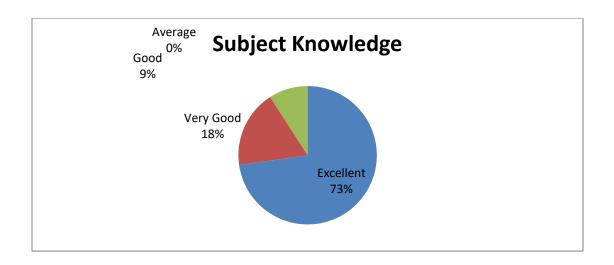
Excellent	Very Good	Good	Average	Total

Ability to come	8	1	2	0	11
down to					
student level					
Percentage	73	9	18	0	100

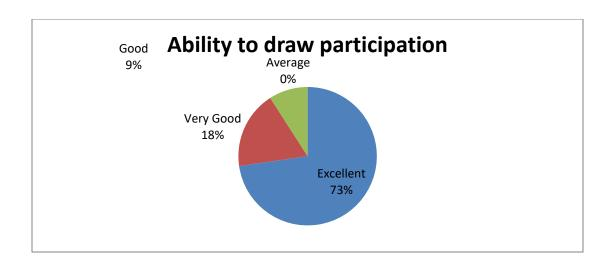


Customs Procedures and Practices – Motilal Pednekar

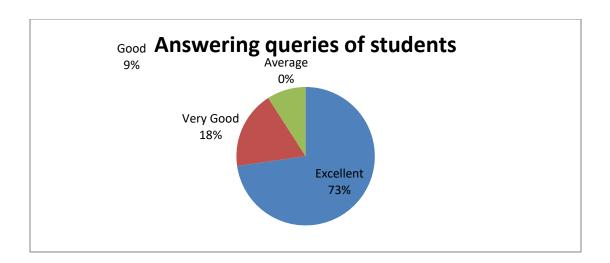
	Excellent	Very Good	Good	Average	Total
Subject Knowledge	8	2	1	0	11
Percentage	73	18	9	0	100



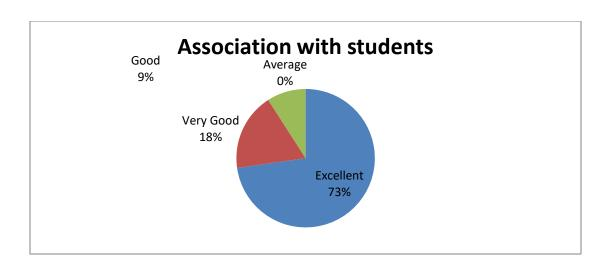
	Excellent	Very Good	Good	Average	Total
Ability to draw	8	2	1	0	11
participation					
Percentage	73	18	9	0	100



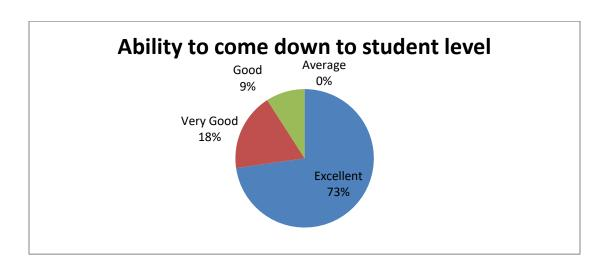
	Excellent	Very Good	Good	Average	Total
Answering	8	2	1	0	11
queries of					
students					
Percentage	73	18	9	0	100



	Excellent	Very Good	Good	Average	Total
Association with	8	2	1	0	11
students					
Percentage	73	18	9	0	100

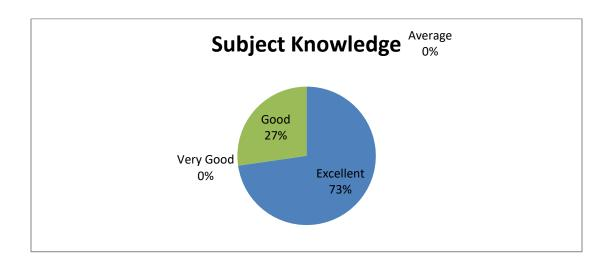


	Excellent	Very Good	Good	Average	Total
Ability to come	8	2	1	0	11
down to					
student level					
Percentage	73	18	9	0	100

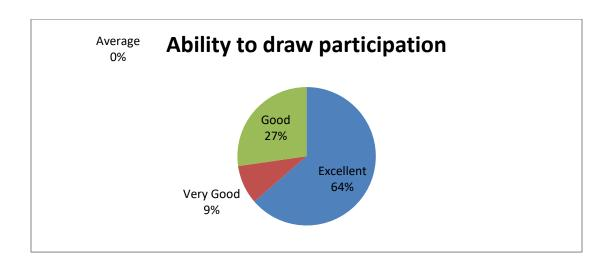


Rail and Road Cargo Logistics – Vishwajit Kurdekar

	Excellent	Very Good	Good	Average	Total
Subject Knowledge	8	0	3	0	11
Percentage	73	0	27	0	100

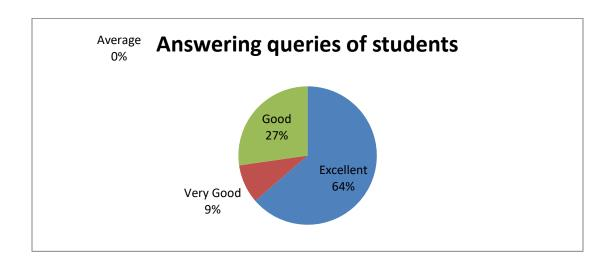


	Excellent	Very Good	Good	Average	Total
Ability to draw	7	1	3	0	11
participation					
Percentage	64	9	27	0	100

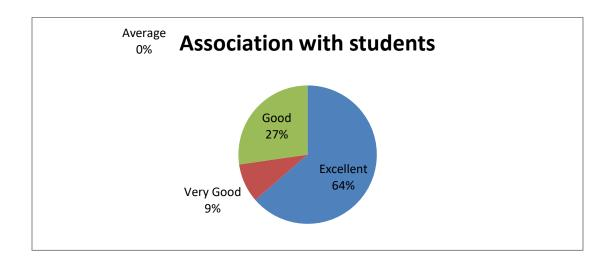


Exceller	t Very Good	Good	Average	Total
----------	-------------	------	---------	-------

Answering	7	1	3	0	11
queries of students					
Percentage	64	9	27	0	100

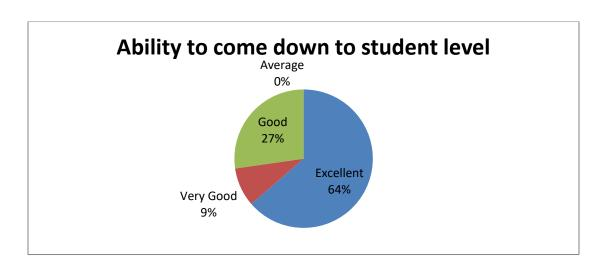


	Excellent	Very Good	Good	Average	Total
Association with	7	1	3	0	11
students					
Percentage	64	9	27	0	100



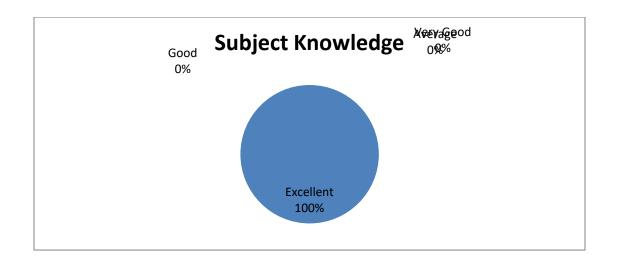
Excellent	Very Good	Good	Average	Total

Ability to come	7	1	3	0	11
down to					
student level					
Percentage	64	9	27	0	100

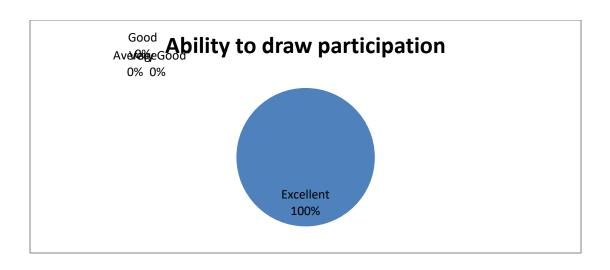


E Logistics - Sanjay Amonkar

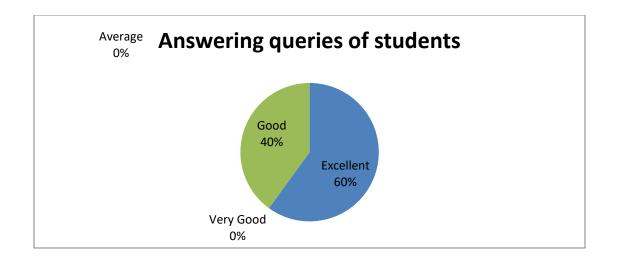
	Excellent	Very Good	Good	Average	Total
Subject	11	0	0	0	11
Knowledge					
Percentage	100	0	0	0	100



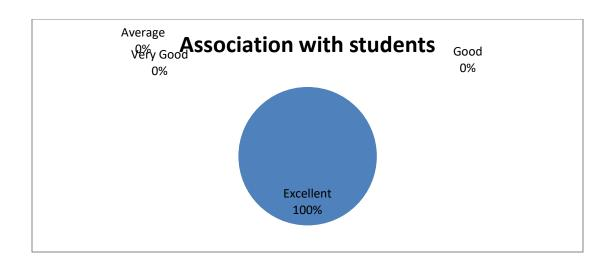
	Excellent	Very Good	Good	Average	Total
Ability to draw	11	0	0	0	11
participation					
Percentage	100	0	0	0	100



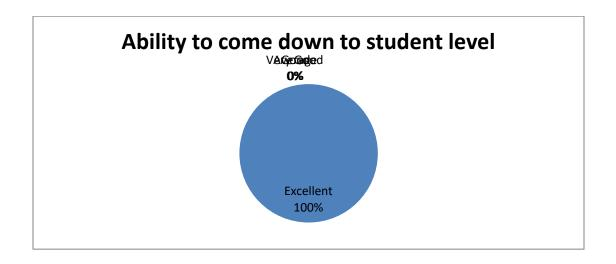
	Excellent	Very Good	Good	Average	Total
Answering	11	0	0	0	11
queries of					
students					
Percentage	100	0	0	0	100



	Excellent	Very Good	Good	Average	Total
Association with	11	0	0	0	11
students					
Percentage	100	0	0	0	100

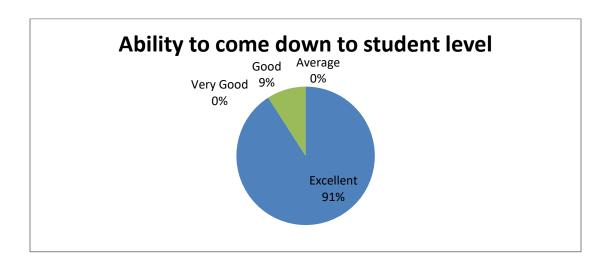


	Excellent	Very Good	Good	Average	Total
Ability to come	11	0	0	0	11
down to					
student level					
Percentage	100	0	0	0	100

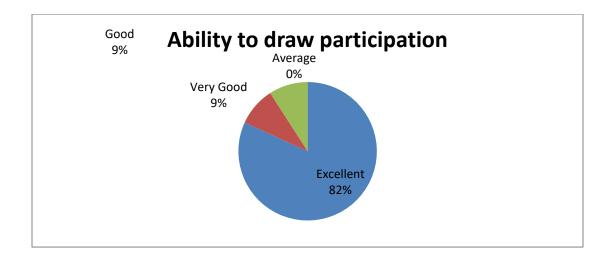


Physical Health and Games – Akash Telgu

	Excellent	Very Good	Good	Average	Total
Subject Knowledge	10	0	1	0	11
Percentage	91	0	9	0	100




	Excellent	Very Good	Good	Average	Total
Ability to draw	9	1	1	0	11
participation					
Percentage	82	9	9	0	100




Exceller	t Very Good	Good	Average	Total
----------	-------------	------	---------	-------

Answering queries of	9	1	1	0	11
students					
Percentage	82	9	9	0	100

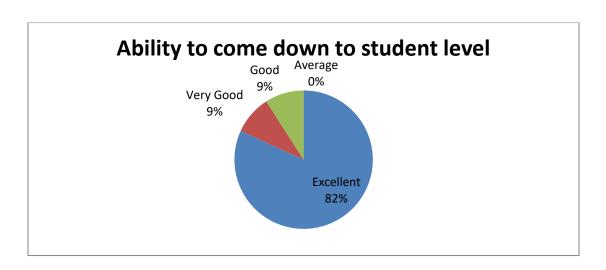


	Excellent	Very Good	Good	Average	Total
Association with	9	1	1	0	11
students					
Percentage	82	9	9	0	100



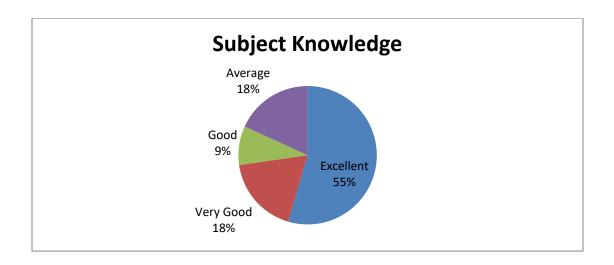
Excellent	Very Good	Good	Average	Total

Ability to come	9	1	1	0	11
down to					
student level					
Percentage	82	9	9	0	100

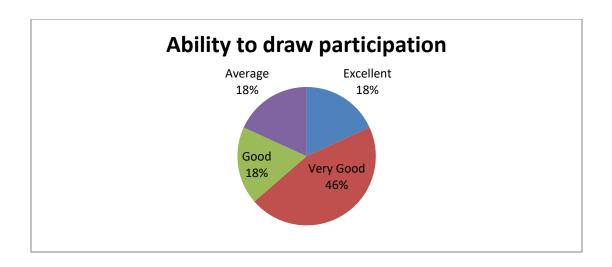


Critical Thinking – Kirti Tyagi

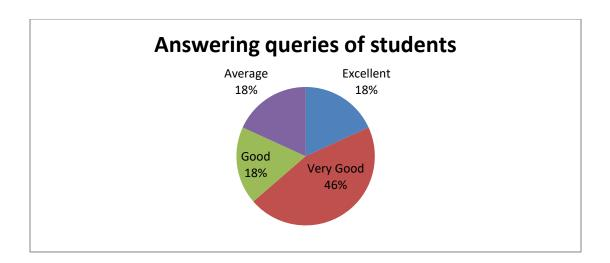
	Excellent	Very Good	Good	Average	Total
Subject	6	2	1	2	11
Knowledge					
Percentage	55	18	9	18	100



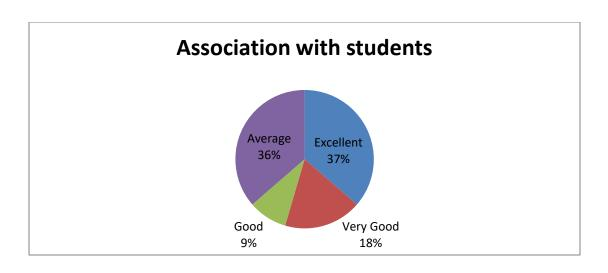
	Excellent	Very Good	Good	Average	Total
Ability to draw	2	5	2	2	11
participation					
Percentage	18	46	18	18	100



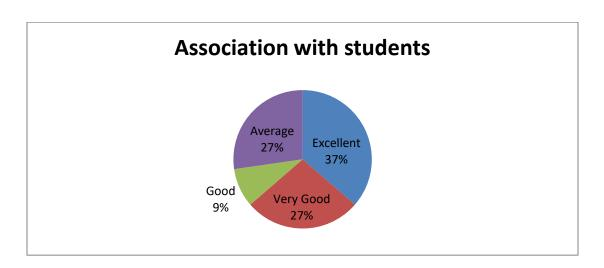
	Excellent	Very Good	Good	Average	Total
Answering	2	5	2	2	11
queries of					
students					
Percentage	18	46	18	18	100



	Excellent	Very Good	Good	Average	Total
Association with	4	2	1	4	11
students					
Percentage	37	18	9	36	100

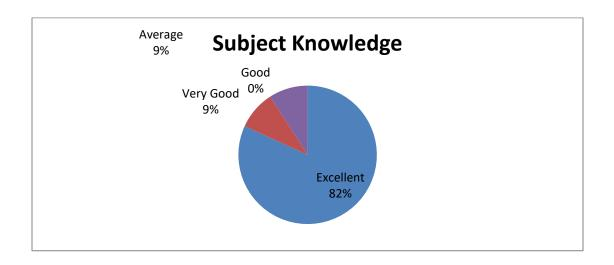


	Excellent	Very Good	Good	Average	Total
Ability to come	4	3	1	3	11
down to					
student level					
Percentage	37	27	9	27	100

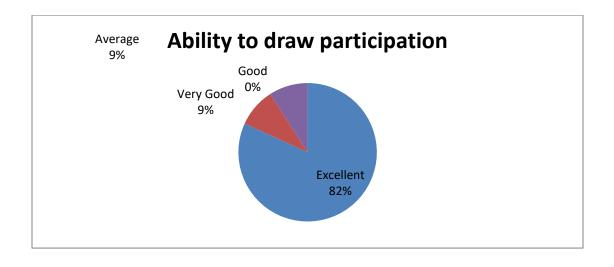


Mock Interview by Executives – Madhumita Mahatme

	Excellent	Very Good	Good	Average	Total
Subject Knowledge	9	1	0	1	11
Percentage	82	9	0	9	100

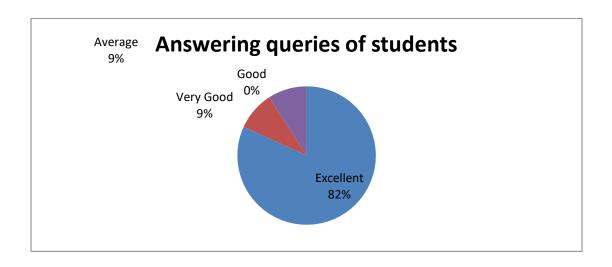


	Excellent	Very Good	Good	Average	Total
Ability to draw	9	1	0	1	11
participation					
Percentage	82	9	0	9	100

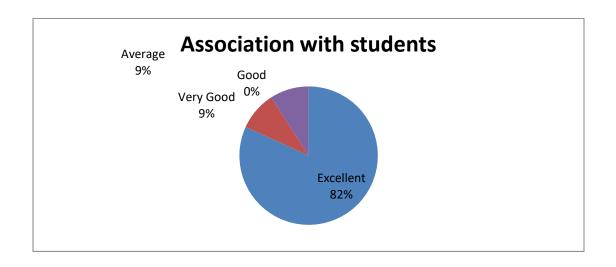


Exceller	t Very Good	Good	Average	Total
----------	-------------	------	---------	-------

Answering	9	1	0	1	11
queries of					
students					
Percentage	82	9	0	9	100

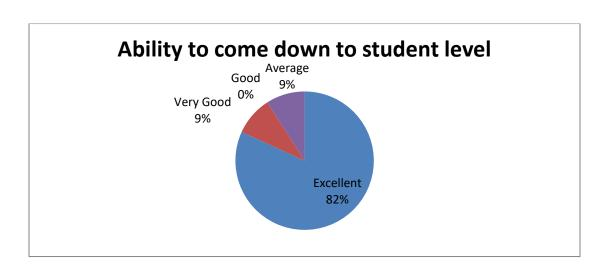


	Excellent	Very Good	Good	Average	Total
Association with	9	1	0	1	11
students					
Percentage	82	9	0	9	100



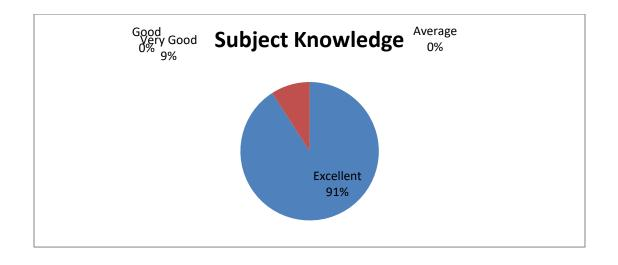
E	Excellent Ver	y Good (Good A	Average 1	otal

Ability to come	9	1	0	1	11
down to					
student level					
Percentage	82	9	0	9	100

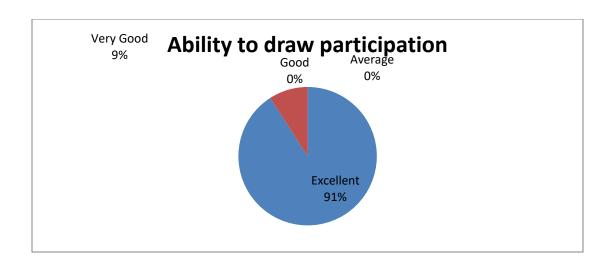


Packaging Management - Sanjay Amonkar

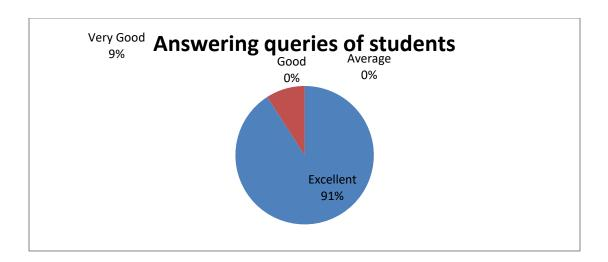
	Excellent	Very Good	Good	Average	Total
Subject	10	1	0	0	11
Knowledge					
Percentage	91	9	0	0	100



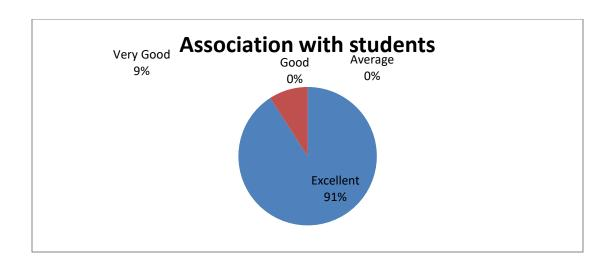
	Excellent	Very Good	Good	Average	Total
Ability to draw	10	1	0	0	11
participation	0.1	0	0	0	400
Percentage	91	9	U	U	100



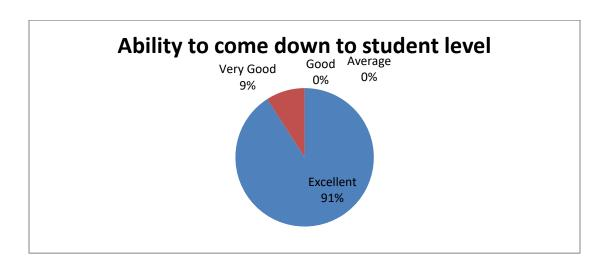
	Excellent	Very Good	Good	Average	Total
Answering	10	1	0	0	11
queries of					
students					
Percentage	91	9	0	0	100



	Excellent	Very Good	Good	Average	Total
Association with	10	1	0	0	11
students					
Percentage	91	9	0	0	100

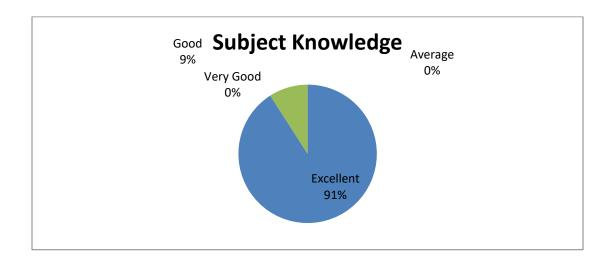


	Excellent	Very Good	Good	Average	Total
Ability to come	10	1	0	0	11
down to					
student level					
Percentage	91	9	0	0	100

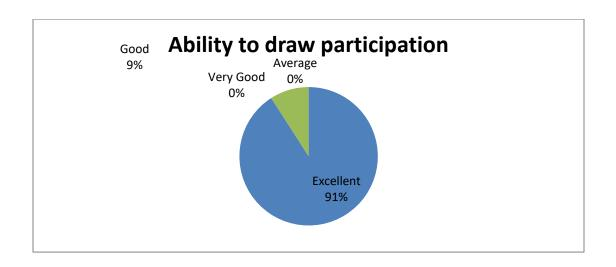


IT Skills 2 – BS Morje

	Excellent	Very Good	Good	Average	Total
Subject	10	0	1	0	11
Knowledge					
Percentage	91	0	9	0	100

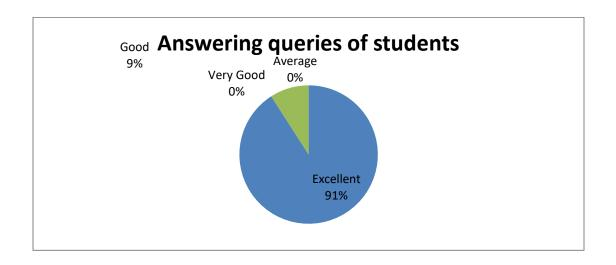


	Excellent	Very Good	Good	Average	Total
Ability to draw participation	10	0	1	0	11
Percentage	91	0	9	0	100

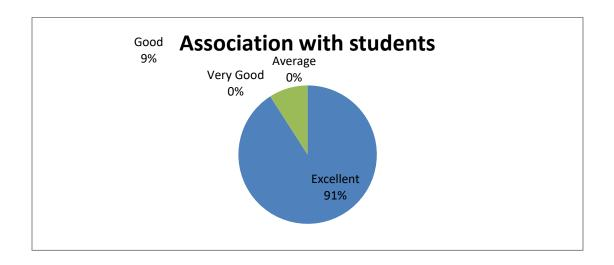


Exceller	t Very Good	Good	Average	Total
----------	-------------	------	---------	-------

Answering	10	0	1	0	11
queries of					
students					
Percentage	91	0	9	0	100

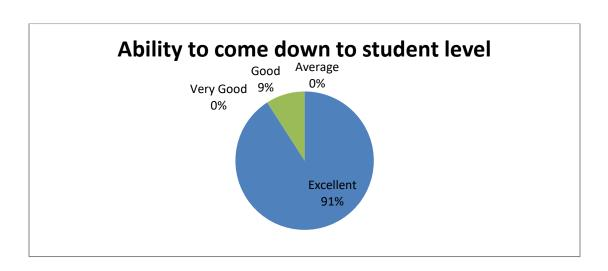


	Excellent	Very Good	Good	Average	Total
Association with	10	0	1	0	11
students					
Percentage	91	0	9	0	100



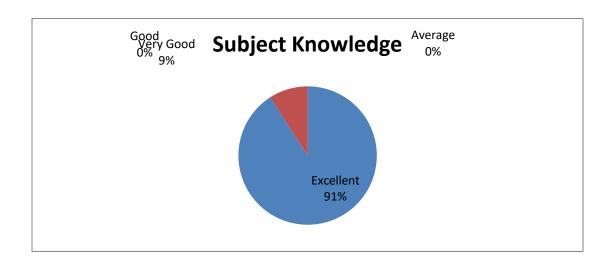
E	Excellent Ver	y Good (Good A	Average 1	otal

Ability to come	10	0	1	0	11
down to					
student level					
Percentage	91	0	9	0	100

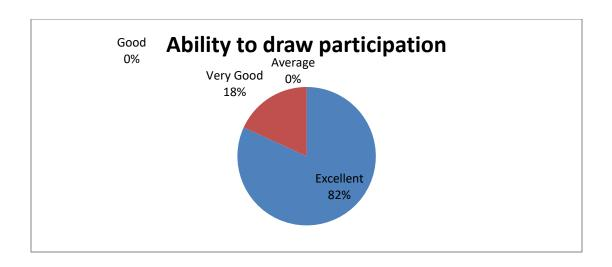


Event Management – Akash Telgu

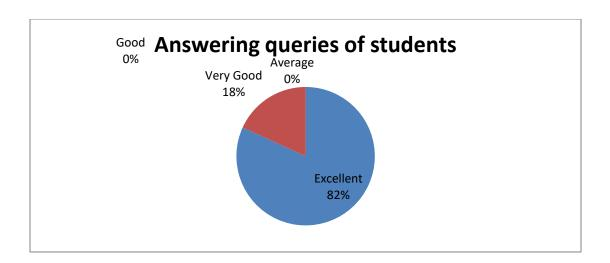
	Excellent	Very Good	Good	Average	Total
Subject	10	1	0	0	11
Knowledge					
Percentage	91	9	0	6	100



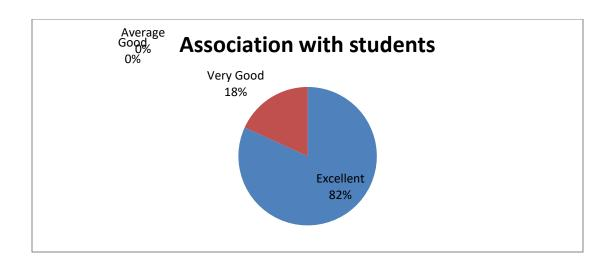
	Excellent	Very Good	Good	Average	Total
Ability to draw	9	2	0	0	11
participation					
Percentage	82	18	0	0	100



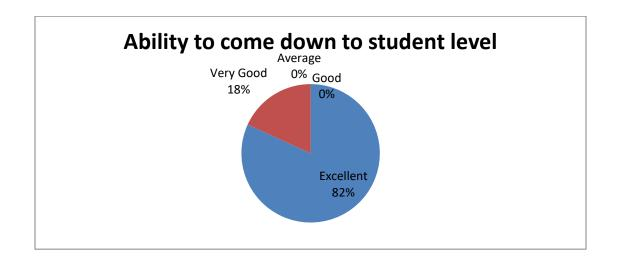
	Excellent	Very Good	Good	Average	Total
Answering	9	2	0	0	11
queries of					
students					
Percentage	82	18	0	0	100



	Excellent	Very Good	Good	Average	Total
Association with	9	2	0	0	11
students					
Percentage	82	18	0	0	100

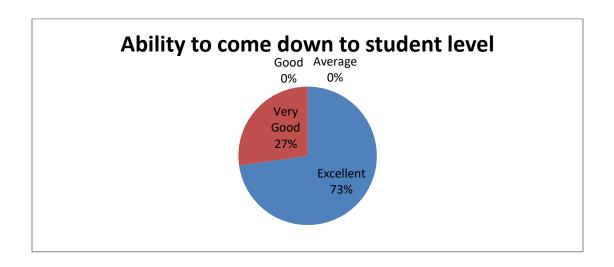


	Excellent	Very Good	Good	Average	Total
Ability to come	9	2	0	0	11
down to					
student level					
Percentage	82	18	0	0	100

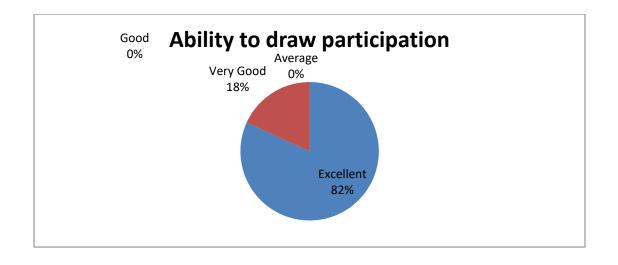


Event Management – Maria Fernandes

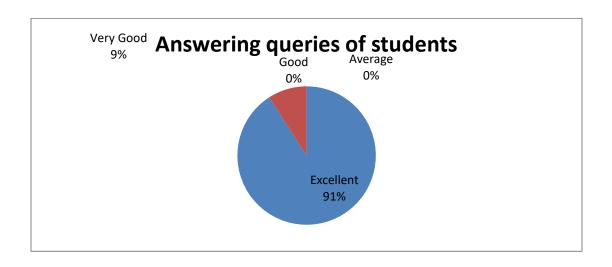
	Excellent	Very Good	Good	Average	Total
Subject Knowledge	8	3	0	0	11
Percentage	73	27	0	0	100



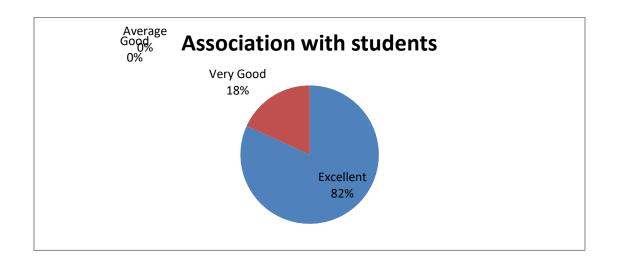
	Excellent	Very Good	Good	Average	Total
Ability to draw	9	2	0	0	11
participation					
Percentage	82	18	0	0	100



Answering	10	1	0	0	11
queries of					
students					
Percentage	91	9	0	0	100

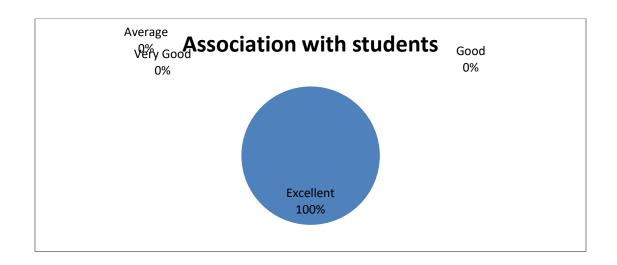


	Excellent	Very Good	Good	Average	Total
Association with	9	2	0	0	11
students					
Percentage	82	18	0	0	100



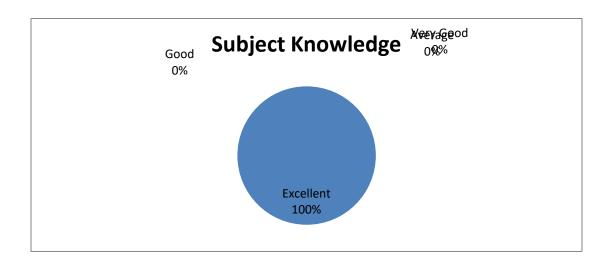
E	Excellent Ver	y Good (Good A	Average 1	otal

Ability to come	11	0	0	0	11
down to					
student level					
Percentage	100	0	0	0	100

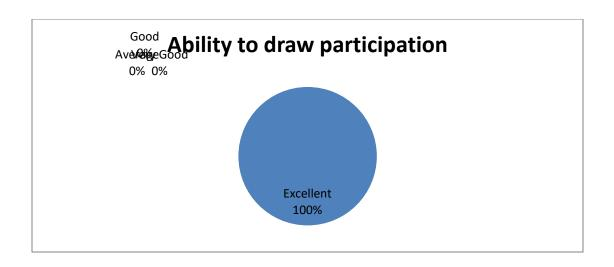


Legal Aspects of Business - Chetna Trehon

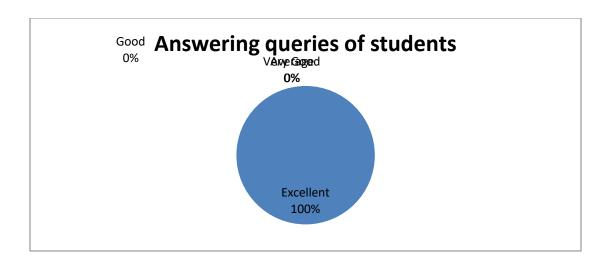
	Excellent	Very Good	Good	Average	Total
Subject	11	0	0	0	11
Knowledge					
Percentage	100	0	0	0	100



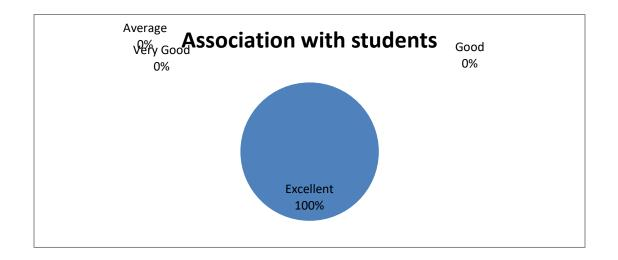
	Excellent	Very Good	Good	Average	Total
Ability to draw participation	11	0	0	0	11
Percentage	100	0	0	0	100



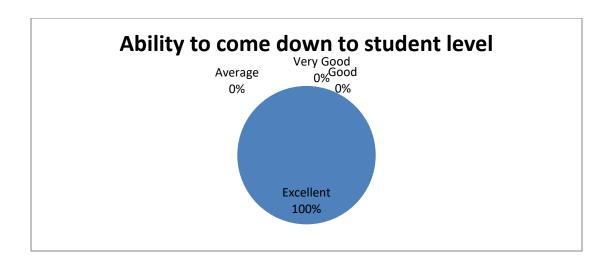
	Excellent	Very Good	Good	Average	Total
Answering	11	0	0	0	11
queries of					
students					
Percentage	100	0	0	0	100



	Excellent	Very Good	Good	Average	Total
Association with	11	0	0	0	11
students					
Percentage	100	0	0	0	100



	Excellent	Very Good	Good	Average	Total
Ability to come	11	0	0	0	11
down to					
student level					
Percentage	100	0	0	0	100





Meenakshi Bawa

Dr. Meenakshi Bawa IQAC Coordinator Meenakshi Bawa

Dr. Meenakshi Bawa Officiating Principal

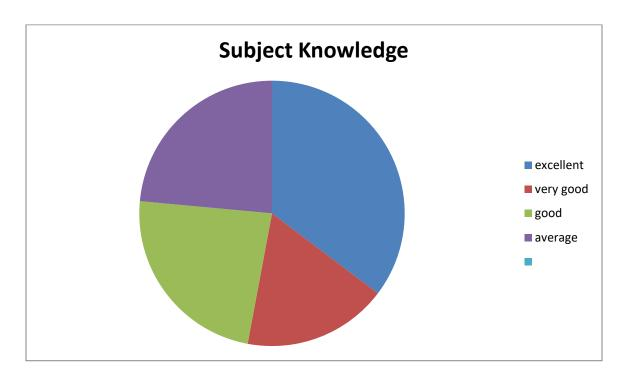
M.E.S. COLLEGE OF ARTS AND COMMERCE, ZUARINAGAR-GOA

<u>Faculty Feedback by students – BBA (Shipping & Logistics) Second Year 2018 batch</u>

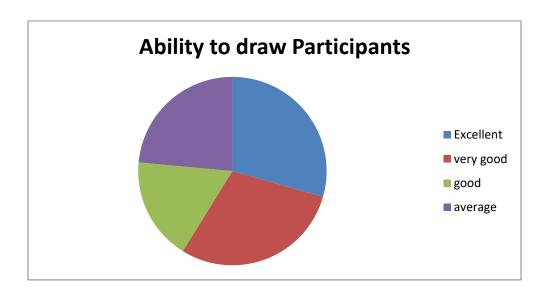
Academic year: 2019-20
Total Participants 17

1. Liner and Multimodal Transport by Motilal Pednekar

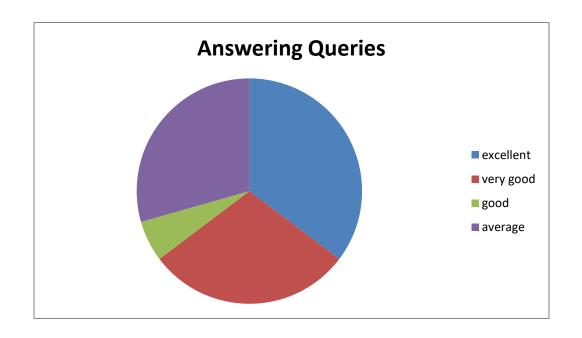
	Excellent	Very Good	Good	Average	Total
Subject	6	3	4	4	17
Knowledge					
Percentage	35.35	17.65	23.5	23.5	100



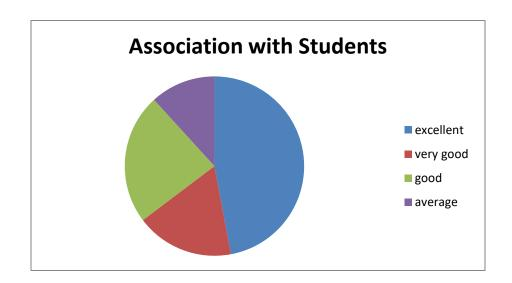
	Excellent	Very Good	Good	Average	Total
Ability to Draw	5	5	3	4	17
Participation					
Percentage	29.425	29.425	17.65	23.5	100



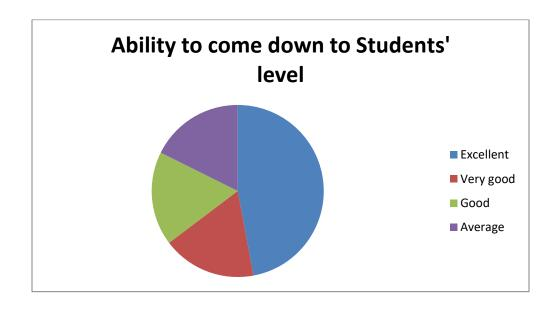
	Excellent	Very Good	Good	Average	Total
Answering Queries	6	5	1	5	17
Percentage	35.35	29.425	5.8	29.425	100



	Excellent	Very Good	Good	Average	Total
Association with	8	3	4	2	17
students					
Percentage	47.09	17.65	23.5	11.76	100

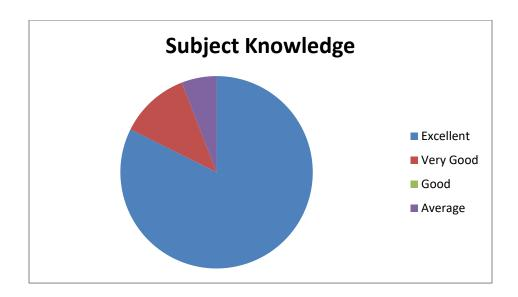


	Excellent	Very Good	Good	Average	Total
Ability to come	8	3	3	3	17
down to					
students' level					
Percentage	47.09	17.65	17.65	17.65	100

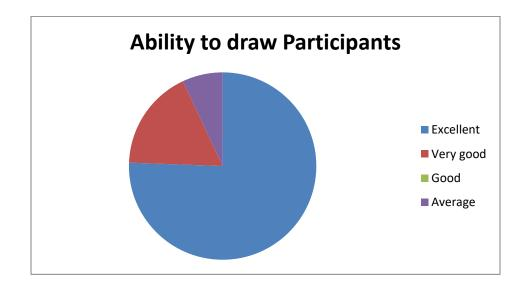


2. Maritime Law by Chetna Trehon

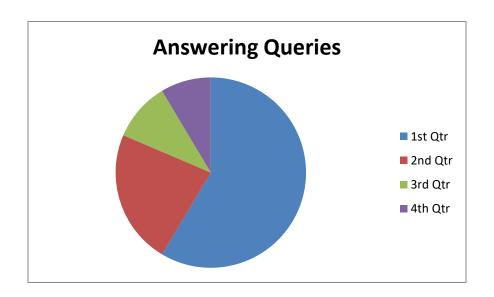
	Excellent	Very Good	Good	Average	Total
Subject	14	2	0	1	17
Knowledge					
Percentage	82.35	11.76	0	5.88	100



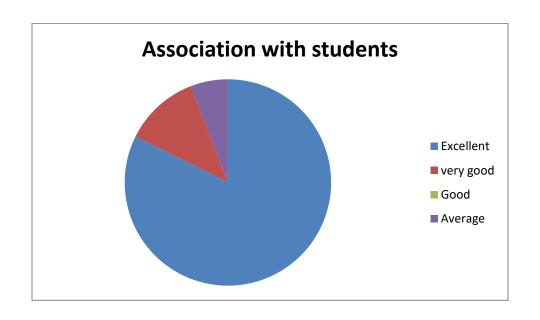
	Excellent	Very Good	Good	Average	Total
Ability to Draw	13	3	0	1	17
Participation					
Percentage	76.47	17.65	0	5.88	100



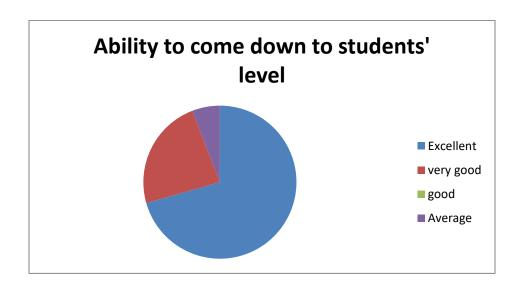
	Excellent	Very Good	Good	Average	Total
Answering	14	2	0	1	17
Queries					
Percentage	82.35	11.76	0	5.88	100



	Excellent	Very Good	Good	Average	Total
Association with	14	2	0	1	17
students					
Percentage	82.35	11.76	0	5.88	100

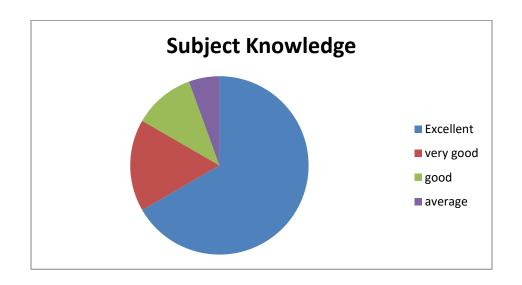


	Excellent	Very Good	Good	Average	Total
Ability to come	12	4	0	1	5
down to					
students' level					
Percentage	70.59	23.5	0	5.88	100

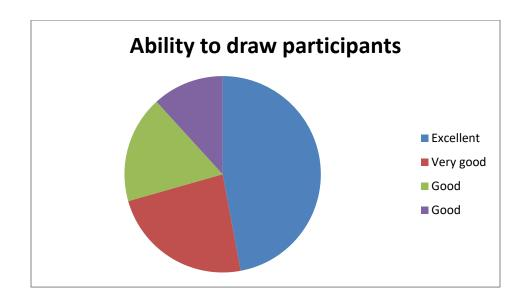


3. Export Import Procedure by Mr. Raghuveer Singh

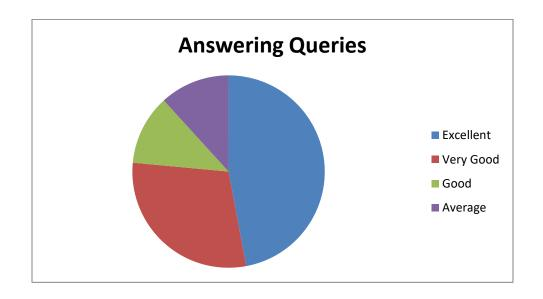
	Excellent	Very Good	Good	Average	Total
Subject Knowledge	12	3	2	1	17
Percentage	70.6	17.65	11.76	5.88	100



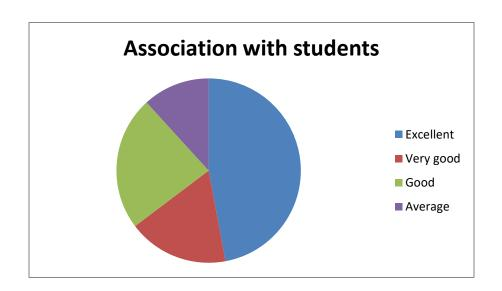
	Excellent	Very Good	Good	Average	Total
Ability to Draw	8	4	3	2	17
Participation					
Percentage	47.09	23.5	17.65	11.76	100



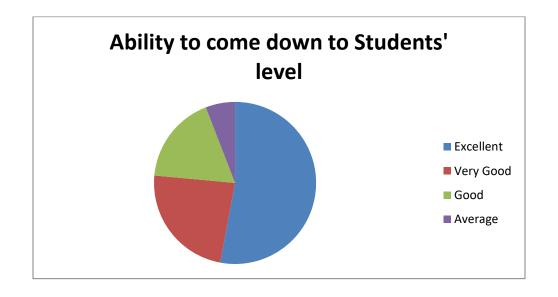
	Excellent	Very Good	Good	Average	Total
Answering	8	5	2	2	17
Queries					
Percentage	47.09	29.425	11.76	11.76	100



	Excellent	Very Good	Good	Average	Total
Association with	8	3	4	2	5
students					
Percentage	47.09	17.65	23.5	11.76	100

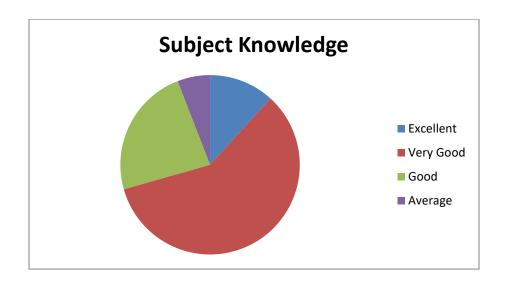


	Excellent	Very Good	Good	Average	Total
Ability to come	9	4	3	1	17
down to					
students' level					
Percentage	52.94	23.5	17.65	5.88	100

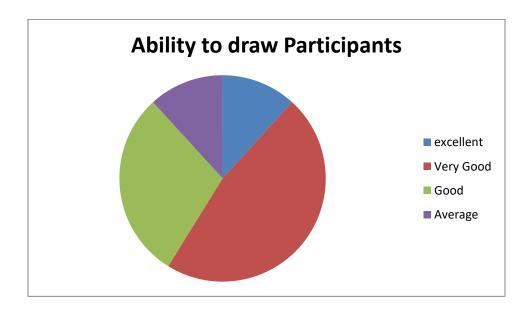


4. Human Resource Management by Dr. Kirti Tyagi

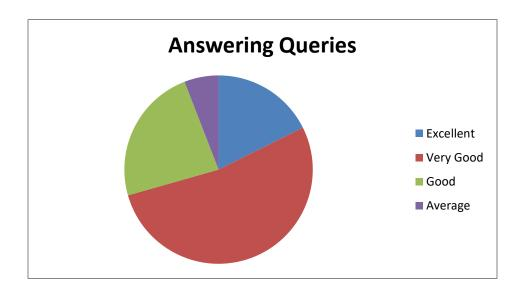
	Excellent	Very Good	Good	Average	Total
Subject	2	10	4	1	17
Knowledge					
Percentage	11.76	58.82	23.5	5.88	100



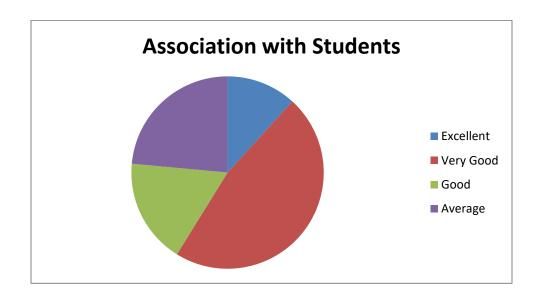
	Excellent	Very Good	Good	Average	Total
Ability to Draw	2	8	5	2	17
Participation					
Percentage	11.76	47.09	29.425	11.76	100



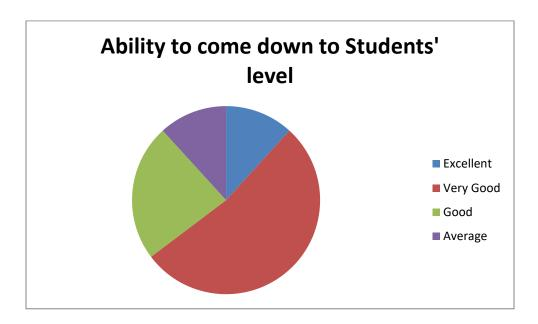
	Excellent	Very Good	Good	Average	Total
Answering	3	9	4	1	17
Queries					
Percentage	17.65	52.94	23.5	5.88	100



	Excellent	Very Good	Good	Average	Total
Association with	2	8	3	4	17
students					
Percentage	11.76	47.09	17.65	23.5	100

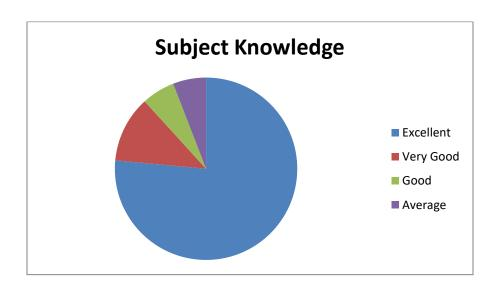


	Excellent	Very Good	Good	Average	Total
Ability to come	2	9	4	2	17
down to					
students' level					
Percentage	11.76	52.94	23.5	11.76	100

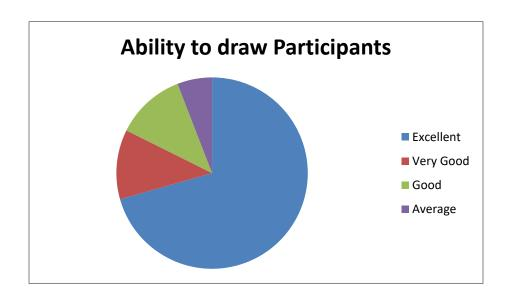


5. Etiquette by Mrs. Shweta Pinto

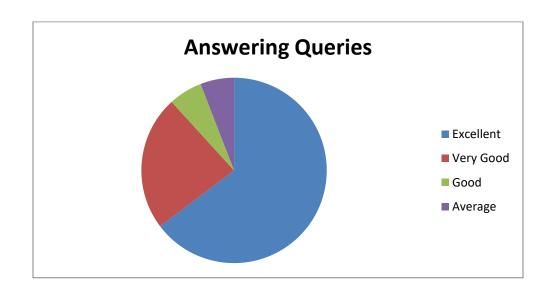
	Excellent	Very Good	Good	Average	Total
Subject	13	2	1	1	17
Knowledge					
Percentage	76.47	11.76	5.88	5.88	100



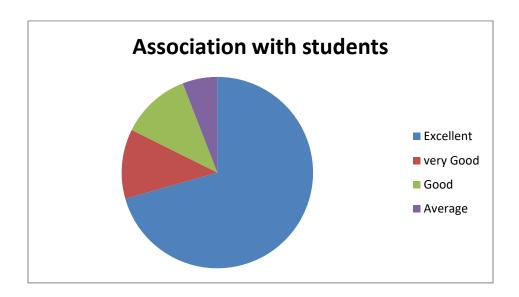
	Excellent	Very Good	Good	Average	Total
Ability to Draw	12	2	2	1	17
Participation					
Percentage	70.58	11.76	11.76	5.88	100



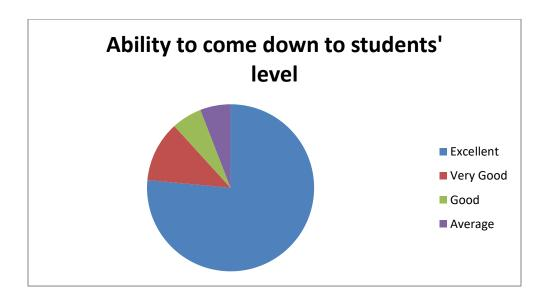
	Excellent	Very Good	Good	Average	Total
Answering	11	4	1	1	17
Queries					
Percentage	64.70	23.5	5.88	5.88	100



	Excellent	Very Good	Good	Average	Total
Association with	12	2	2	1	17
students					
Percentage	70.58	11.76	11.76	5.88	100

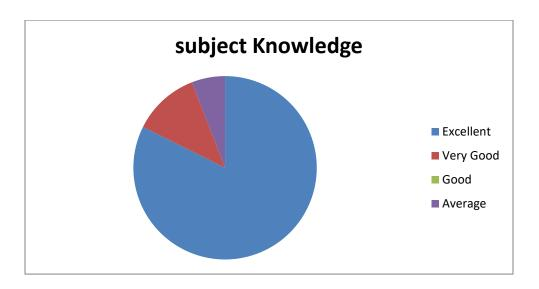


	Excellent	Very Good	Good	Average	Total
Ability to come	13	2	1	1	17
down to					
students' level					
Percentage	76.47	11.76	5.88	5.88	100

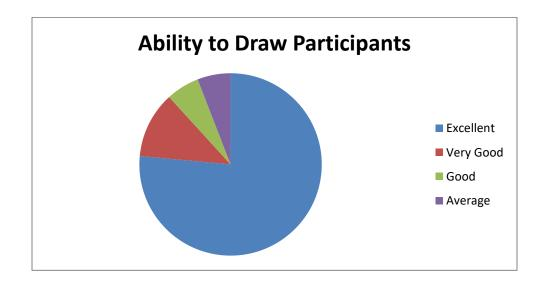


6. Basics of Professional Photography by Mr. Sanket Shetye

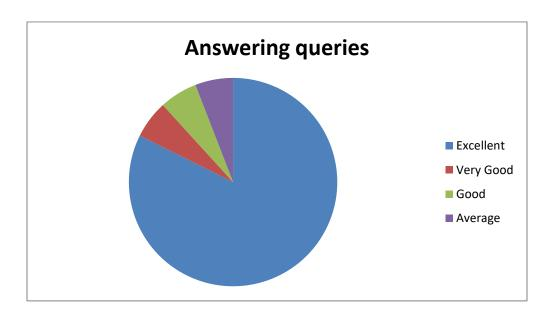
	Excellent	Very Good	Good	Average	Total
Subject	14	2	0	1	17
Knowledge					
Percentage	82.35	11.76	0	5.88	100



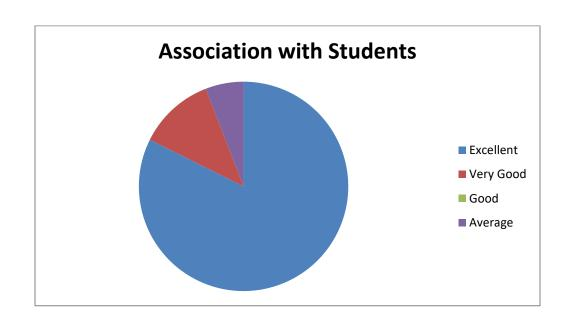
	Excellent	Very Good	Good	Average	Total
Ability to Draw	13	2	1	1	17
Participation					
Percentage	76.47	11.76	5.88	5.88	100



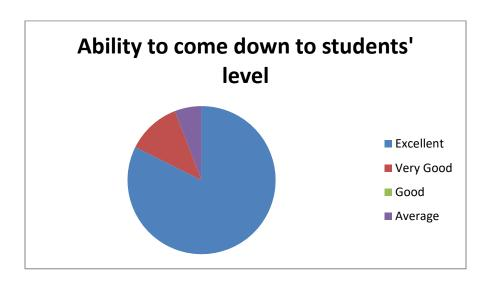
	Excellent	Very Good	Good	Average	Total
Answering	14	1	1	1	17
Queries					
Percentage	82.35	5.88	5.88	5.88	100



	Excellent	Very Good	Good	Average	Total
Association with	14	2	0	1	17
students					
Percentage	82.35	11.76	0	5.88	100




	Excellent	Very Good	Good	Average	Total
Ability to come	14	2	0	1	17
down to					
students' level					
Percentage	82.35	11.76	0	5.88	100

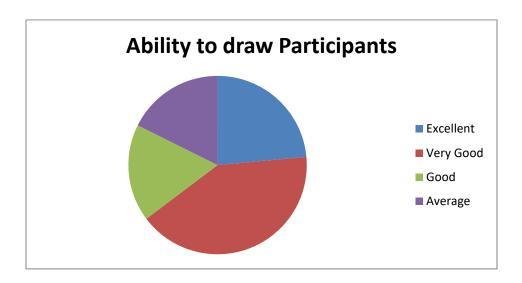


7. Economics of Shipping by Mrs. Zina Varugis

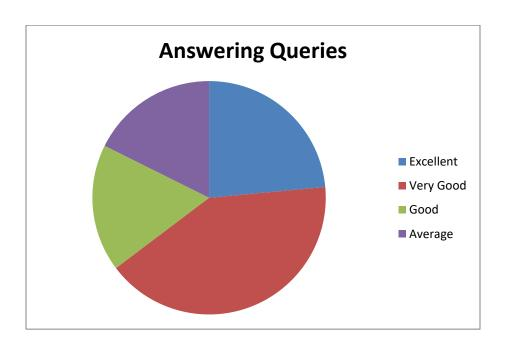
	Excellent	Very Good	Good	Average	Total
Subject	5	6	2	4	17
Knowledge					
Percentage	29.425	35.35	11.76	23.5	100



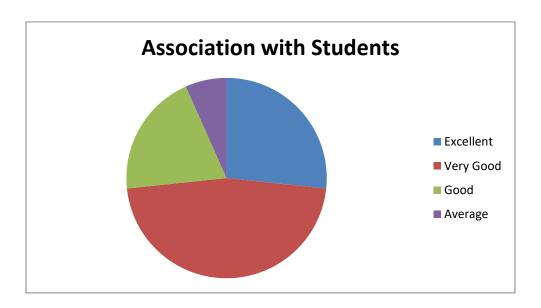
	Excellent	Very Good	Good	Average	Total
Ability to Draw	4	7	3	3	17
Participation					
Percentage	23.5	41.17	17.65	17.65	100



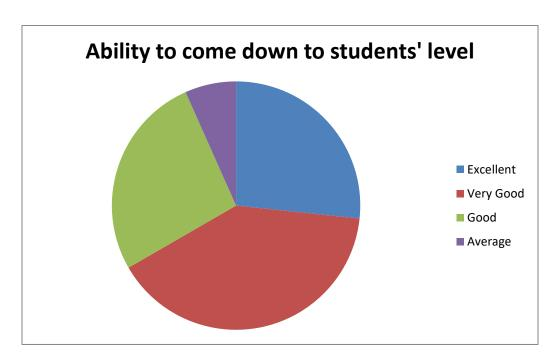
	Excellent	Very Good	Good	Average	Total
Answering	4	7	3	3	17
Queries					
Percentage	23.5	41.17	17.65	17.65	100



	Excellent	Very Good	Good	Average	Total
Association with	4	7	3	3	17
students					
Percentage	23.5	41.17	17.65	17.65	100

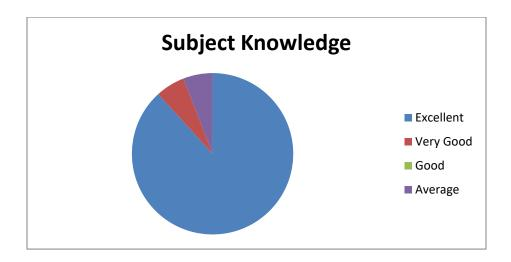


	Excellent	Very Good	Good	Average	Total
Ability to come	4	6	4	3	17
down to					
students' level					
Percentage	23.5	35.35	23.5	17.65	100

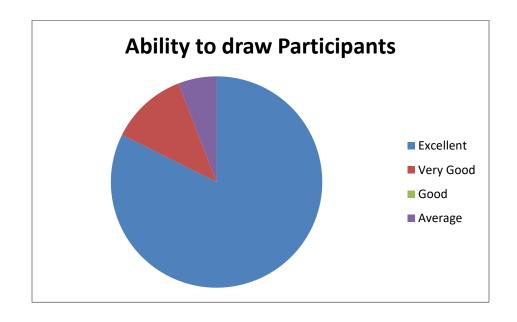


8. Logistics Management 2, by Mrs. Chetna Trehon

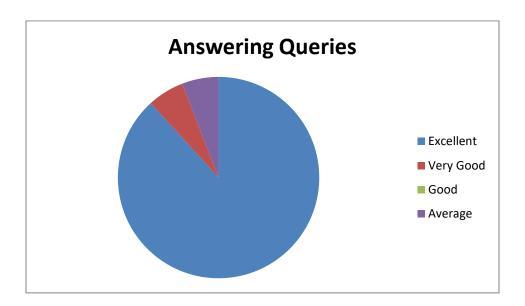
	Excellent	Very Good	Good	Average	Total
Subject	15	1	0	1	17
Knowledge					
Percentage	88.23	5.88	0	5.88	100



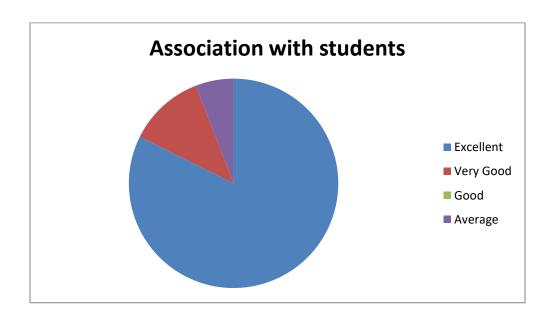
	Excellent	Very Good	Good	Average	Total
Ability to Draw	14	2	0	1	17
Participation					
Percentage	82.35	11.76	0	5.88	100



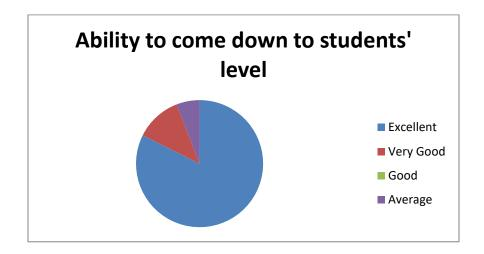
	Excellent	Very Good	Good	Average	Total
Answering	15	1	0	1	17
Queries					
Percentage	88.23	5.88	0	5.88	100



	Excellent	Very Good	Good	Average	Total
Association with	14	2	0	1	17
students					
Percentage	82.35	11.76	0	5.88	100

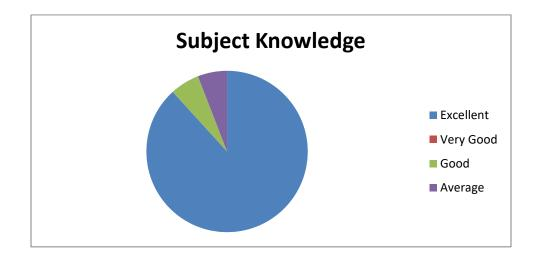


	Excellent	Very Good	Good	Average	Total
Ability to come	14	2	0	1	17
down to					
students' level					
Percentage	82.35	11.76	0	5.88	100

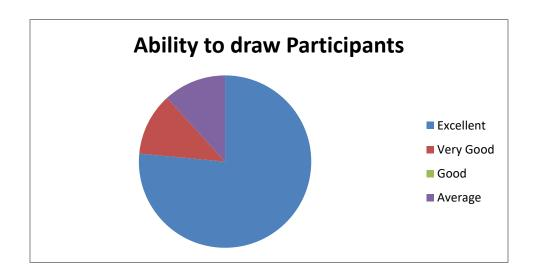


9. Chartering by Mrs. Chetna Trehon

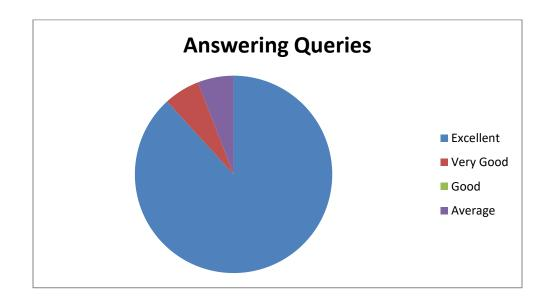
	Excellent	Very Good	Good	Average	Total
Subject	15	1	0	1	17
Knowledge					
Percentage	88.23	5.88	0	5.88	100



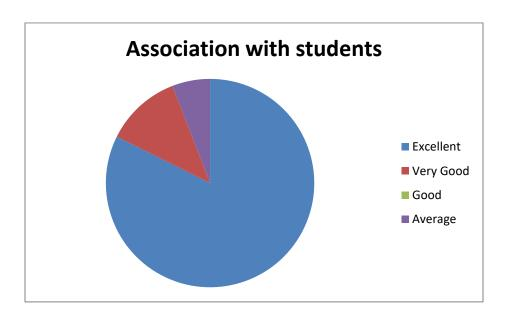
	Excellent	Very Good	Good	Average	Total
Ability to Draw	13	2	0	2	17
Participants					
Percentage	76.47	11.76	0	11.76	100



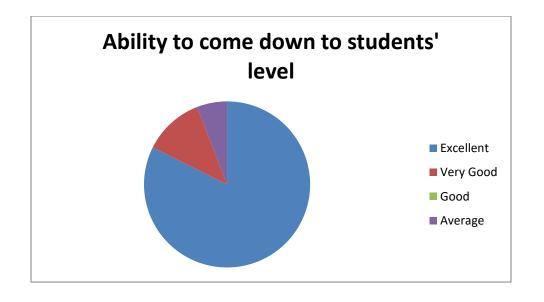
	Excellent	Very Good	Good	Average	Total
Answering Queries	15	1	0	1	17
Percentage	88.23	5.88	0	5.88	100



	Excellent	Very Good	Good	Average	Total
Association with	14	2	0	1	17
students					
Percentage	82.35	11.76	0	5.88	100

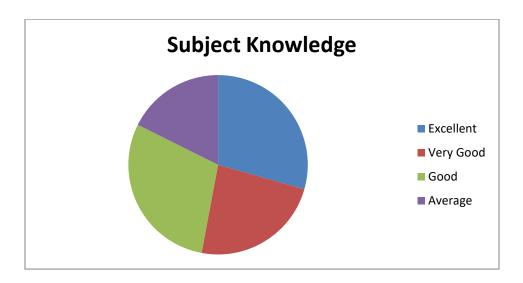


	Excellent	Very Good	Good	Average	Total
Ability to come down to students' level	14	2	0	1	17
Percentage	82.35	11.76	0	5.88	100

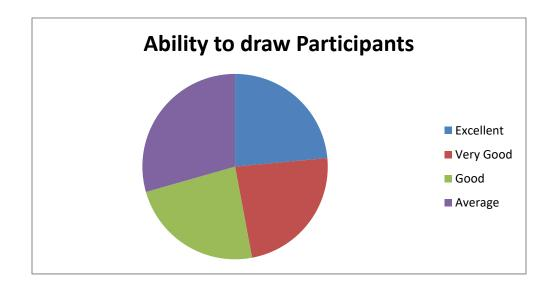


10. Negotiation Skills by Aparajita Menon

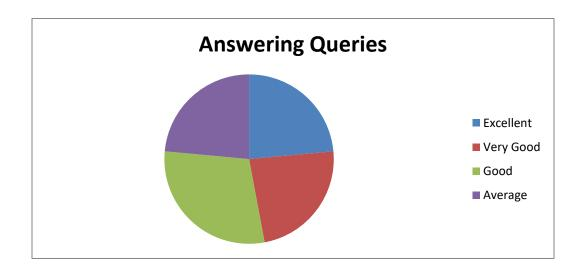
	Excellent	Very Good	Good	Average	Total
Subject	5	4	5	3	17
Knowledge					
Percentage	29.425	23.5	29.425	17.65	100



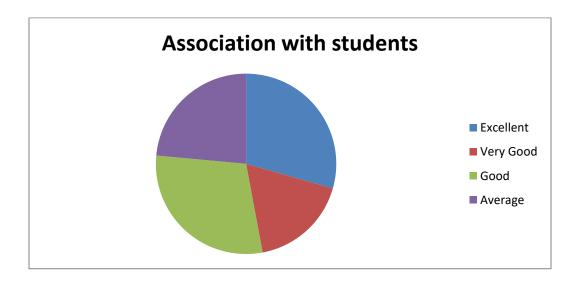
	Excellent	Very Good	Good	Average	Total
Ability to Draw	4	4	4	5	17
Participation					
Percentage	23.5	23.5	23.5	29.425	100



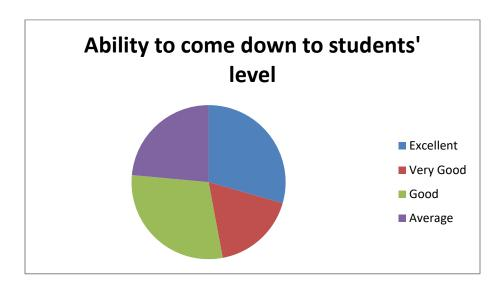
	Excellent	Very Good	Good	Average	Total
Answering	4	4	5	4	17
Queries					
Percentage	23.5	23.5	29.425	23.5	100



	Excellent	Very Good	Good	Average	Total
Association with	5	3	5	4	17
students					
Percentage	29.425	17.65	29.425	23.5	100

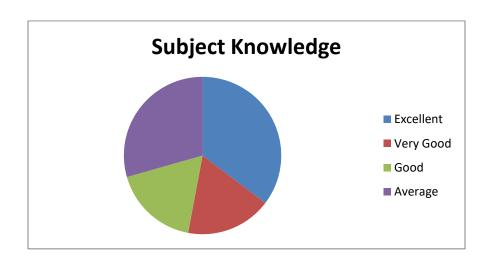


	Excellent	Very Good	Good	Average	Total
Ability to come	5	3	5	4	17
down to					
students' level					
Percentage	29.425	17.65	29.425	23.5	100

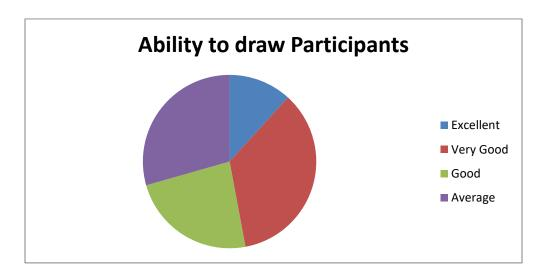


11. Warehouse Management by Mr. Amrish Ghode

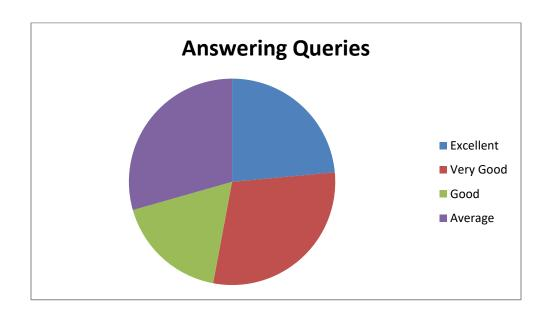
	Excellent	Very Good	Good	Average	Total
Subject	6	3	3	5	17
Knowledge					
Percentage	35.35	17.65	17.65	29.425	100



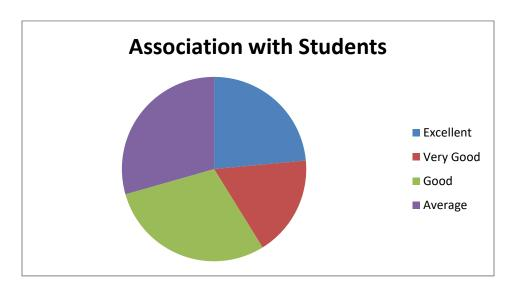
	Excellent	Very Good	Good	Average	Total
Ability to Draw	2	6	4	5	17
Participation					
Percentage	11.76	35.35	23.5	29.425	100



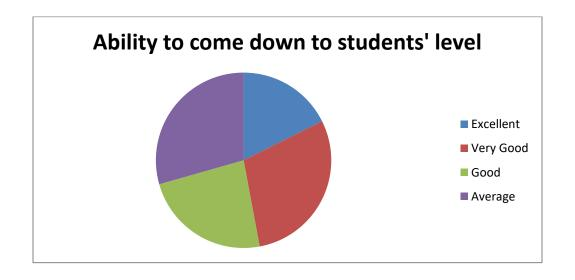
	Excellent	Very Good	Good	Average	Total
Answering Queries	4	5	3	5	17
Percentage	23.5	29.425	17.65	29.425	100



	Excellent	Very Good	Good	Average	Total
Association with	4	3	5	5	17
students					
Percentage	23.5	17.65	29.425	29.425	100

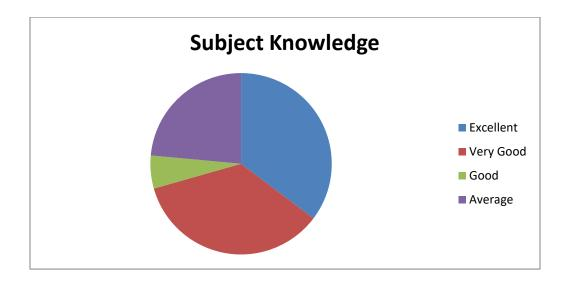


	Excellent	Very Good	Good	Average	Total
Ability to come	3	5	4	5	17
down to					
students' level					
Percentage	17.65	29.425	23.5	29.425	100

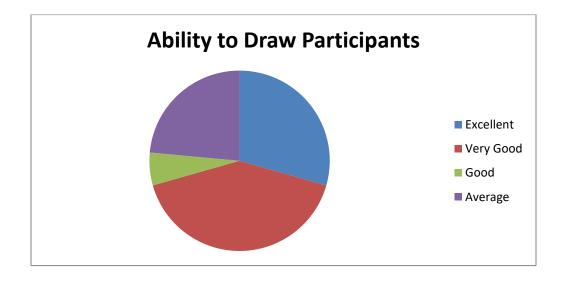


12. Port Management by Mr. Motilal Pednekar

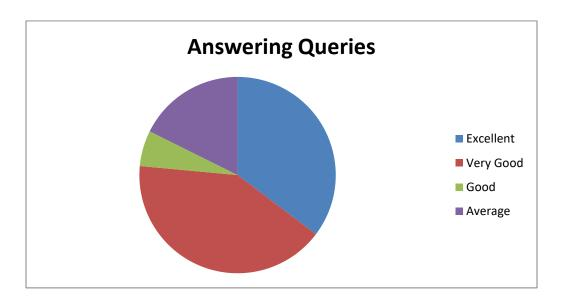
	Excellent	Very Good	Good	Average	Total
Subject	6	6	1	4	17
Knowledge					
Percentage	35.35	35.35	5.88	23.5	100



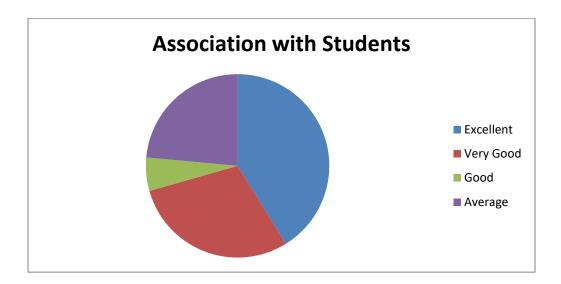
	Excellent	Very Good	Good	Average	Total
Ability to Draw Participants	5	7	1	4	17
Percentage	29.425	41.17	5.88	23.5	100



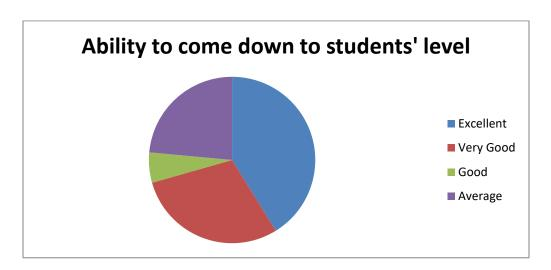
	Excellent	Very Good	Good	Average	Total
Answering	6	7	1	3	17
Queries					
Percentage	35.35	41.17	5.88	17.65	100



	Excellent	Very Good	Good	Average	Total
Association with	7	5	1	4	17
students					
Percentage	41.17	29.425	5.88	23.5	100

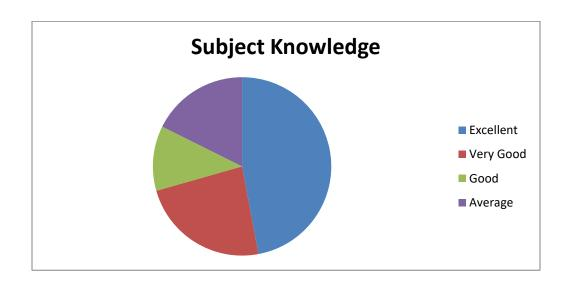


	Excellent	Very Good	Good	Average	Total
Ability to come	7	5	1	4	17
down to					
students' level					
Percentage	41.17	29.425	5.88	23.5	100

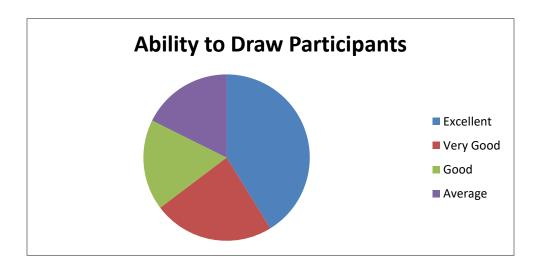


13. Music Appreciation by Mrs. Madhumita Mahatme

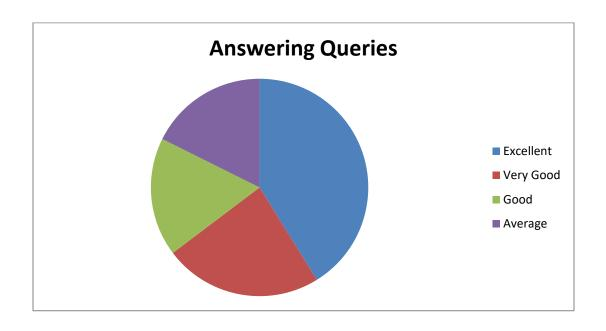
	Excellent	Very Good	Good	Average	Total
Subject	8	4	2	3	17
Knowledge					
Percentage	47.09	23.5	11.76	17.65	100



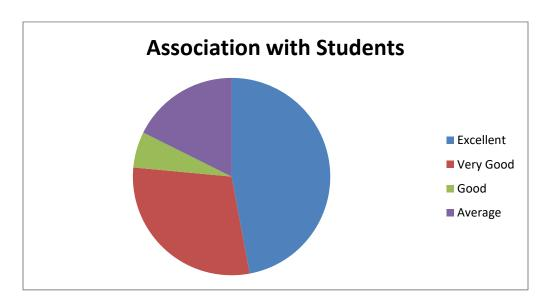
	Excellent	Very Good	Good	Average	Total
Ability to Draw	7	4	3	3	17
Participation					
Percentage	41.17	23.5	17.65	17.65	100



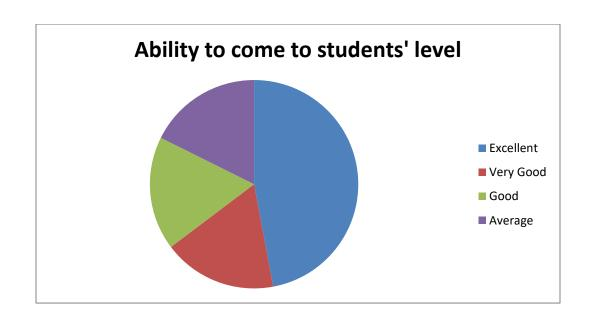
	Excellent	Very Good	Good	Average	Total
Answering	7	4	3	3	17
Queries					
Percentage	41.17	23.5	17.65	17.65	100



	Excellent	Very Good	Good	Average	Total
Association with	8	5	1	3	17
students					
Percentage	47.09	29.425	5.88	17.65	100

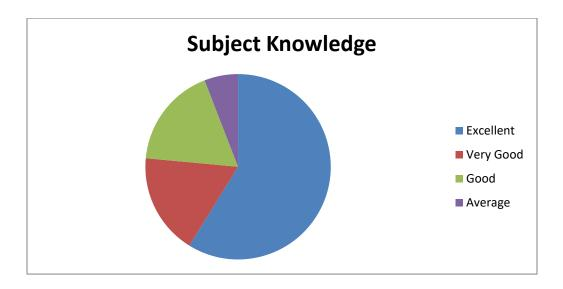


	Excellent	Very Good	Good	Average	Total
Ability to come	8	3	3	3	17
down to					
students' level					
Percentage	47.09	17.65	17.65	17.65	100

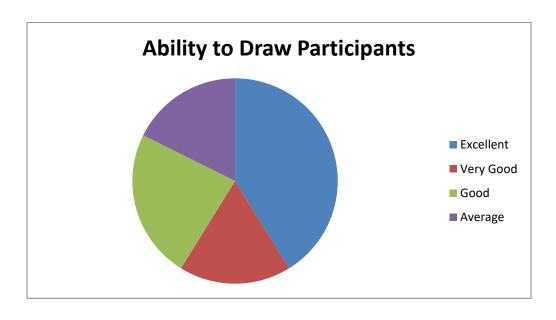


14. Supply Chain Management by Mr. Raghuveer Singh

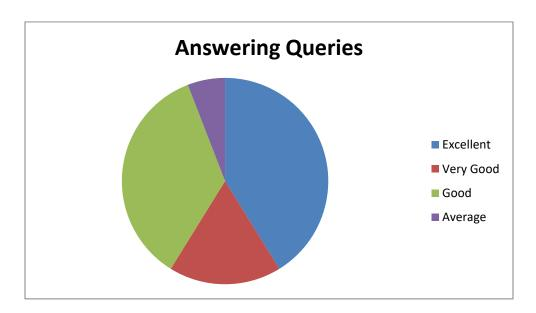
	Excellent	Very Good	Good	Average	Total
Subject	10	3	3	1	17
Knowledge					
Percentage	58.82	17.65	17.65	5.88	100



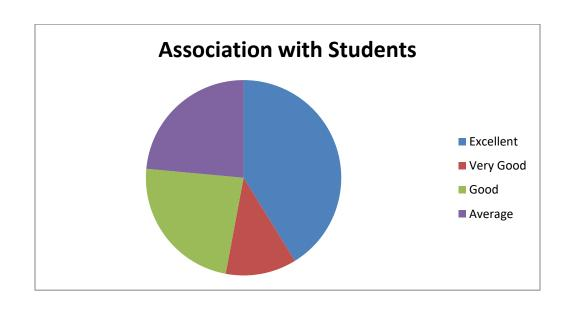
	Excellent	Very Good	Good	Average	Total
Ability to Draw	7	3	4	3	17
Participation					
Percentage	41.17	17.65	23.5	17.65	100



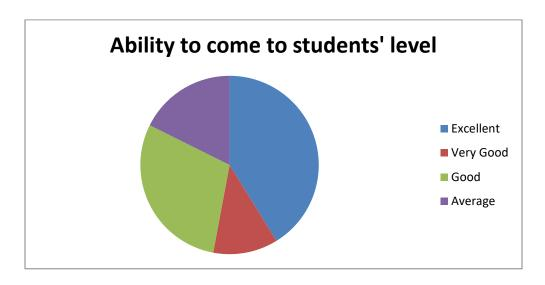
	Excellent	Very Good	Good	Average	Total
Answering	7	3	6	1	17
Queries					
Percentage	41.17	17.65	35.35	5.88	100



	Excellent	Very Good	Good	Average	Total
Association with	7	2	4	4	17
students					
Percentage	41.17	11.76	23.5	23.5	100

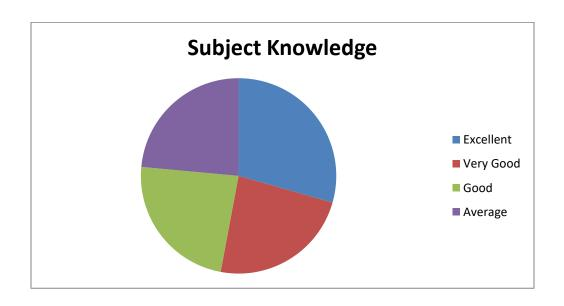


	Excellent	Very Good	Good	Average	Total
Ability to come	7	2	5	3	17
down to					
students' level					
Percentage	41.17	11.76	29.425	17.65	100

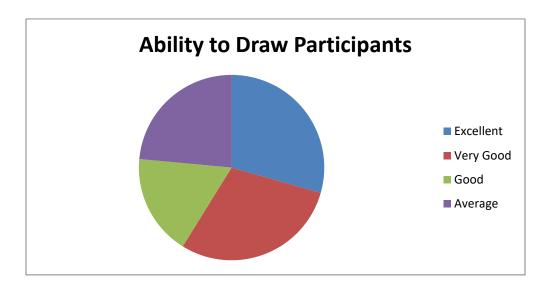


15. Economics of Sea Transport by Mrs. Zina Varugis

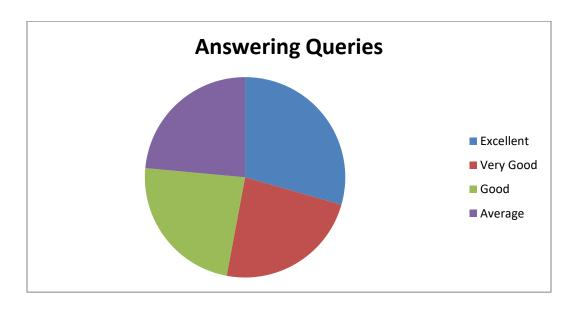
	Excellent	Very Good	Good	Average	Total
Subject	5	4	4	4	17
Knowledge					
Percentage	29.425	23.65	23.65	23.65	100



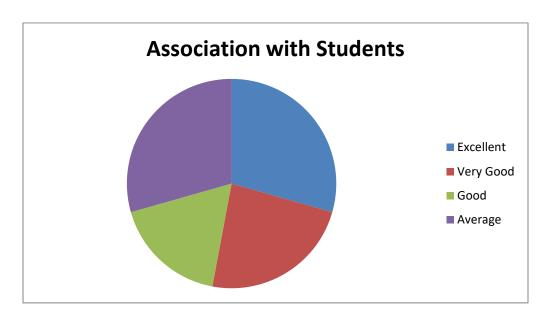
	Excellent	Very Good	Good	Average	Total
Ability to Draw	5	5	3	4	17
Participation					
Percentage	29.425	29.425	17.65	23.65	100



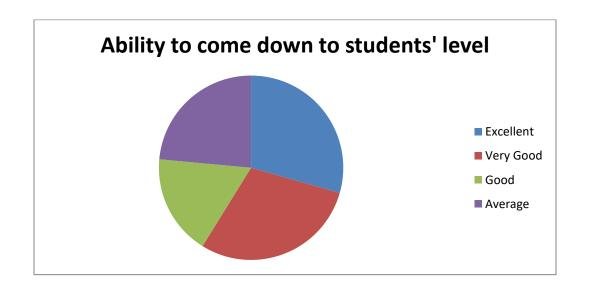
	Excellent	Very Good	Good	Average	Total
Answering	5	4	4	4	17
Queries					
Percentage	35.35	23.5	23.5	23.5	100



	Excellent	Very Good	Good	Average	Total
Association with	5	4	3	5	17
students					
Percentage	29.425	23.5	17.65	29.425	100

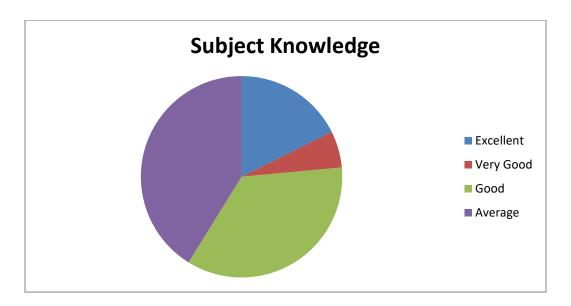


	Excellent	Very Good	Good	Average	Total
Ability to come	5	5	3	4	17
down to					
students' level					
Percentage	29.425	29.425	17.65	23.5	100

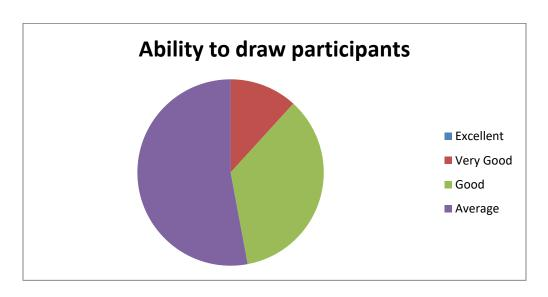


16. Business Research Management by Dr. Kirti Tyagi

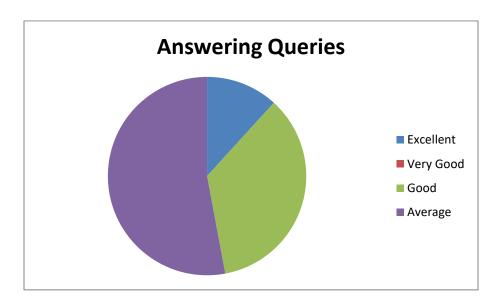
	Excellent	Very Good	Good	Average	Total
Subject	3	1	6	7	17
Knowledge					
Percentage	17.65	5.88	35.35	41.17	100



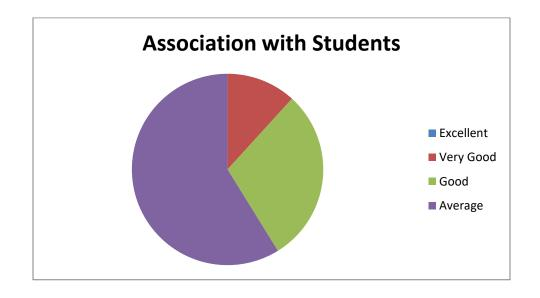
	Excellent	Very Good	Good	Average	Total
Ability to Draw	0	2	6	9	17
Participation					
Percentage	0	11.76	35.35	52.94	100



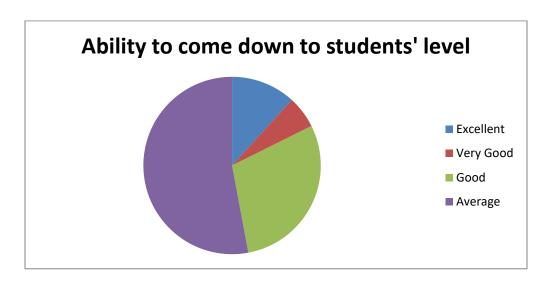
	Excellent	Very Good	Good	Average	Total
Answering	2	0	6	9	17
Queries					
Percentage	11.76	0	35.35	52.94	100



	Excellent	Very Good	Good	Average	Total
Association with	0	2	5	10	17
students					
Percentage	0	11.76	29.425	58.82	100

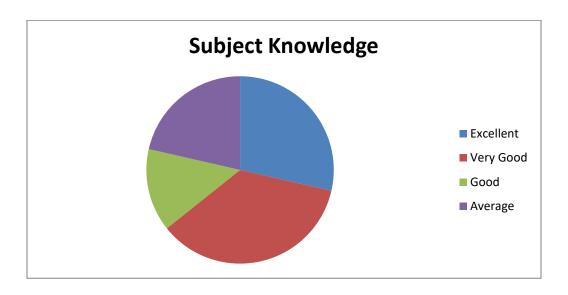


	Excellent	Very Good	Good	Average	Total
Ability to come	2	1	5	9	17
down to					
students' level					
Percentage	11.76	5.88	29.425	52.94	100

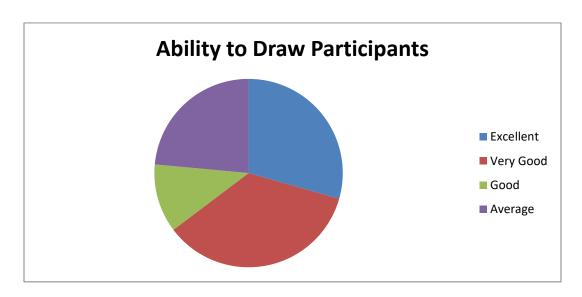


17. Interview Facing Skills by Mrs. Madhumita Mahatme

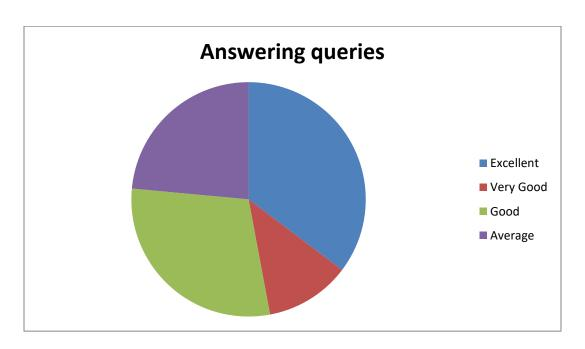
	Excellent	Very Good	Good	Average	Total
Subject	7	5	2	3	17
Knowledge					
Percentage	41.17	29.425	11.76	17.65	100



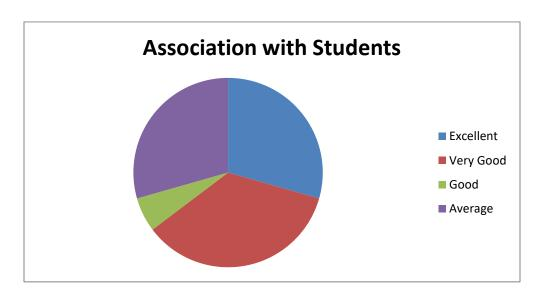
	Excellent	Very Good	Good	Average	Total
Ability to Draw	5	6	2	4	5
Participation					
Percentage	29.425	35.35	11.76	23.5	100



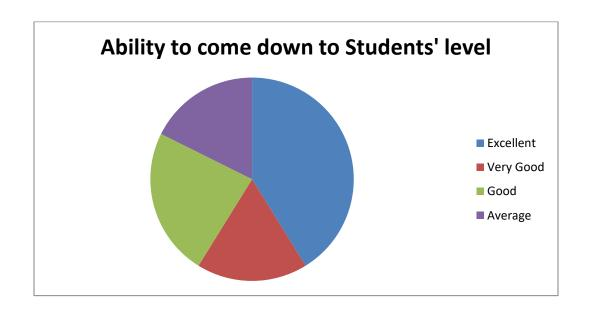
	Excellent	Very Good	Good	Average	Total
Answering	6	2	5	4	17
Queries					
Percentage	35.35	11.76	29.425	23.5	100



	Excellent	Very Good	Good	Average	Total
Association with	5	6	1	5	17
students					
Percentage	29.425	35.35	5.88	29.425	100

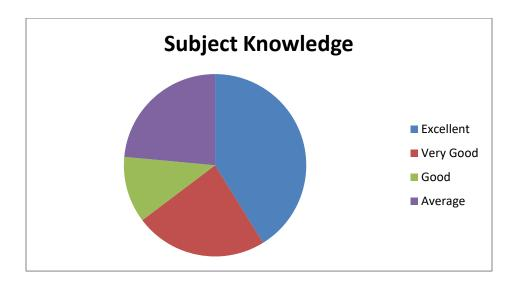


	Excellent	Very Good	Good	Average	Total
Ability to come	7	3	4	3	5
down to					
students' level					
Percentage	41.17	17.65	23.5	17.65	100

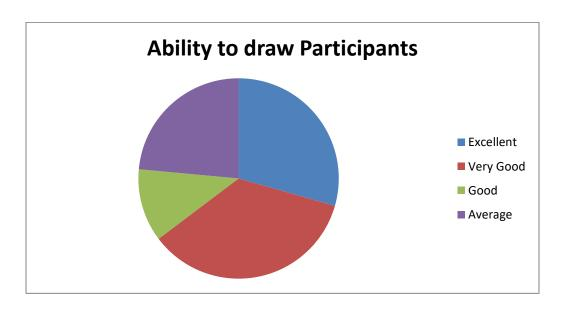


18. Inventory Management by Mr. Amrish Ghode

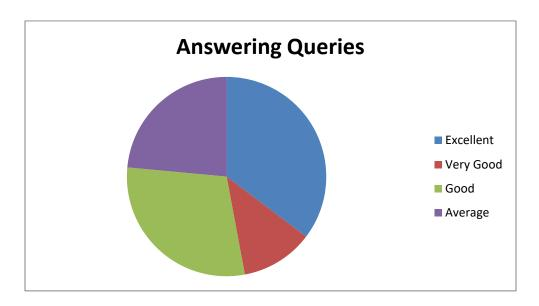
	Excellent	Very Good	Good	Average	Total
Subject	7	4	2	4	17
Knowledge					
Percentage	41.17	23.5	11.76	23.5	100



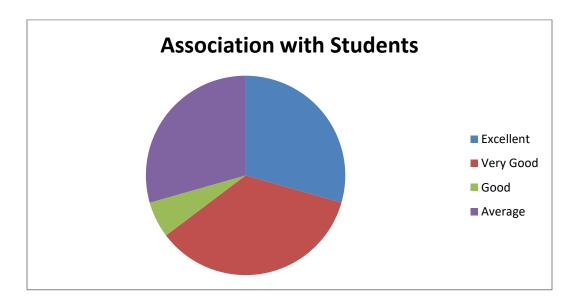
	Excellent	Very Good	Good	Average	Total
Ability to Draw	4	5	4	4	17
Participation					
Percentage	23.5	29.425	23.5	23.5	100



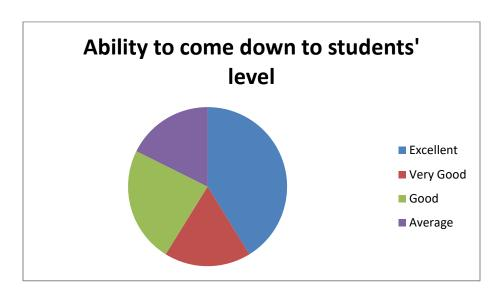
	Excellent	Very Good	Good	Average	Total
Answering	5	4	4	4	17
Queries					
Percentage	29.425	23.5	23.5	23.5	100



	Excellent	Very Good	Good	Average	Total
Association with	4	6	3	4	17
students					
Percentage	23.5	35.35	17.65	23.5	100

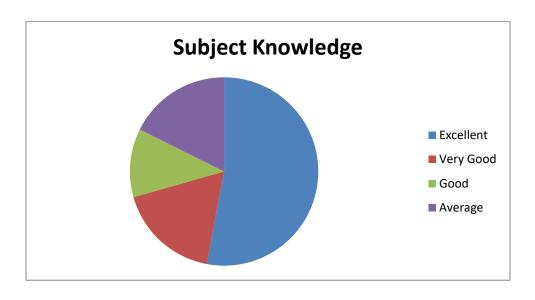


	Excellent	Very Good	Good	Average	Total
Ability to come	4	5	4	4	17
down to					
students' level					
Percentage	23.5	29.425	23.5	23.5	100

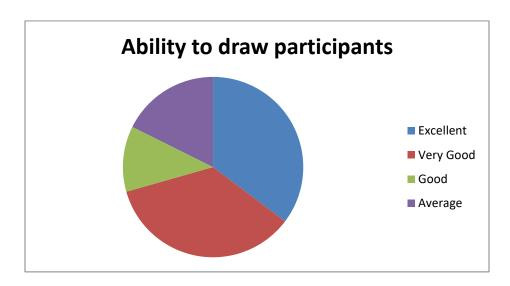


19. Management of Dangerous Goods by Mr. Motilal Pednekar

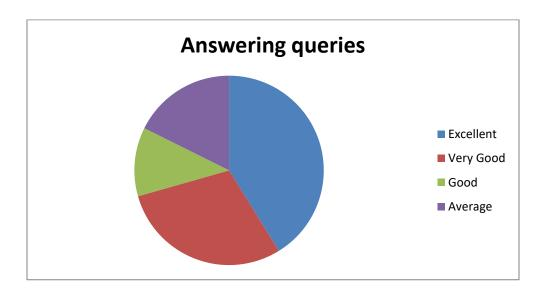
	Excellent	Very Good	Good	Average	Total
Subject	9	3	2	3	17
Knowledge					
Percentage	52.94	17.64	11.76	17.64	100



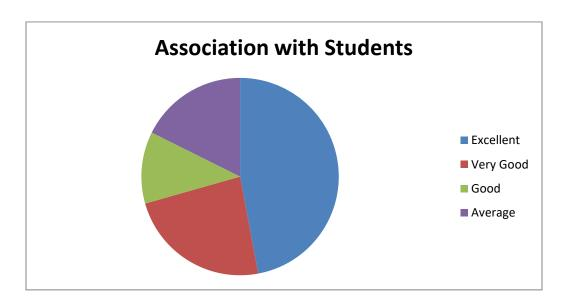
	Excellent	Very Good	Good	Average	Total
Ability to Draw	6	6	2	3	17
Participation					
Percentage	35.35	35.35	11.76	17.65	100



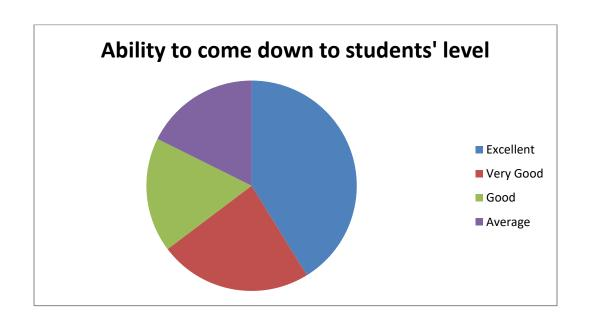
	Excellent	Very Good	Good	Average	Total
Answering	7	5	2	3	17
Queries					
Percentage	41.17	29.425	11.76	17.65	100



	Excellent	Very Good	Good	Average	Total
Association with	8	4	2	3	17
students					
Percentage	47.09	23.5	29.425	17.65	100

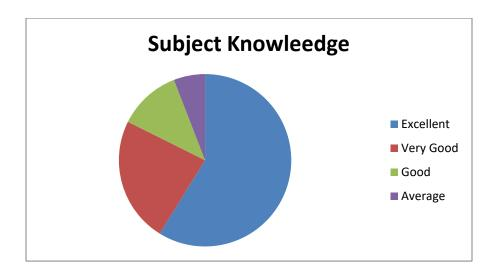


	Excellent	Very Good	Good	Average	Total
Ability to come	7	4	3	3	17
down to					
students' level					
Percentage	41.17	23.5	17.65	17.65	100

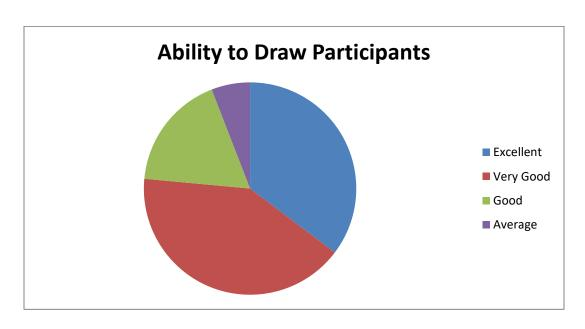


20. International Relations by Mr. Lele

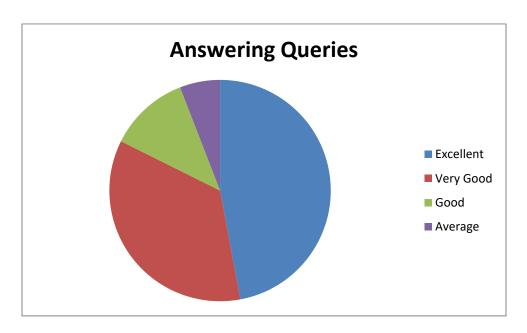
	Excellent	Very Good	Good	Average	Total
Subject	10	4	2	1	17
Knowledge					
Percentage	58.82	23.5	11.76	5.88	100



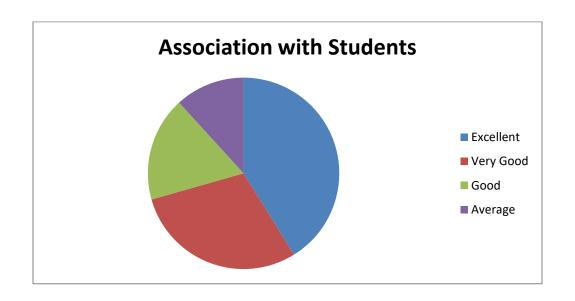
	Excellent	Very Good	Good	Average	Total
Ability to Draw	6	7	3	1	17
Participation					
Percentage	35.35	41.17	17.65	5.88	100



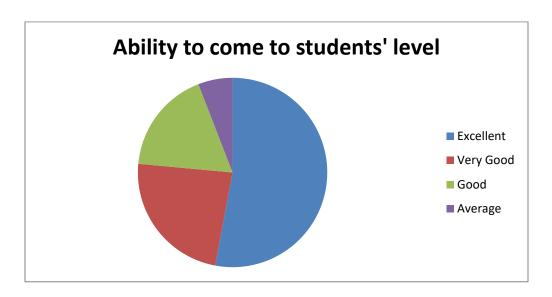
	Excellent	Very Good	Good	Average	Total
Answering	8	6	2	1	17
Queries					
Percentage	47.09	35.35	11.76	5.88	100



	Excellent	Very Good	Good	Average	Total
Association with	7	5	3	2	17
students					
Percentage	41.17	29.425	17.65	11.76	100

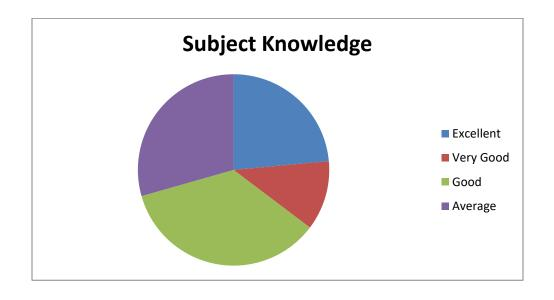


	Excellent	Very Good	Good	Average	Total
Ability to come	9	4	3	1	17
down to					
students' level					
Percentage	52.94	23.5	17.65	5.88	100

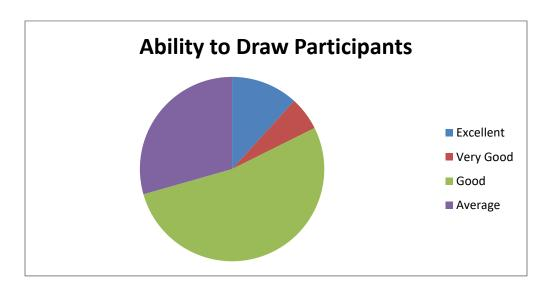


21. Psychology by Mrs. Godeliva Gomes

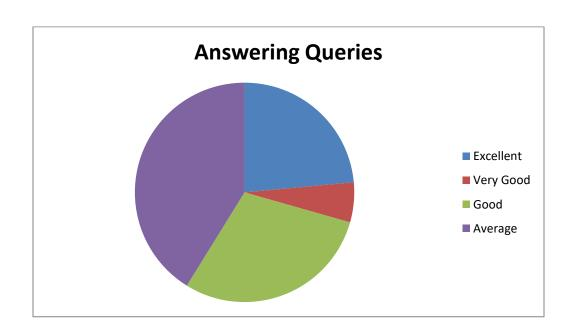
	Excellent	Very Good	Good	Average	Total
Subject	4	2	6	5	17
Knowledge					
Percentage	23.5	11.76	35.35	29.425	100



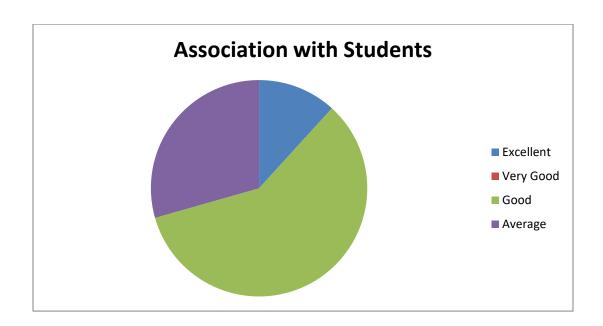
	Excellent	Very Good	Good	Average	Total
Ability to Draw	2	1	9	5	17
Participation					
Percentage	11.76	5.88	52.94	29.425	100



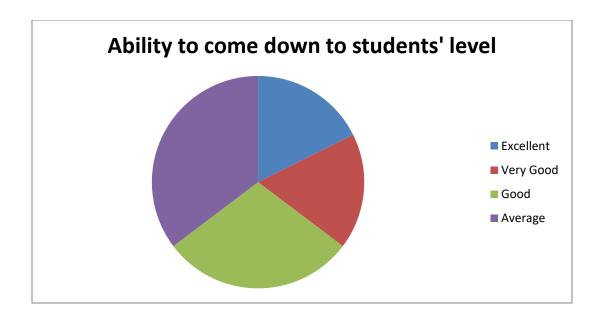
	Excellent	Very Good	Good	Average	Total
Answering	4	1	5	7	17
Queries					
Percentage	23.5	5.88	29.425	41.17	100



	Excellent	Very Good	Good	Average	Total
Association with	2	0	10	5	17
students					
Percentage	11.76	0	58.82	29.425	100



	Excellent	Very Good	Good	Average	Total
Ability to come	3	3	5	6	17
down to					
students' level					
Percentage	17.65	17.65	29.425	35.35	100





Meenallshi Bawa

Dr. Meenakshi Bawa IQAC Coordinator Meenakshi Bawa

Dr. Meenakshi Bawa Officiating Principal