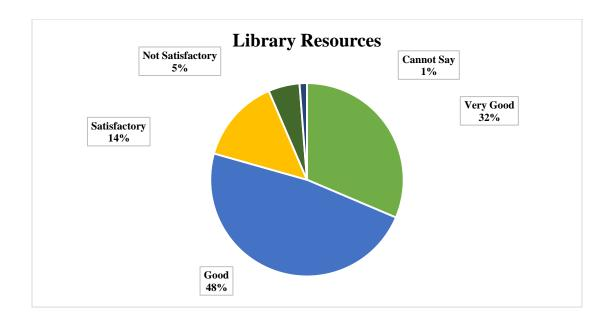
M.E.S. COLLEGE OF ARTS AND COMMERCE, ZUARINAGAR-GOA

ANALYSIS OF INSTITUTIONAL FEEDBACK FROM STUDENTS (B.A./B.Com./B.C.A./M.Com)

ACADEMIC YEAR: 2019-20

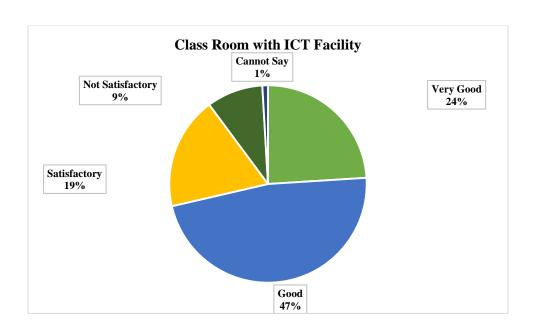
1. Library Resources

Library Resources	Very Good	Good	Satisfactory	Not Satisfactory	Cannot Say	TOTAL
Number of Responses	102	156	46	17	4	325
Percentage	31.38	48.00	14.15	5.23	1.23	100



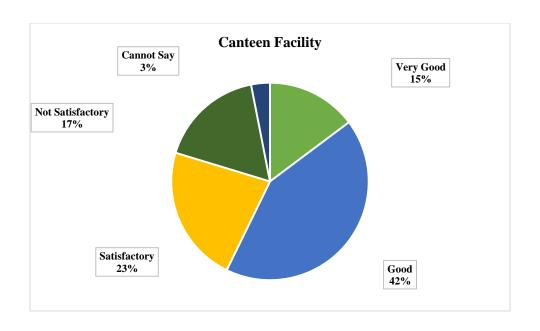
2. Class Room with ICT Facility

Class Room with ICT Facility	Very Good	Good	Satisfactory	Not Satisfactory	Cannot Say	TOTAL
Number of Responses	78	154	60	30	3	325
Percentage	24.00	47.38	18.46	9.23	0.92	100.00



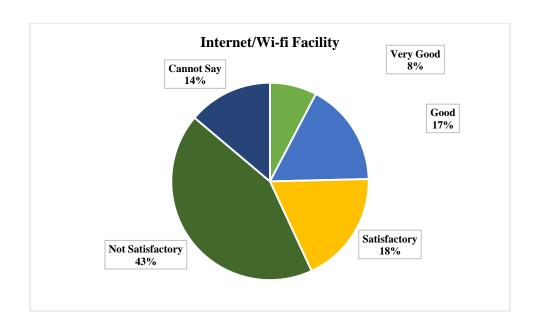
3. Canteen Facility

Canteen Facility	Very	Good	Satisfactory	Not	Cannot	TOTAL
	Good			Satisfactory	Say	
Number of Responses	48	138	73	56	10	325
Percentage	14.77	42.46	22.46	17.23	3.08	100



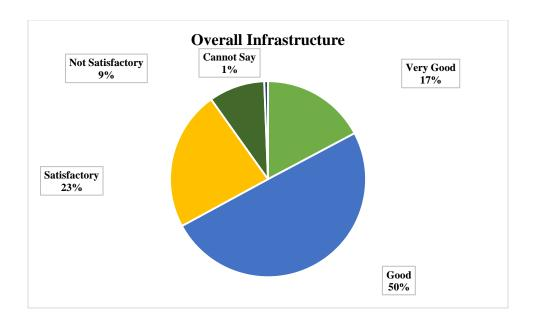
4. Internet/Wi-fi Facility

Internet/Wi-fi Facility	Very Good	Good	Satisfactory	Not Satisfactory	Cannot Say	TOTAL
Number of Responses	25	55	60	140	45	325
Percentage	7.69	16.92	18.46	43.08	13.85	100



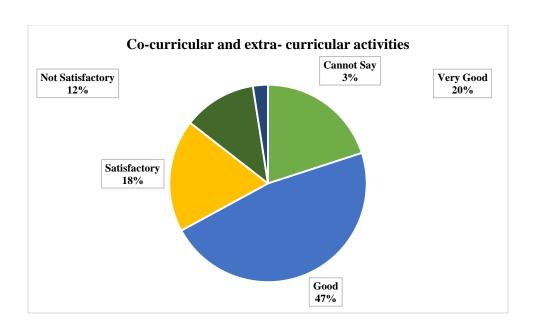
5. Overall Infrastructure

Overall Infrastructure	Very Good	Good	Satisfactory	Not Satisfactory	Cannot Say	TOTAL
Number of Responses	56	162	75	30	2	325
Percentage	17.23	49.85	23.08	9.23	0.62	100



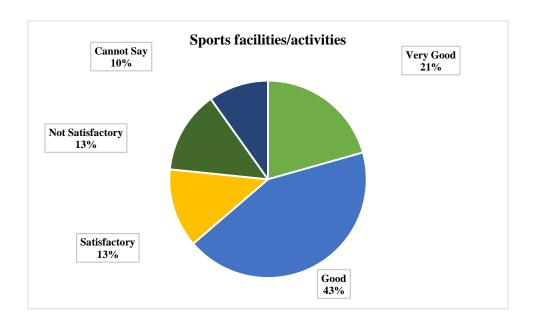
6. Co-curricular and extra- curricular activities

Co-curricular and extra- curricular activities	Very Good	Good	Satisfactory	Not Satisfactory	Cannot Say	TOTAL
Number of Responses	65	153	60	39	8	325
Percentage	20	47.08	18.46	12	2.46	100



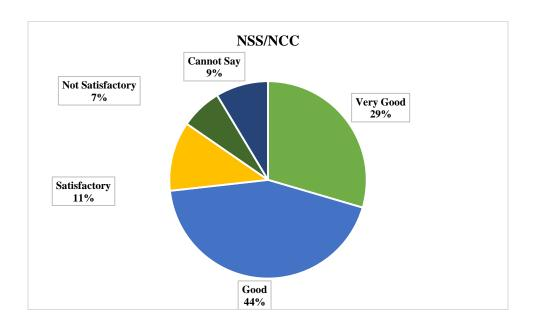
7. Sports facilities/activities

Sports facilities/activities	Very Good	Good	Satisfactory	Not Satisfactory	Cannot Say	TOTAL
Number of Responses	67	140	42	44	32	325
Percentage	20.62	43.08	12.92	13.54	9.85	100



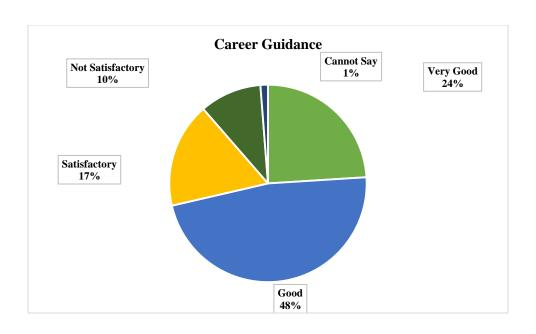
8. NSS/NCC

NSS/NCC	Very Good	Good	Satisfactory	Not Satisfactory	Cannot Say	TOTAL
Number of Responses	96	142	37	22	28	325
Percentage	29.54	43.69	11.38	6.77	8.62	100



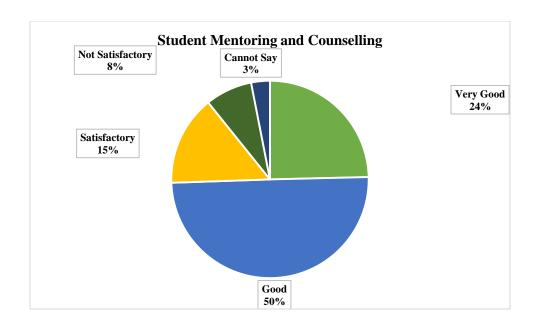
9. Career Guidance

Career Guidance	Very Good	Good	Satisfactory	Not Satisfactory	Cannot Say	TOTAL
Number of Responses	78	154	56	33	4	325
Percentage	24.00	47.38	17.23	10.15	1.23	100



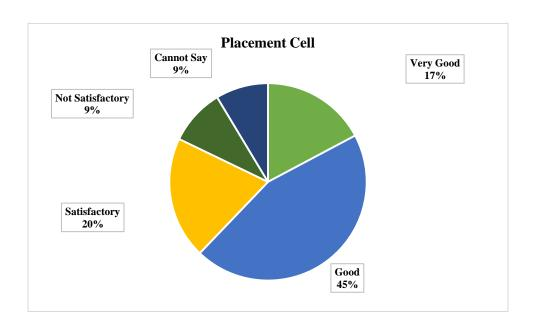
10. Student Mentoring and Counselling

Student Mentoring and Counselling	Very Good	Good	Satisfactory	Not Satisfactory	Cannot Say	TOTAL
Number of Responses	80	162	48	25	10	325
Percentage	24.62	49.85	14.77	7.69	3.08	100



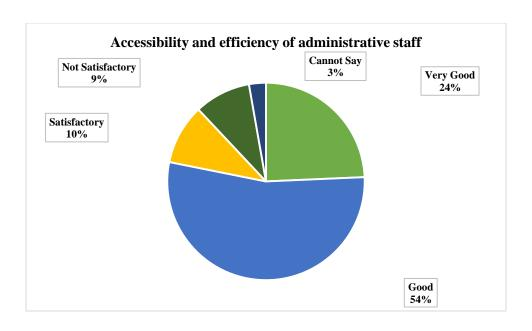
11. Placement Cell

Placement Cell	Very Good	Good	Satisfactory	Not Satisfactory	Cannot Say	TOTAL
Number of Responses	56	146	65	30	28	325
Percentage	17.23	44.92	20.00	9.23	8.62	100



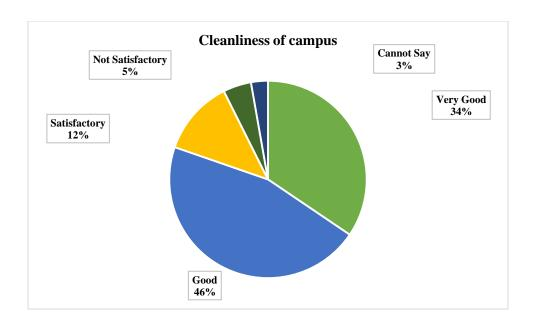
12. Accessibility and efficiency of administrative staff

Accessibility and	Very	Good	Satisfactory	Not	Cannot	TOTAL
efficiency of administrative staff	Good			Satisfactory	Say	
Number of Responses	79	175	32	30	9	325
Percentage	24.31	53.85	9.85	9.23	2.77	100



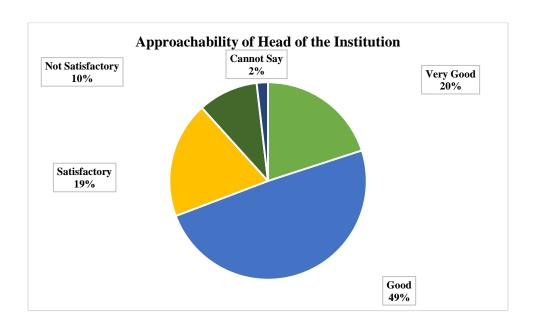
13. Cleanliness of campus

Cleanliness of campus	Very Good	Good	Satisfactory	Not Satisfactory	Cannot Say	TOTAL
Number of Responses	112	149	40	15	9	325
Percentage	34.46	45.85	12.31	4.62	2.77	100



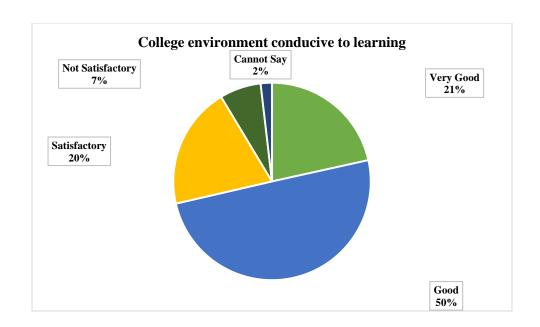
14. Approachability of Head of the Institution

Approachability of Head of the Institution	Very Good	Good	Satisfactory	Not Satisfactory	Cannot Say	TOTAL
Number of Responses	65	160	62	32	6	325
Percentage	20.00	49.23	19.08	9.85	1.85	100



15. College environment conducive to learning

College environment conducive to learning	Very Good	Good	Satisfactory	Not Satisfactory	Cannot Say	TOTAL
Number of Responses	70	162	65	22	6	325
Percentage	21.54	49.85	20.00	6.77	1.85	100





Meenakshi Bawa

Dr. Meenakshi Bawa IQAC Coordinator Meenakshi Bawa

Dr. Meenakshi Bawa Officiating Principal