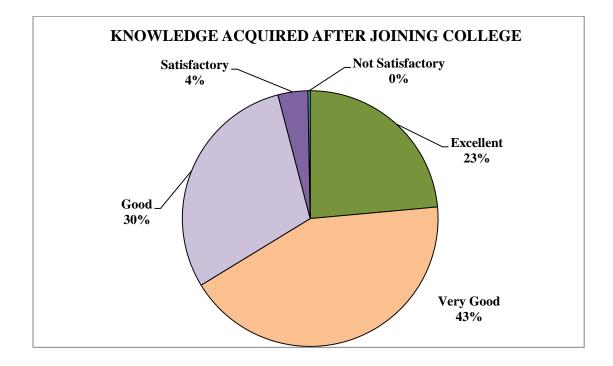
M.E.S. COLLEGE OF ARTS AND COMMERCE, ZUARINAGAR-GOA

ANALYSIS OF INSTITUTIONAL FEEDBACK FROM PARENTS

ACADEMIC YEAR: 2015-16

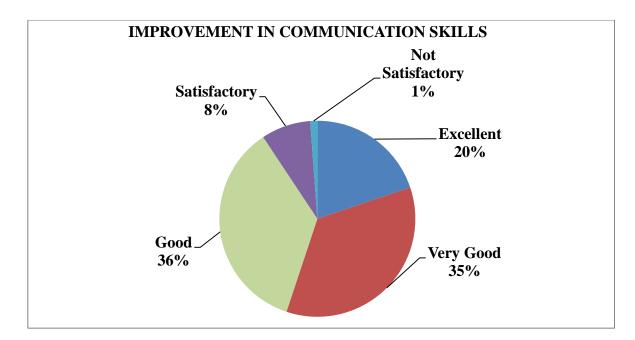
1) Knowledge acquired by your ward after joining college

Knowledge	Excellent	Very	Good	Satisfactory	Not	TOTAL
acquired by your		Good			Satisfactory	
ward after joining						
our college						
No. of responses	81	147	102	13	1	344
Percentage	23.55	42.73	29.65	3.78	0.29	100



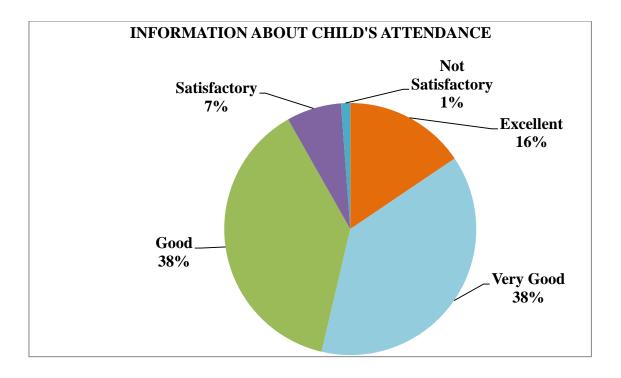
2) Improvement in communication skills of your ward

Improvement in	Excellent	Very	Good	Satisfactory	Not	TOTAL
communication		Good			Satisfactory	
skills of your ward						
No. of responses	68	121	122	28	4	343
Percentage	19.83	35.28	35.57	8.16	1.16	100



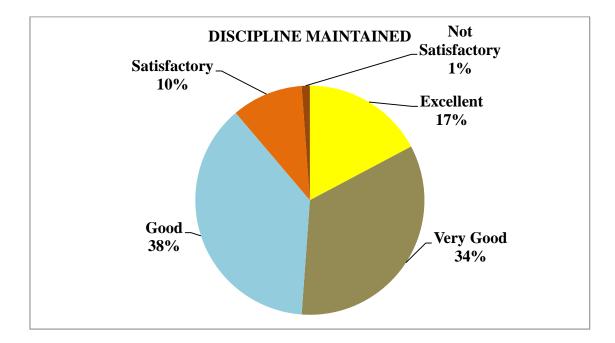
3) Information available regularly about your child's attendance

Information	Excellent	Very	Good	Satisfactory	Not	TOTAL
available regularly		Good			Satisfactory	
about your child's						
attendance						
No. of responses	53	130	130	24	4	341
Percentage	15.54	38.12	38.12	7.05	1.17	100



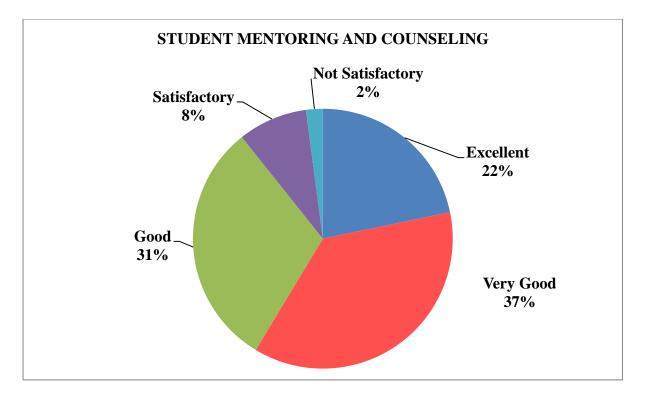
4) Discipline Maintained

Discipline	Excellent	Very	Good	Satisfactory	Not	TOTAL
Maintained		Good			Satisfactory	
No. of	60	118	131	35	4	348
responses						
Percentage	17.24	33.91	37.64	10.06	1.15	100



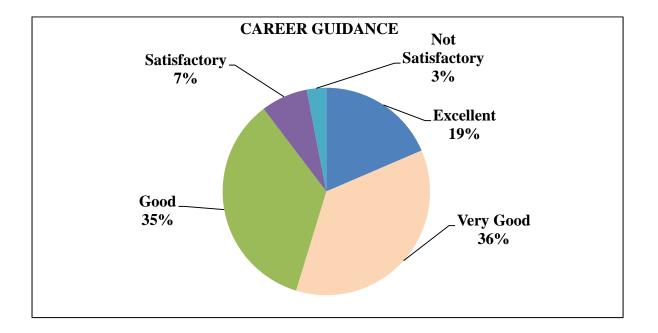
5) Student Mentoring and Counselling

STUDENT	Excellent	Very	Good	Satisfactory	Not	TOTAL
mentoring and		Good			Satisfactory	
counselling						
No. of responses	73	124	103	29	7	336
Percentage	21.73	36.90	30.65	8.64	2.08	100



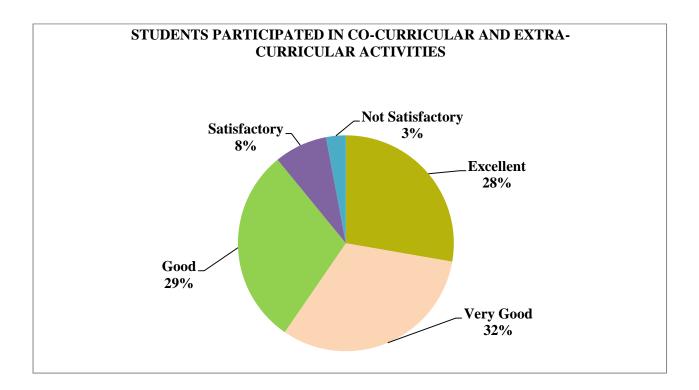
6) Career Guidance

Career Guidance	Excellent	Very Good	Good	Satisfactory	Not Satisfactory	TOTAL
No. of responses	61	119	115	24	10	329
Percentage	18.55	36.17	34.95	7.29	3.04	100



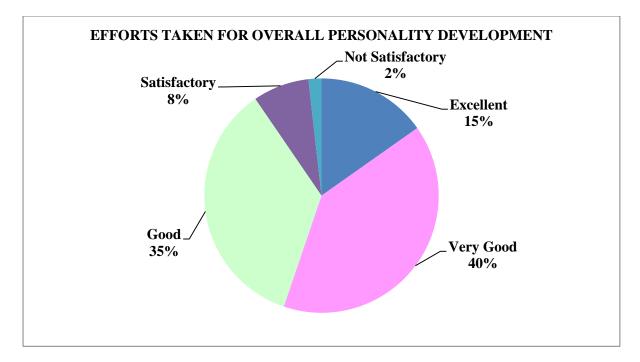
7) Encourage to students to participate in co-curricular and extra-curricular activities

Encouragementtostudentsforparticipatingincorricularandextra-curricularcurricularactivities	Excellent	Very Good	Good	Satisfactory	Not Satisfactory	Total
No. of responses	94	108	100	27	10	339
Percentage	27.73	31.86	29.50	7.96	2.95	100



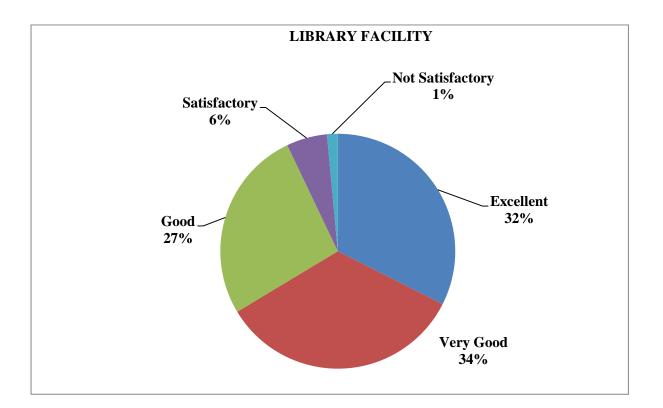
8) Efforts taken for overall personality development

Efforts taken for	Excellent	Very	Good	Satisfactory	Not	TOTAL
overall		Good			Satisfactory	
personality						
development						
No. of responses	51	134	118	26	6	335
Percentage	15.22	40	35.22	7.77	1.79	100



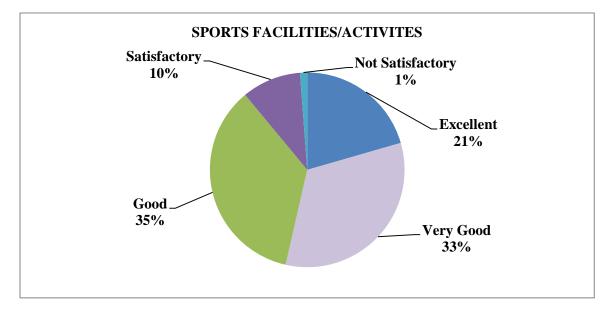
9) Library facility

Library facility	Excellent	Very	Good	Satisfactory	Not	TOTAL
		Good			Satisfactory	
No. of responses	110	115	90	19	5	339
Percentage	32.45	33.92	26.56	5.60	1.47	100



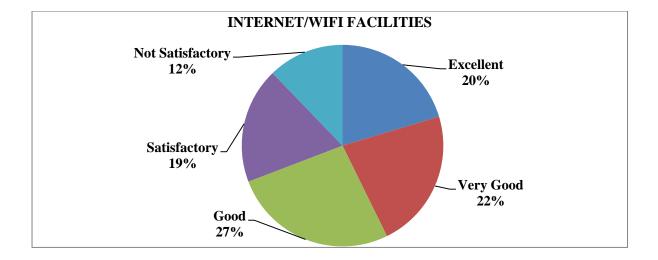
10) Sports facilities/activities

Sports	Excellent	Very	Good	Satisfactory	Not	TOTAL
facilities/activities		Good			Satisfactory	
No. of responses	69	111	119	33	4	336
Percentage	20.54	33.04	35.42	9.82	1.18	100



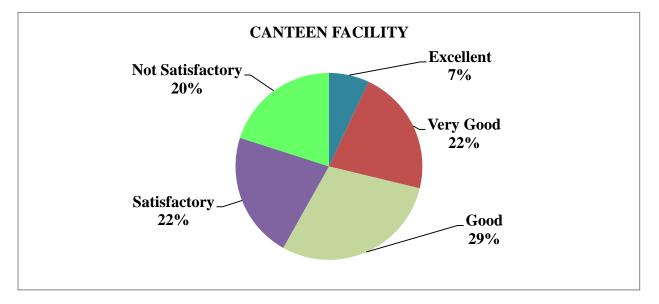
11) Internet/wifi facilities

Internet/wifi	Excellent	Very	Good	Satisfactory	Not	TOTAL
facilities		Good			Satisfactory	
No. of responses	70	77	91	64	42	344
Percentage	20.35	22.38	26.45	18.60	12.22	100



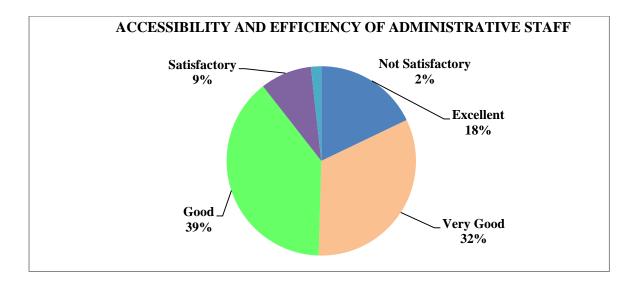
12) Canteen facility

Canteen facility	Excellent	Very	Good	Satisfactory	Not	TOTAL
		Good			Satisfactory	
No. of responses	24	75	101	75	69	344
Percentage	6.98	21.80	29.36	21.80	20.06	100



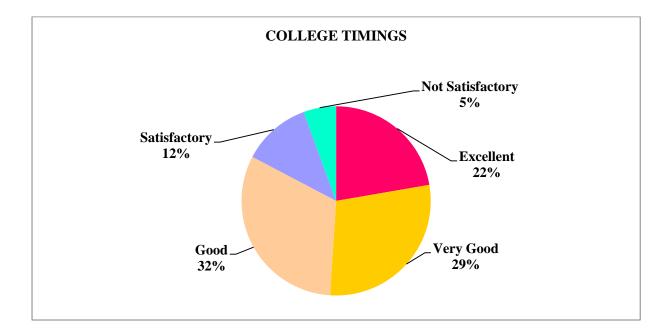
13) Accessibility and efficiency of administrative staff

Accessibility and efficiency of administrative staff	Excellent	Very Good	Good	Satisfactory	Not Satisfactory	TOTAL
No. of responses	61	111	133	30	6	341
Percentage	17.89	32.55	39.00	8.80	1.76	100



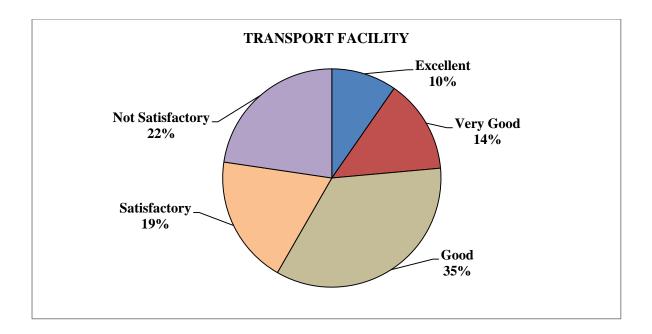
14) College timings

College timings	Excellent	Very Good	Good	Satisfactory	Not Satisfactory	TOTAL
No. of	76	98	108	40	19	341
responses						
Percentage	22.29	28.74	31.67	11.73	5.57	100



15) Transport facility

Transport facility	Excellent	Very Good	Good	Satisfactory	Not Satisfactory	TOTAL
No. of responses	32	46	115	63	75	331
Percentage	9.67	13.90	34.74	19.03	22.66	100





Meenakshi Bawa

Dr. Meenakshi Bawa IQAC Coordinator

R.

Dr. R.B. Patil Principal